

Fossils as Drugs: pharmaceutical palaeontology

Christopher J. Duffin



Travaux scientifiques du Musée national d'histoire naturelle Luxembourg



Ferrantia est une revue publiée à intervalles non réguliers par le Musée national d'histoire naturelle à Luxembourg. Elle fait suite, avec la même tomaison aux Travaux scientifiques du Musée NATIONAL d'HISTOIRE NATURELLE DE LUXEMBOURG.

Comité de rédaction:

Eric Buttini Guy Colling Edmée Engel Thierry Helminger Marc Meyer

Mise en page: Romain Bei

Design: Thierry Helminger

Prix du volume: 10 €

Rédaction: Musée national d'histoire naturelle Rédaction Ferrantia 25, rue Münster L-2160 Luxembourg

tel +352 46 22 33 - 1 fax +352 46 38 48

Internet: http://www.naturmusee.lu email: ferrantia@mnhn.lu Echange: Exchange MNHN-SNL c/o Musée national d'histoire naturelle 25, rue Münster L-2160 Luxembourg

tel +352 46 22 33 - 1 fax +352 46 38 48

Internet: http://www.mnhnl.lu/biblio/exchange email: exchange@mnhnl.lu

Page de couverture:

- 1. Two "Occhi di Serpe" mounted on a block fashioned into the form of a snake's head (John Woodward collection, Sedgwick Museum, Cambridge).
- 2. The lynx voiding a lyncurium from mediaeval bestiaries. Bodleian Library MS Bodley 764 folio 11 recto. Reproduced by kind permission of the Bodleian Library, University of Oxford.
- "Pillole di Succino di Craton". Example of amber medicine reconstructed from recipes and instructions in the "Codice Farmaceutico per lo Stato della Serenissima Repubblica di Venezia" (1790) by Professor Eugenio Ragazzi.

Citation:

Duffin Christopher J. 2008. - Fossils as Drugs: pharmaceutical palaeontology. Ferrantia 54, Musée national d'histoire naturelle, Luxembourg, 83 p.

Date de publication: 20 février 2008 (réception du manuscrit: 8 janvier 2007)

Impression: Imprimerie Centrale, Luxembourg

imprimé sur papier FSC

© Musée national d'histoire naturelle Luxembourg, 2008

ISSN 1682-5519

Ferrantia

54

Fossils as Drugs: pharmaceutical palaeontology

Christopher J. Duffin

Luxembourg, 2008

Travaux scientifiques du Musée national d'histoire naturelle Luxembourg

Contents

C. J. Duffin - Fossils as Drugs: pharmaceutical palaeontology

	Abstra	ict			
	Résumé				
	Zusan	nmenfassung	8		
	Riassu	into	8		
1.	Introduction				
	1.1	National Museum of Natural History Luxembourg Collections	9		
	1.2	Fossils as therapeutic agents: a note on sources	9		
	1.3	Pierre Pomet	10		
2.	. Lapis Lincis				
	2.1	The Greeks	11		
	2.2	Pliny	12		
	2.3	The Lynx and the Bestiary	13		
	2.4	Mediaeval lapidaries	15		
	2.5	Renaissance literature	20		
	2.6	Belemnites	21		
3.	Lapis	judaicus	29		
	3.1.	Identity of Lapis Judaicus	29		
	3.2	Medical folklore	30		
	3.2	Maltese Folklore and identification as fossil echinoids	33		
4.	. Toad Stones				
	4.1	Origins of the Toad Stone	34		
	4.2	Identity of the Toad Stone	36		
	4.3	Procurement of the Toad Stone	39		
	4.4	Medicinal uses of the Toad Stone	42		
5.	. Amber				
	5.1	Origins	44		
	5.2	Medicinal use	44		
	5.3	Amber preparations	53		
	5.4	Veterinary applications	66		
	. Conclusions				
		owledgements 68			
-		eferences 69			
9.	APPENDIX 1: Medicinal recipes using amber given by Oswald Croll (1670)83				

Fossils as Drugs: pharmaceutical palaeontology

Christopher J. Duffin

146, Church Hill Road Sutton Surrey SM3 8NF England

Keywords: history, medicine, belemnite, Balanocidaris, Lepidotes, amber

Abstract

An extensive examination of classical, Anglo-Saxon, Mediaeval and Renaissance records shows that palaeontological material was used, sometimes alone and sometimes combined with a wide array of other geological and botanical ingredients, to try to treat a surprising diversity of ailments from at least the 1st century well into the 18th century. Lyncurium or Lapis Lincis, for example, was reputed to be formed from lynx urine. Variously identified as amber, tourmaline and hyacinth (zircon), extant specimens from 18th century pharmaceutical cabinets indicate that belemnite guards were prescribed as Lyncurium. Records show that it was used to treat a wide range of conditions, including scrofula, malaria, digestive, ocular and renal disorders. Lapides Judaici or Jew's Stones are fossil cidaroid echinoid spines, often belonging to Balanocidaris, and were sucked or taken as a

powder in cases of bladder stones and a number of related renal conditions. Bufonites or Toad Stones, believed to have been extracted from the heads of old toads, are actually fossil durophagous fish teeth, mostly belonging to the Jurassic semionotiform, Lepidotes. Employed in the treatment of a wide range of diseases, they were also set in rings and used as antivenin prophylactics. Amber has a long pedigree as a medicinal ingredient and was prescribed for ailments ranging from vertigo and cramp to gonorrhoea, mental illness and the plague. It was crushed and taken in tablets, distilled to yield Oil of Amber, and processed with Spirit of Wine to obtain Tincture of Amber. Fumes sublimated on the sides of the retorts gave rise to Salts of Amber. Inhaling the fumes released from burning amber was believed to be effective against respiratory problems and to ease childbirth.

Mots clés: histoire, médecine, bélemnites, Balanocidaris, Lepidotes, ambre

Résumé

Un examen approfondi des sources classiques, anglosaxonnes, médiévales et de la Renaissance, montre que le matériel paléontologique était utilisé au moins depuis le 1er siècle de notre ère jusque tard dans le 18ème siècle, parfois isolément, parfois combiné à un tas d'autres ingrédients géologiques et botaniques, pour traiter un éventail surprenant de maladies. On pensait que le Lyncurium ou Lapis Lincis était formé par l'urine de lynx. Avec différentes identifications, comme ambre, tourmaline ou hyacinthe (zircon), des spécimens provenant d'officines pharmaceutiques du 18ème siècle indiquent que les rostres de bélemnites étaient prescrits comme Lyncurium. Les archives montrent qu'on l'utilisait pour traiter de multiples pathologies, dont la tuberculose, la malaria, des maladies digestives, oculaires et rénales. Les Lapides Judaici ou Pierres des Juifs sont des radioles d'oursins fossiles cidaridés, souvent du genre Balanocidaris; ils étaient sucés ou ingurgités en poudre contre les lithiases urinaires et d'autres pathologies urologiques. Les Bufonites ou Pierres de Crapauds, considérées comme provenant de têtes de crapauds âgés, sont en fait des dents de poisons fossiles durophages, principalement du genre de sémionotiforme jurassique Lepidotes. Employées dans le traitement d'une large variété de maladies, elles étaient aussi montées en bagues et utilisées en prophylaxie dans les envenimations. L'ambre a une longue histoire comme ingrédient médicinal, il était prescrit dans des pathologies allant des vertiges et crampes jusqu'à la gonorrhée, les maladies mentales et la peste. Il était broyé et ingurgité en comprimés; distillation produisait l'Huile d'Ambre et mélangeant avec Esprit du Vin produisait la Teinture d'Ambre; les fumées sublimées sur les parois des cornues engendraient les Sels d'Ambre. L'inhalation des fumées libérées en brûlant de l'ambre était censée efficace contre les problèmes respiratoires et pour faciliter l'accouchement.

Schlüsselwörter: Medizingeschichte, Belemnit, Balanocidaris, Lepidotes, Bernstein

Zusammenfassung

Eine intensive Untersuchung klassischer angelsächsischer Berichte des Mittelalters und der Renaissance zeigt, dass paläontologische Gegenstände, teils allein, teils kombiniert mit einer großen Zahl anderer geologischer und botanischer Ingredienzien, seit mindestens dem ersten bis weit in das achtzehnte Jahrhundert hinein benutzt wurden, um eine überraschende Vielzahl von Beschwerden zu lindern. Von Lyncurium oder Lapis Lincis glaubte man, dass es aus dem Urin des Luchses entstanden sei. Verschiedentlich als Bernstein, Turmalin oder Hyazinth (Zirkon) identifiziert, zeigen noch vorhandene Exemplare aus pharmazeutischen Sammlungen, dass Belemniten-Rostren als Lyncurium verschrieben wurden. Berichten zufolge wurde es benutzt, um ein weites Spektrum an Krankheiten zu behandeln wie Skrofulose, Malaria, Verdauungs-, Seh- und Nierenstörungen. Lapides Judaici oder Judensteine [plural] sind fossile Seeigelstacheln, häufig von Balanocidaris, die im Fall von Blasensteinen und einer Reihe weiterer Beschwerden des Nierensystems gelutscht oder als Pulver genommen wurden.

Bufonites oder Krötensteine, von denen geglaubt wurde, dass sie aus den Köpfen alter Kröten stammen, sind in Wirklichkeit fossile Zähne durophager Fische, meist der jurassischen semionotiformen Gattung Lepidotes. Angewendet bei der Behandlung einer Vielzahl von Beschwerden, wurden Bufonites auch in Ringe gefasst und als prophylaktisches Gegengift getragen. Bernstein hat eine lange Geschichte als medizinische Ingredienz. Er wurde verschrieben bei unterschiedlichsten Beschwerden und Krankheiten, bei Schwindel, Krampf, Gonorrhö, Geisteskrankheit und gegen die Pest. Er wurde zerstoßen und als Tablette genommen. er wurde einmal destilliert, um Bernsteinöl zu erhalten, ein zweites Mal, um Bernsteintinktur zu gewinnen. An den Seiten von Retorten sublimierter Rauch ergab Bernsteinsalz. Die Inhalation von Rauch brennenden Bernsteins sollte hilfreich sein bei Atemproblemen und die Geburt erleichtern.

Parola chiave: storia, medicina, belemniti, Balanocidaris, Lepidotes, ambra

Riassunto

Un'ampia indagine condotta su documenti classici, anglosassoni, .i e rinascimentali ha rivelato che materiale paleontologico era usato, da solo o talvolta combinato con numerosi altri ingredienti di origine minerale o vegetale, per cercare di curare una sorprendente varietà di malattie, almeno dal I secolo e fino a tutto il XVIII secolo. Si riteneva ad esempio che il lincurio o pietra della lince (lapis Lincis) derivasse dall'urina di lince. Tale rimedio veniva identificato variamente come ambra, tormalina e giacinto (zircone), e campioni ancora esistenti, contenuti in armadietti dei medicinali del XVIII secolo, suggeriscono che anche rostri di belemniti erano prescritti come lincurio. La documentazione rivela che il lincurio era usato per curare un'ampia varietà di condizioni, incluse scrofola, malaria, malattie digestive, oculari e renali. Il Lapis Judaicus o pietra giudaica consisteva in spine di echinoidi cidaroidi fossili, spesso appartenenti al genere Balanocidaris, e queste erano succhiate o somministrate sotto forma polverizzata in caso di calcoli alle vie urinarie e in varie affezioni renali. Le bufoniti o pietre del rospo, che si pensava fossero estratte dalla testa dei rospi, sono in realtà denti di pesci durofagi fossili, soprattutto appartenenti al semionotiforme Lepidotes del Giurassico. Utilizzate nella cura di numerose malattie, esse erano anche montate su anelli e usate nella prevenzione di avvelenamenti. L'ambra ha una lunga storia come ingrediente medicinale e fu prescritta per varie malattie, dalla vertigine, ai crampi, alla gonorrea, a patologie mentali e contro la peste. Essa veniva triturata e somministrata in compresse, oppure veniva distillata per ottenere l'olio di ambra, o ancora posta in alcool per ottenere la tintura di ambra. I fumi sublimati sulle pareti delle storte permettevano di ricavare i sali di ambra. Si pensava che l'inalazione dei fumi rilasciati per combustione dell'ambra fosse efficace contro problemi respiratori e per facilitare il parto.

1. Introduction

1.1 National Museum of Natural History Luxembourg Collections

There have been a number of recent studies and revisions and much active cataloguing of the fossil collections housed in the National Museum of Natural History Luxembourg (MnhnL; see, for example, Delsate, 1999; Delsate, Duffin & Weis, 1999, 2001, 2002; Weis 1999, 2006; Weis & Delsate, 2005; Thuy 2003; Thuy et al. 2005). This work has also provided an opportunity to consider some specimens in a wider ethnological and historical context. The present paper surveys the medicinal applications of a number of fossils which were well known in classical, mediaeval and renaissance times, and which are also well represented in the National Museum of Natural History Luxembourg collections. The current study focuses on amber, echinoid spines, the palatal teeth of the semionotiform fish Lepidotes, and belemnites. The museum contains a large number of amber specimens (e.g. Fig. 30), many containing insect inclusions, particularly from the Eocene of the Baltic area, and numerous echinoid radioles (the Jurassic echinoderms of the Lorraine are currently being studied by Ben Thuy, see Thuy 2003; Thuy et al. 2005). The Toarcian (Lower Jurassic) deposits of Luxembourg have yielded many specimens of Lepidotes elvensis, most of which are fully articulated with nicely preserved dentitions. Furthermore, the Belgian and Luxembourg Lorraine has yielded significant discoveries of early Jurassic (Hettangian) representatives of the Belemnitida (Delsate, Duffin & Weis, 2002; Weis & Delsate, 2005), and the Museum also boasts many belemnites from Sinemurian to Bajocian sediments (Keut & Jagt, 1998).

In addition to the library of the Wellcome Museum for the History and Understanding of Medicine (London), the Luxembourg Archives de l'Institut Grand-Ducal des Sciences Naturelles, Mathématiques et Physiques, the Bulletin de la Société des Naturalistes Luxembourgeois, and the Bulletin de la Société des Sciences Médicales were searched for any mention of the use of fossils by Luxembourg authors and medical practitioners. This search and the paper by Harpes (1954) failed to reveal any contemporary record of the medicinal use of fossils in the Luxembourg Pharmacopoeia. On the contrary, it would appear that zootherapy has dominated Luxembourg materia medica; data is only available for the use of Recent animal parts in the preparation of medicines and simples (Thèves, 2000). As a consequence, the present paper records only the foreign uses of fossil material which is nevertheless exemplified by a wide range of specimens housed in the Luxembourg Museum collections.

1.2 Fossils as therapeutic agents: a note on sources

The fact that palaeontological materials have been used medicinally from classical to modern times is well established and often alluded to in general texts and more specialised works dealing with the historical, cultural or folklore aspects of fossils (e.g. Abel 1939; Annoscia 1981; Thenius & Vávra 1996; Bassett 1982; Oakley 1978,1985; Kunz 1915; Lüschen 1979; Rätsch & Guhr 1989; Gregorová 2006). There have been few studies dedicated solely to the medicinal uses of geological materials; Duffin (2005) has considered mineral and fossil material from the western lapidary tradition, whilst an overall view of the uses of fossils has been given by Kennedy (1976), largely distilled from Oakley (1965).

A surprisingly rich fund of information on the medicinal uses of fossils can be gleaned from a diversity of manuscript and early printed sources. Occasional very early and often multiple copies of the works of classical authors such as Theophrastus and Pliny, as well as herbals, mediaeval bestiaries and lapidaries, including those written by Hildegard von Bingen, Albertus Magnus and Marbode of Rennes, are scattered through european libraries. With the advent of printing in the late 15th century, many of these works were made available to a wider readership. With the increasing accessibility of knowledge through rapidly, and relatively cheaply produced books, there was an expanding market for the dissemination of information. Language was no barrier, as a publishing industry sprang up dedicated to the translation of texts in Latin and a variety of European languages into English, French and German. Mediaeval and Renaissance authors usually had an eclectic and encyclopaedic approach to the gathering and systematic processing of information.

Often relying heavily on earlier published authorities, together with a smattering of colloquial and local lore, the Materia Medica became an indispensable component of the physician's armoury in the fight against sickness and disease. Largely dedicated to the healing properties of plant materials, they nevertheless contain a wealth of information on the uses of fossils, minerals and earths in a lineage that extends from Dioscorides in the second century A.D.

The philosophy of natural science and medical practice was based firmly on Aristotelian principles which saw four properties or elements (heat, cold, dryness and dampness) as the essence of material things. Useful summaries of these principles are given by Adams (1938) in relation to geology, and Rawcliffe (1999) in relation to medicine. In the human body, four humours were believed to correspond to the Aristotelian elements, and good health could only be achieved by maintaining them in a careful balance. The humoural types were identified as choleric, phlegmatic, melancholic and sanguine. If the humours became unbalanced because of a failure of different parts of the anatomy to carry out their functions, then a diseased state ensued. Restoration of health could be achieved by taking natural remedies with appropriate properties, as identified in early herbals.

Out of a repository of interpretation of the medicinal value of individual plant, animal and geological materials grew the combinations of ingredients that made up the recipes for an enormous variety of drugs. These 'simples' (a name given both to individual herbs and the mixtures made from them) were gathered together in compendia from the times of Galen (2nd and 3rd centuries AD), through the leechbooks of the Anglo-Saxon period, mediaeval herbals and lapidaries to the more familiar pharmacopoeia of recent times. Renaissance and later works often contain precise details of the means of production and relative proportions of the ingredients in these drugs, together with suggestions as to dosage and application. They usually adopt one of two general approaches to the subject - drug classification by disease or affliction, or arrangement by individual constituents. The latter began to be progressively replaced by the former as the volume of available information began to expand from the 15th into the 16th centuries.

Three pharmacopoeia dominated 17th century medicine. One was written by an Englishman, Nicholas Culpeper (1616-1654). The other two were penned by French druggists, namely Moses Charras (also spelt Moyse Charas; 1619-1698), who was Louis XIV's "Chief Operator" at the Jardin des Plantes (Charras 1678), and Pierre Pomet (1658-1699).

1.3 Pierre Pomet

Pierre Pomet (Figure 1) was born in Paris on 2nd April, 1658. In his early life he travelled extensively – to Italy, Holland, Germany and England. His Grand Tour allowed him to collect recipes for medicaments and simples. On his return to Paris, he opened a druggist's shop and quickly made both an excellent living for himself and his family, and an increasingly impressive reputation amongst the French medical community. He first



Fig. 1: Portrait of Pierre Pomet (1658-1699), apothecary to Louis XIV. Reproduced with the kind permission of the Wellcome Library for the History and Understanding of Medicine.

wrote his "Histoire Générale des Drogues" in 1694. It appeared in a folio edition, later to be republished in a new edition as two quarto volumes in 1735. The original version was translated firstly into German and published at Leipzig in 1717, and then into English, expanded with additional information from other authors, for publication in London in 1725. A mark of Pomet's authoritative position and success was the royal invitation to demonstrate his drugs at the Jardin des Plantes. Then, Pierre Pomet died guite suddenly on the 18th November, 1699, the very day that Louis XIV announced the award of a royal pension for the apothecary, leaving his son, Joseph Pomet to oversee publication of the second edition of his work.

Pomet's "Histoire Générale des Drogues" is justly famous for a number of reasons, not the least of which are his well researched, down to earth and extensive accounts of the unicorn and the medicinal uses of Mumia - mummies. His magnum opus is divided into three parts. Livre 3 is concerned with "Fossils, Minerals and Bitumens", and includes details of the medicinal uses of Hyacinth, Topaz, Emerald, Sapphire, Ruby, Lapis Lazuli, Armenian Stone, Smalt or Powder Blue, Jasper, Jade, Nephritick stone, Venetian Talc, Briancon Chalk, Spalt or Spaad, Bolognian Stone, Pumice stone, Aetites (the Eagle Stone), Lapis Amiantus (Asbestos?), Cobalt and Osteocolla or the Bone-Binder. Scattered amongst these minerals, rocks and earths are, in addition, four samples of fossil material - amber, Lapis Judaicus (Jew's Stone), Lapis Lincis (Lynx Stone) and the Toad Stone.

Whilst other fossils do figure in earlier pharmacopoeia, it is true to say that these four appear the most consistently with an almost unbroken pedigree from classical times through to the 18th century. The anonymous English translator (Pomet 1737:182; although it may have been Sir John Hill) of Pomet's work states that Toad Stones were not in use at the time, and that "The Vertues ascribed to them seem altogether imaginary". Lapis Lyncis "is said to be a powerful lithontriptick, but is never used at present", and the Lapis Judaicus "are little used at present" (Pomet 1737:179). In spite of these statements, Pomet (1695) listed all four, plus numerous other fossils, minerals and rocks in his catalogue of drugs and simples from his own personal cabinet. The late 17th and early 18th centuries therefore represent a time when the use

of fossil materials in medicine was declining. This paper will give an initial brief and fairly cursory overview of these four fossils – their identity, origins and uses as an introduction to one of the forgotten means of employment of palaeontological material in the early history of geology.

2. Lapis Lincis

2.1 The Greeks

The earliest reference which we have to the Lynx Stone, also referred to as Lyngurium, is that ascribed to Theophrastus (372-287 BC), native of the Greek island of Lesbos and fellow student with Aristotle under Plato. He probably wrote "De Lapidibus" ("On Stones") around 315 BC whilst he was leader of the Lyceum following Aristotle's expulsion from Athens (Walton 2001). "De Lapidibus" was not translated from Greek into Latin until the late fifteenth century (Walton 2001:359) and was first rendered into English by Sir John Hill (c.1716 -1775) in 1756, with later translations by Caley & Richards (1956) and Eicholtz (1965). The text entry for Lyngurium reads as follows:

The lyngurium, which is carved into signets and is hard as any stone, has an unusual power. For it attracts other objects just as amber does, and some people claims that it acts not only on straws and leaves, but also on thin pieces of copper and iron, as Diocles maintained. The lyngurium is cold and very clear. A wild lynx produces better stones than a tame animal, and a male better ones than a female, there being a difference in the diet, in the exercise taken or not taken, and, in general, in the natural constitution of the body, inasmuch as the body is drier in the case of the former and more moist in the case of the latter. The stone is discovered only when experienced searchers dig it up, for when the lynx has passed its urine, it conceals it and scrapes soil over it.

It has been suggested that the description might refer to amber (note the origin as lynx urine, which is yellow in colour, and the property of static electricity) in spite of the reference to it being *like* amber and therefore distinct from it. Eicholtz (1967:108) argues in favour of yellow and brown varieties of tourmaline as candidates for the stone (see also Watson 1760:396), while Kunz (1913: 295) suggests that jacinth (usually identified as a red, transparent zircon, also known as hyacinth; Duffin 2006b:12) and sapphire might have been included.

Theophrastus' reference to the opinions of Diocles makes it clear that there was already a tradition to draw upon at the time of writing "De Lapidibus". Irrespective of the original identity of the Lyngurium, comments on the stone quickly became established in classical literature. Solinus (circa 240 A.D.; Riddle 1977:111) for example, largely reiterated Theophrastus.

The earliest use of Lyngurium in medicine is reported by Damigeron (Tahil 1989), who was, according to Tertullian (c.150 - c.223)(Tahil 1989: vi), a magician in the second century B.C. The centurion, Lucinius Frontinus, having delivered numerous gifts to Evax, the King of Arabia, from Tiberius (Emperor of Rome from 14 to 37 A.D.) was given in return a document in which was recorded "everything there is in the world about all kinds of remedial stone" (Tahil 1989:4). Within this store of knowledge, "De Virtutibus Lapidum" ("The Virtues of Stones"), the efficacy of Lyngurium is made clear:

The stone Lyngurus or Lynguro is the best stone for safety at home, and keeps pregnant women and children from being afraid. Worn, or ground up in wine and drunk it also keeps the King's Evil away.

The manner of preparation in this case recalls other medicines made from amber. The King's Evil, mentioned in the passage, refers to the condition known historically as scrofula. This disease-state was only vaguely defined; the primary symptoms seem to have been enlargement and attendant putridity of the lymph nodes, particularly in the neck, often associated with open facial sores. It has been suggested that much of what was ascribed to scrofula (several types were recognized by the Middle Ages) was bovine tuberculosis (Kiple 1997:44), contracted through the drinking of infected milk. The name "King's Evil" was coined in response to the conviction that the condition could be cured by the touch of a King, a practice which seems to have begun with the return of Louis IX of France from the Crusades in 1254 (Kiple 1997:45).

In an interesting etymological dichotomy, Damigeron also refers in his treatise to the stone, Lincis:

Cut it into two parts in milk and honey, then take it and set it in a ring and if you wear it wherever you go and whatever you do, you will be joyful and glad.

2.2 Pliny

Gaius Plinius Secundus, the Elder Pliny (23-79 AD), victim of the classical eruption of Vesuvius, was an indefatigable scholar and encyclopaedist. He compiled, in a fairly eclectic manner, enormous quantities of folklore and wisdom, often from the writings of precursors and contemporaries, into his 37 volume "Historia Naturalis", the 36th Book of which was dedicated to Stones. Pliny was not impressed by what he had read about Lyncurium, recounting:

It is the obstinacy of our authorities that compels me to speak next of lyncurium, since, even when they refrain from asserting that this lyncurium is amber, they still claim that it is a gemstone, stating that it is formed indeed from the urine of the lynx, but also from a peculiar form of earth. They say that the creature, bearing a grudge towards mankind, immediately conceals its urine, which forms a stone in the same place. The stone is said to have the same fiery colour as amber, to be capable of being engraved and to attract not merely leaves or straws, but also shavings of copper and iron, a belief which even Theophrastus accepts on the authority of a certain Diocles. I for my part am of the opinion that the whole story is false and that no gemstone bearing this name has been seen in our time. Also false are the statements made simultaneously about its medical properties, to the effect that when it is taken in liquid it breaks up stone in the bladder, and that it relieves jaundice if it is swallowed in wine or even looked at.

Ovid (43 BC - 17 AD), however, was content to reiterate the legend of the origins of the Lapis Lincis in his "Metamorphoses" (Book XV lines 413-415; Melville 1987:364), writing:

Vine-wreathed Bacchus Received from conquered India a gift Of lynxes, beasts whose urine, so men say, Changes to stones, congealing in the air.

Dioscorides (circa 40 – c. 90 AD) is as doubtful as Pliny as to the supposed origins of Lyngurion (Book II, 100) in making the following entry (Gunther 1968:124) in his section on urine:

But that [urine] of the Lynx, which is called Lyncurium, is thought as soone as it is pist out, to grow into a stone, wherefore it hath but a foolish report. For it is this that is called by somme Succinum pterygophoron [because it draws feathers to it], which being dranck with water is good for the stomach & for a belly that is troubled with a flux.

2.3 The Lynx and the Bestiary

Although now largely restricted to fairly small populations in Greece, Eastern Europe, the Iberian Peninsula, Scandinavia and Russia, the Lynx (*Felis lynx*) was once a virtually pan-european nocturnal carnivore. Up to 1.3m in length with a black-tipped short tail, it has characteristic dark spots over the otherwise greyish to reddish-brown, relatively long-haired coat, and black tufts of hair projecting from the ear tips. The essence of the animal is captured in some of the earlier woodcuts and copper engravings by Gesner (1699; Fig. 2a), Worm (1655), Topsell (1658) and Jonstonus





a)




Fig. 2: Early representations of the European Lynx (*Felis lynx*). a) according to Gesner (1699:354); b) from Merian (1718).



Fig. 3: The lynx voiding a lyncurium from mediaeval bestiaries. a) Bodleian Library MS Douce 88ii folio 8 recto; b) Bodleian Library MS Bodley 764 folio 11 recto. Reproduced by kind permission of the Bodleian Library, University of Oxford.

& Ruysch (1718; Figure 2b). In mediaeval times, English writers were unfamiliar with the animal, which was unknown in Britain, although by 1252 a specimen was part of the royal collection at the Tower of London (George & Yapp 1991:49; Hahn 2003)(although note that William of Malmesbury (circa 1090-1143) records the presence of lynxes in the royal collection of Henry I at Woodstock around 1110; Hahn 2003).

The Lynx is not universally portrayed in mediaeval bestiaries, but much is made of the idea that its

urine turns to stone. One bestiary manuscript (Bodleian Library MS Douce 88ii f.8r) illustrates a lynx urinating, while its stream lithifies beneath it (George & Yapp 1991:49, fig. 25)(Fig. 3a). A similar portrayal is found in a second manuscript bestiary (Bodleian Library MS Douce 88i) where a high standing, hoofed lynx emits a jet of urine which turns to stone beneath its belly, while in a third (Bodleian Library manuscript Bodley 764 f.11r) the animal guards a stone between its hind legs (Barber 1992; Fig. 3b). A lynx depicted in a fourth bestiary manuscript (Sloane 3544 in the British Library) quickly covers its stone while being chased by a man. One bestiary (White 1956:22) states that:

They say that his urine hardens into a precious stone called Ligurius, and it is established that the Lynxes themselves realize this, by the following fact. When they have pissed the liquid they cover it up in the sand as much as they can. They do this from a certain constitutional meanness, for fear that the piss should be useful as an ornament to the human race.

An abridged English version of Johannes de Cuba's (1473) "Hortus Sanitatis" ("Garden of Health") was published in Antwerp around 1521 under the title "The Noble Lyfe & Natures of Man of Bestes Serpentys Fowles and Fishes" (Hudson 1954). The lynx appears in a coarse woodcut with the comment "his pisse baketh in ye sonne and that becommeth a ryche stone" (Hudson 1954:54; Fig. 4).

2.4 Mediaeval lapidaries

As with so many minerals, gems and fossils recorded in the classical works of Theophrastus, Dioscorides, Pliny etc., the mediaeval lapidary tradition reiterates the wisdom of earlier authors, sometimes conflating information from multiple sources, and occasionally embellishing entries with new observations or applications. As Walton (2001) has shown, citations of Lyngurium have reflected considerable confusion amongst lapidary authors.

Hildegard von Bingen (1098-1179), born the sickly 10th child of a noble family, was tithed to the church. She rose to become abbess of a monastery on Rupertsberg at Bingen on the Rhine, and is famous for her visionary life, music and writings. She refers to the lyngurium in her "Das Buch von



Oupred is the Tintworme as of the honred of y wolf but it hath opö his bake manifpotres the y befte pardus /zhe is to tharpe fighted that he feeth throughout a manes bo do z is falt z folioñ Endhe hath a tong like a ferpent but it is mothe greater in fu the quatire that he calleth it about his nethe/z hath cloue fere w gret clawes z hispitte baketh in y fonne and that becommeth a roche flore

Fig. 4: Representation of the Lynx and accompanying text from "The Noble Lyfe & Natures of Man of Bestes Serpentys Fowles and Fishes" (Hudson 1954:54). The text reads: Corupted is the lintworme as of the kynred of ye wolf, but it hath upon his bake manu spottes like ye beste pardus [the leopard], & he is so sharpe sighted tht he seeth throughout a manes body & is fast & solid. And he hath a tong like a serpent but it is moche greater in su the quantitie that he casteth it about his necke, & hath cloven fete with gret clawes & his pisse baketh in ye sonne and that becommeth a ryche stone.

den Steinen" (Riethe 1997:110), indicating that, if soaked in wine, water or beer for 15 days, and then taken after a small breakfast, the stone will cure chronic stomach-ache. If the patient is suffering from dysurea (painful or difficult urination), the stone can be soaked in warm (but not boiling) cow's or sheep's milk (but not goat's milk), which should then be sipped. She records its power as being so great that, if taken for any illness other than those two for which it is expressly prescribed, it would stop the heart of the patient and shatter his skull. Marbode (1035-1123), Bishop of Rennes (1061-1081) famously wrote an alphabetical lapidary in verse, consisting of 734 Latin hexameters describing 60 stones. His description of Lyncurium repeats Pliny's suggestion of offering a cure for jaundice, but adds digestive problems to the gradually expanding list of ailments against which the stone is reputed to be effective (King 1860:404):

Voided by lynxes, to a precious stone Congealed the liquid is Lyncurium grown; This knows the lynx and strives with envious pride 'Neath scraped up sand the precious drops to hide.

Surpassing amber in its golden hue It straws attract if Theophrast says true: The tortured chest it cures, their native bloom

Through its kind aid the jaundiced cheeks resume; And let the patient wear the gem, its force

Will soon arrest the diarrhoea's course.

Albertus Magnus, a Dominican friar who died in 1280, wrote his comprehensive and influential lapidary, "De Mineralibus", around 1260 (Wykoff 1967), and referred to stones in many of his other works. He subscribed to what has become known as the Doctrine of Form or the Doctrine of Signatures – that the shape, colour and appearance of natural objects give an indication as to their potential use for mankind (see further comments below, section 2.5). His comments on Lyngurium in "De Mineralibus" closely follow those of Marbode, but in his "Book of Secrets" (Magnus 1252; Best & Brightman 1973:48) there is much confusion:

Isidore seemeth to say that Licania hath in the head a stone of most noble virtue, and is of white colour; which, brayed, given to them that have the strangury to drink, it looseth perfectly the urine, and shortly healeth it, and putteth away the fever quartan. Also it taketh away a white spot or pearl in the eye. Also if a woman with child bear it on her she shall not lose her birth. Also the flesh of them sodden and eaten is good to them that have exulceration, or sore in the lungs, with a consumption of all the body, and spitting of blood. Also, the powder of the beasts, with the rind of bark of trees, with some grains of pepper, is profitable against the haemorrhoids and growing out of flesh about the buttocks. Likewise they being raw, brayed with rind or barks of trees, break ripe impostumes.

The assertion that the stone grows in the head of the Lynx is novel, despite the ascription to Isidore (530-636, Bishop of Seville), who only made passing reference to Lyngurium in his "Etymologiarum" (Libri XX, XVI.8.8; Lindsay 1911); it recalls the supposed origins of the Toad Stone (see below, section 4.3). This account as to the origin of the stone persisted at least up to the mid-sixteenth century in some texts, such was Albertus Magnus's authority. For example, Bullein (1562: Book 1, fol. xxvii) reports it as being "ingendred of the brayn of Lynx".

Notice as well the new list of diseases recorded by Albertus Magnus which Lyngurium can be used to treat. "Strangury" describes the painful sensation of urinary urgency and frequency when the bladder is empty. "Quartain fever" refers to a type of malaria in which a fever was suffered every 72 hours, and the "White spot or pearl in the eye" may be a description of cataracts. The amuletic properties of the stone are also here expanded from the effectiveness against fear in pregnant women and young children cited in Damigeron, to protection against miscarriage and stillbirth.

The earliest pharmaceutical recipes containing Lapis Lincis which I have been able to trace began circulating in England during the thirteenth century (Hunt 1990). One "Sirop Contre la Pere" ('Syrup against the Stone', referring to Bladder Stones) uses the Lynx Stone as the only mineral ingredient amongst a plethora of botanical ones, including Gromwell, Fennel, Coriander, Caraway, "peresil macedoine" (Smyrnium olusatrum), Aniseed, Juniper, Greek nettle, Cinquefoil, Saxifrage, Burnet, Ash keys, Cherry stones, Aspic (an aromatic oil from Lavandula spica), white pepper, Ciperus longus, Bay leaves, Betony, Pimpernel, Valerian, Squinant or Camel's Hay (Andropogon schoenanthus), Oregano and Basil. All were crushed, mixed together and drunk in a draught of wine (Hunt 1990:328).

In a second recipe, for a powder effective against bladder stones, Lapis Lincis was used together with Armenian Stone (blue copper carbonate), Agate, Lapis lazuli (powdered and used as a colouring agent), as well as gold, silver and iron filings. These were mixed with musk, ambergris, oil of nard, "oil sanguine" and an assortment of plant material too long to list here (Hunt 1990:330).

C | Duffin

Bladder stones were relatively common complaints in historical times, and endemic in north-west Europe. They have been proven archaeologically, associated with the skeletons of pre-dynastic Egyptian mummies, in Bronze Age, Roman and Dark Age burials and the famous Jebel Moya site in the Sudan, for instance (Brothwell 1967; Anderson 2001). Norfolk had the dubious distinction of being the English county with the highest incidence of bladder stone during the eighteenth century (Batty Shaw 1979:223). An analysis of the collection of stones extracted from 1498 patients at Norfolk and Norwich Hospital indicated that the highest incidence was amongst boys under 10 years of age (Batty Shaw 1970, 1979:224). Walter Carie (1580; unpaginated) explains the formation of such stones in children as being caused by their juvenile eating and boisterous exercise habits. His explanation is that children eat often and then they do "violent exercise" before digestion is complete "whereby they force a thicker and more grosse juice or nutriment from the stomach into the body, than nature requireth: and that grosse substance settling in the bottome of the bladder, by the temperature heat of the childe, is converted to a stone." He used the baking of clay as an analogy to illustrate how the calculi might form under the influence of body heat.

Buchan (1790:324), by contrast to many of the points identified above, accounted for the development of bladder stones as being due to:

.... high living; the use of strong astringent wines; a sedentary life; lying too hot, soft, or too much on the back; the constant use of water impregnated with earthy or stony particles; aliments of an astringent or windy nature, &c. It may likewise proceed from an hereditary disposition. Persons in the decline of life, and those who have been much afflicted with the gout or rheumatism, are most liable to it.

Bladder stones were also extremely painful to bear. William Cheselden (1688-1752), a surgeon who famously pioneered new surgical techniques for the removal of bladder stones, records the case of a patient who suffered from them for over 8 years, eventually dying from the disease after a particularly distressing bout lasting over 6 weeks; the post-mortem revealed 214 stones in the bladder, weighing a total of over 170g (Cheselden 1746). One stone was removed after the death of a patient in East Anglia in 1662 and was found to weigh 964g (Batty Shaw 1979:222). The sense of hopelessness for victims of the conditon is captured poetically by the 16th century writer, Walter Carie as follows (Carie 1580):

Thy silver, gold, thy precious stone, Thy mucke, thy worldlie wealth, Nought helpeth now thy grievous grone, No ease it gives, no health:

Now doth thou lie Amidst thy friends a prisoner, A piece of pining claie, Thy hope for want of hearts desire,

Doth faile and fade awaie: Thou seek'st to die Thy friends eie tears, thy hart drops blood, Thy lims and joints do quake,

> Thy stomach vomits that is good, Whose force makes bedsted shake: An endlesse wo Thy doleful life to thee is death,

And death were life to thee, For paine doth cease with thy last breath, And life heaps miserie.

Likewise, an ancient Italian poem by Ciri de Pers states (Kunz 1913:384):

"Other white stones serve to mark happy days, But mine do mark days full of pain and gloom.

To build a palace or a temple fair, Stones should be used; but mine do serve To wreck the fleshy temple of my soul

Well do I know that Death doth whet his glaive Upon these stones, and that the marble white That grows in me is there to form my tomb."

Sir John Hill (1714-1775; Fig. 5) was apprenticed to an apothecary in the early 1730's, going on to work variously as a playwrite, actor, gardener, columnist, and herbalist (Wright 1933; O'Connor 2004). He gained an M.D. at St. Andrew's University, was honoured with the Order of Vasa for his botanical work by King



Fig. 5: Portrait of Sir John Hill (1714-1775)(a mezzotint by Richard Houston, after Francis Cotes, 1757), by kind permission of the National Portrait Gallery (NP D3047).

Gustav III of Sweden in 1774 (which he interpreted by using the title 'Sir') and developed into a prodigious author, often combining his medical and botanical interests. Whilst his publications were not always appreciated at the time, many give a valuable insight into medical practice and belief in the early eighteenth century. Thus, Hill (1759: 1) remarks that, "Human nature is liable to no Disease more terrible than the stone; nor are the lesser stages of that malady exempt from pain or danger." He goes on to describe the symptoms that mark the progressive onset of "the stone":

1. "a pain after making water; this is felt in the extremity of the part, which seems as if it were cut with a knife".

2. "a peculiar kind of colick, attended with an inclination to go to stool, but without the power of voiding anything."

3. "nausea and sickness of the stomach, a numbress down the thigh on that side where the stone lies, and a violent pain in the back."

4. "the pains in the back become intolerable; and the sickness causing a continual reaching and vomiting, all the other symptoms are aggravated, and in the end, without the assistance of medicines, or in spite of bad ones, a stone is discharged so large, that it gives pain in the passage, and is heard falling into the pot."

The formal medical treatment of last resort involved an operation known as a lithotomy. A humiliating and painful technique, this involved rectal probing of the stone followed by extraction through an incision in the perineum (Moore 2005; Lawrence in Bynum & Porter 1993). The Hippocratic Oath (circa 5th century BC) contains a paragraph referring obliquely to the hazards of surgical treatment of stones in the urinary tract (Edelstein 1943); Hippocrates indicates that he would defer to those more practiced than himself if surgery were indicated in such cases. Indeed, mortality rates from the procedure were as high as 40% in the 18th century, so it is little wonder that alternative treatments and prophylactics were sought so avidly (Duffin 2006c).

The London Lapidary of King Philip is an Old English rendition of a French lapidary from about 1325-1350, which was translated in turn from a Latin original (Evans & Serjeantson 1933:16). After the obligatory information about the origins of the stone, the lapidary adds some interesting details about its medicinal properties. The entire entry is reproduced below, with original spelling and syntax, for ease of reference:

Ligure is a stone that is founde in ye lande of Inde vpon a flode ful of Ouenes that a best yt hight [lin]x kepeth, & hit holdeth in his throote ful depe, that ye virtues therof shulde not be helpynge to vs. The bokes tellen that ligures ben of many maneres, but the best is ye colour of golde, & swiche ther ben of colour of mirre, & some ther ben of colour of encens, and swiche ther ben that he yeueth ye yolow grenehed, & som ther ben / of colour of mylke, as a maistre deuised that hade a name Teopatus. Moyses seith us that ther ben some of ye colour of lagounces. Oure lorde yaue that stone many virtues. He heleth ye laundys of man, & voideth vices, & is gode ayenis many maner goutes, & clenseth a man of all sorowes that nourished ben with-inne ve stommack. Ligure pleseth a man that is wrathful & gladith hym, & stauncheth menyson & bledyng woundes. The boke telleth vs that this stone is ful gode for ladyes, for the more thei shul be plesyng & loving. This stone colith a man of grete heete yef he put it in his mouth, & who-so wole touch his even therwith hit dryueth awey ye greuaunce & ye blode. & this stone hath ben named of many other names, but oure lord cleped hit ligure. Moyses seith that ye beest that kepith this stone diggeth ye erthe & parteth hit & with-holte hym withinne ye graueile, & so kepeth ye ligure. Moyses clepeth this beest oxe, & ye vertue of this stone is in his lymmes & his strencthe in his nauel. The vertue of his lymmes, telleth vs lob, this lecherous men aveins their vices shulde haue ve vertue therof, that is chastite. The forseid beest that diggeth ye erthe to hyde his stone signifieth the oxes of Ihesu Xrist that his lande kepen & eryen & wynnen be holy predicacoun. The bible seith that this stone was first put in the thriddle corner vppon the brests of aaron, & signifieth ye gode precheurs of Ihesu Xrist than shulden come at thre tymes, that were ye tymes of the gospel.

The text introduces the idea, first mooted by Pliny (see above; but note Walton 2001:369) that the Lynx guards the stone fiercely against mankind. In fact, here, the animal secretes the solidified urine deep in the back of its throat to render it completely inaccessible to those who would seek it. The closely related North Midland Lapidary and the Peterborough Lapidary, both dating from the 15th century, tell the same story (Evans & Serjeantson 1933).

The reference to the fact that "Moses tells us that some are the colour of Hyacinth" links with the last sentence in the paragraph, where the stone is identified as one adorning the breast-plate of Aaron (Exodus 28), the Israelite priest. In Christian lapidaries the stone is consistently identified as the jacinth, a zircon or sapphire (gem variety of corundum) (see Kunz 1913:295 for a discussion of lyngurion in this context; see also Gesner 1565b leaf 8, leaf 22 verso). Similarly, the opportunity of using the stone as a Christian teaching aid is more typical of a bestiary (see, for example, Barber 1992:38). Indeed, the whole piece is steeped in the mediaeval Christian tradition – note that the range of colours includes those of gold, frankincense and myrrh, and that this information is erroneously cited as being from Theophrastus ("Teopatus"), who would have had to have anticipated the circumstances of Christ's birth by 300 years!

This lapidary is significant, however, in listing numerous ailments against which the Lapis Lincis was effective: jaundice, gout, depression, digestive ailments, heavy menstrual bleeding, and bleeding from wounds. Moreover, it helps a man from falling into vice, turns him from anger, making him happy, and it inculcates a loving and pleasant disposition in women. A valuable stone indeed ! In a slightly skewed embellishment of Albertus Magnus's comment, the claim is made that touching the stone to the eye 'drives away grievance and the blood'. In a similar way, Bartholomaeus Anglicus, the thirteenth century Franciscan encyclopaedist, claims that (Batman 1582:172), "All men knows that the stone Lincurius taketh away illusions from the eyes". The late 15th century Peterborough Lapidary (Evans & Serjeantson 1933) is textually very close to the London Lapidary, and sums up the curative powers of Lygurie admirably in that it "maketh ye entrayls of a man hole". It lists Lincis under a separate entry, recommending that:

if a man be sike in his bely, grynd this stone & drinke it with wyght wyne & he schal be hole. And yf a man haue withyne him 'la cursum' men clepeth, schal helpe him.

Help against jaundice and intestinal problems seems also to be promoted in the account of Konrad von Megenburg (1309-1374), the scholarly Canon of Ratisbon Cathedral who modeled his famous "Buch der Natur" (1350, but first published in 1475) on Thomas Cantimpré's "De naturis rerum", when he wrote (Pfeiffer 1994:48; see also Marzell 1963):

Wenn man den stain in wazzer wescht, so hilft er den, die niht zuo stuol mugent gen, und entsleuzt den leip und widerpringt die verlorn varb an dem antlutz, wan er ist den gelsuhtigen guot und zeucht diu halmel an sich, sam der aitstain tuot.

[English translation]: The stone cleaned in water is helpful to those who suffer from costiveness, it opens the intestines, and restores the lost colour of the face. Furthermore it helps in the case of jaundice and it attracts the straws as does amber.

2.5 Renaissance literature

John Maplet (died 1592) was a Fellow of St Catharine's (1564), and subsequently Gonville and Caius College Cambridge (1566-1567), before going on to become Rector of Great Leighs in Essex and then Vicar of Northolt in Middlesex. In his popular book, "The Greene Forest" (Maplet 1567), he describes the Lyngurium thus:

Ligurius, is a stone in colour lyke to Tin. It is engendred in the entrailes and priuities of Lynx the wilde Beast, and is of that vertue that it draweth to it any offall or chaffe or straw. It also helpeth paine in the stomack, and bewrayeth Venome or Poyson.

Note the novel application of the stone to the drawing out of poison. Stephen Batman's commentary (1582) on Bartholomaeus Anglicus' text, indicates that the stone "stancheth the flire of the wombe that is grieved".

The physician Camillus Leonardus, dedicated his "Speculum Lapidum" ("Mirror of Stones") to his master, Caesar Borgia, in 1502. In this work, translated into English in 1750, there are three references to the Lynx Stones; "Lyncurius" is effectively a repetition of information from Pliny and Damigeron, and "Ligurius" complements the medical list by including its use in ocular problems - "It appeases the Pain of the Stomach, stops the Flux of the Belly, cures the jaundice, Sharpens the Sight and by Physicians is rank'd among the Remedies for the Eyes" (Leonardus 1750:118). Here, Leonardus conflates the benefits gained from the animal as a whole with the stone it is believed to have generated; the Lynx was credited with great powers of sight, and the Accademia del Lincei was named after them (Gould 2000; Freedburg 2002). The entry for "Lincis" is the most interesting, as it includes the novel idea that it is capable of generating curative mushrooms (Leonardus 1750:116):

Lyncis, is also a Stone generated of the Urine of the Animal of its own Name; but differs from those above mention'd; when it is in the Earth it is soft, but when put in a dry Place, it hardens. Its Colour is white mixed with black closing with one another. While it is kept in the Earth or in a Moist Place before it is made dry, it generates Mushrooms. The Virtue of this Stone, or of the Mushrooms, is to help such as are troubled with the Gravel or Stone; it takes away the Pain of the Stomack, allays the Flux of the Belly, and cures Fits of the Mother.

This idea appears to have originated with Ermolao Barbaro's (1454-1493) commentary on Pliny's "Historia Naturalis" (Barbarus 1668; Pozzi 1979; items not seen in this study). The reason for this is illuminated by the comment made by Topsell (1658:384) that:

Hermolaus also writeth this of the Lyncurium, that it growth in a certain stone, and that it is a kind of Mushroom, or Padstoole which is cut off yearly, and that another growth in the room of it, a part of the root or foot being left in the stone, growth as hard as a flint, and thus doth the stone encrease with a natural fecundity; which admirable thing, (saith he) I could never be brought to believe, untill I did eat thereof in mine own house.

Evax (as it is recited by Sylvaticus) saith that the urine of the Linx, domi servatus, generat optimos fungos supra je quotannis, reserved at home in ones house, bringeth forth every year the best Mushrooms. This is also called Lapis litzi, and Lapis prasius, which is divided into three kindes, that is, Jaspis, Armeniacus, and Lapis phrygium, called also Belemmites; wherewithal the Chirurgians of Prussia and Pomerania cure green wounds, and the Physitians break the stone in the bladder.

Note the use of Lyncurium in the treatment of gangrene. Topsell (1658:385) goes on to describe what appears to be amber, "as light as the Pumicestone... a spungy and tenacious substance", which he takes to be Barbaro's mushrooms. In the text above, Padstoole is a toadstool, Pad being a contraction of an old English word (Paddock) for a toad. Sylvaticus is Matteo Sylvatico (died circa 1342), a physician of the Salerno school who wrote "De lapide Begaar" ("The Beggar's Lapidary"; Sylvatico 1541 - item not seen in this study) which was included in his dictionary of medical recipes, written around 1329. In respect of these mushrooms, Freedburg (2002:466) notes that "It was actually a hard-underground sclerotium, often ball-shaped, which could be collected and watered, whereupon it could produce a number of edible fungal fruit bodies over a long period". A sclerotium is a ball-shaped mass of cells used as a resting stage in the life cycles of some fungi. Freedburg (2002:466) goes on to suggest that,

amongst members of the Accademia dei Lyncei (founded in Rome in 1603), the Lyncurium was most commonly identified (e.g. Cesi 1618; Stelluti 1637) with sclerotia of the Stone Fungus, *Polyporus tuberaster*, a bracket basidiomeycete that infests the bases of certain trees.

Christopher Wirtzung (1500-1571), the physician friend of Conrad Gesner, gives several recipes incorporating Lapis Lincis as cures for bladder and kidney stones in his "General Practise of Physicke" (Wirtzung 1617):

Item, take yellow wild Rape seed, Comin, Balsam wood, Parsley seed, sweet Cottus (?Costus?) rootes, Calmus, Annis, Asarabacca, Fennel and Cinnamon, of each one dragme, the seed of Purslaine, of Endive, of small Endive, of Lettice and Crete Marinae, of each one dragme, Lapis Lyncis, Sponge Stones, and burnt Glasse, of each one quarter of an ounce, Sugar as much as is needful for to make a Confection. One may take a dragme or two thereof with a little water; all according to the importance of the cause.

There be divers powders made for this which follow hereafter: Take prepared Buckes blood half an ounce, Lapis lyncis, Lapis cancrorum, and peach kernels, of each one dragme, the seed of Parsley and Smallage, of each half an ounce, beate them all together, and temper them all together, use thereof in the morning, at noone, and in the evening half a dragme, or more at once with that kind of Beane water which immediately is described underneath, and that so long, until the stone avoid, and that you perceive no more gravel.

Oswald Croll (1560-1609) was a great proponent of the Doctrine of Signatures. This saw divine provision for man in the natural world and taught that plants and animals have hidden virtues which can be identified only by careful analysis. Croll (1669) summarises the basis of the Doctrine in the following words:

But the foot-steps of the invisible God in the creatures, the shadow and image of the creator impressed in the creatures, or that internal force, and occult virtue of operation, (which as Natures gift is insited, and infused by the most high God, into the plant or anima, from the signature and mutual analogic sympathy and harmonious concordance of plants, with the members of the human body.

He applied this Doctrine of Signatures to the use of the Lynx Stone thus (Croll 1669:8):

All things which expel the Stone in the humane Body, are Magically signated from the similitude, and by their resemblances signifie the Disease. The Crystal, Flint, Citrine Stone, Judaick, and Stone of the Lynx: the Urine of the Lynx coagulates into a Stone, therefore its Urine is exceeding profitable to expel Gravel in the Bladder.

Robert Lovell (1630?-1690), a Warwickshire naturalist, studied botany, zoology and mineralogy at Oxford. Whilst there, he published several volumes drawing together insights into the classification and uses of plants and animals, culled from the works of almost two hundred and fifty authors. His "Panzoologicomineralogia" (Lovell 1661) claimed to present "a compleat history" of animals and minerals (Fig. 6). His entry for the "Lynx-stone" reiterates the advice of previous authors that it should be used in cases of urinary problems, jaundice and 'flux of the belly', but identifies in addition that it "cureth wounds, and helpeth against the pleurisie. Some think, that being drunk it helpeth against the night mare, and fascinations, as for the smell it is unpleasant. Some say it helps travail in women".

Discussions as to the identity of Lyngurium were revitalized in the 16th and 17th centuries as apothecaries sought to include only the truest, most efficacious components in their medicines. Many authors concurred with the assertion of classical authorities that Lyncurius was but another name for amber (e.g. De Laet 1647, Mosan 1598, Topsell 1658). Anselm Boëtius de Boodt (1550-1632), physician to Rudolph II (Holy Roman Emperor and patron of the sciences), argued, however, that Lyngurium was actually a belemnite (de Boodt 1609, 1644, 1647).

2.6 Belemnites

Belemnites, of course, have a rich folklore heritage which is independent of any pharmaceutical or folk medicine use to which they might have been put (e.g. Oakley 1965; Lüschen 1979; Rätsch & Guhr 1989; Thenius & Vávra 1996; Hegele 1997).

Conrad Gesner (1516-1565)(Fig. 7), the son of a Zürich furrier, was a Swiss polymath with a

HANOFTETOAOFIA SIVE MMINERALOGICON An Universal History MINERALLS Containing the fumme of all Authors, both Ancient and Moderne, Galenical and Chymica conching Earths, Mettals, Semimettals, with their ngmy and artificial excrements, Salts, Salaburs, and Stanes, more pretions and laffe pretions fre. Shewing their Place, Matter, Names, Kinds, Temperature, Vertues, Choice, Ule, Dole, Danger, and Antidotes. B ROBERT LOUELL. St. C.C. Ox. WILD BEOLOGIATORSYOLG. OXFOR.D. W. Hull, for JOSEPH GODWIN Anne Dam. cla loc Lx1.

Fig. 6: Title page of Lovell (1661).

prodigious output, publishing extensively on botany, zoology, theology, philology, medicine and geology. He died of the plague in 1565, the same year as the publication of his seminal work on fossils entitled "De Rerum Fossilium, Lapidum et Gemmarum maxime, figures et similitudinibus Liber" ("A Book on Fossil Objects, chiefly Stones and Gems, their Shapes and Appearances"). Here, for the first time, Gesner presented an illustrated systematic classification of geological materials (including fossils; Rudwick 1976). His work contains the earliest figures of belemnites (Gesner 1565a)(Fig. 8), which he placed into his 5th Class of fossils - those that resemble certain artificial things, in this case darts. Gesner indicates that belemnites were, at that time, used medicinally as Lapis Lincis against bladder stones (Gesner 1565a:89^v), describing some specimens from Hildesheim.

De Boodt (1644:614) remarks on the range of colours shown by fossil belemnites – the colour of gold, iron or silver (reflecting the differences in enclosing sediment and diagenetic conditions of the specimens) – and the fact that they might be solid or hollowed out (referring to the alveolus). His argument that they represent the Lynx Stone is as follows (De Boodt 1644:615):



Fig. 7: Portrait of Conrad Gesner (1516-1565)(from Pizzetta 1894).

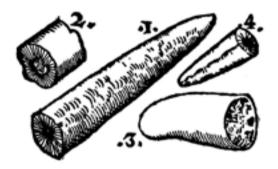


Fig. 8: Belemnites figured by Gesner (1565 leaf 91 recto), under title "Belemnitae icons hic positas, secundum numeros deinceps enarrabimus" (after Adams 1938).

L'on appelle dans les boutiques quelques-unes de ces pierres Lyncurium. Principalement celles qui ont la couleur de l'ambre falerne, & qui sont transparentes que dans les autres. Les Allemans appellant ceste pierre alpfesscht, albschos, schostein, luchstein, rappenstein. Quand on la brusle elle a une odeur pesante, & mauuaise, comme les cornes, ou os bruslés, ou l'urine des chats: & mesme setant bruslée elle ne pose point son odeur.

He appeals to the fact that they are sold in the shops as Lyncurium, called Lynx Stones in colloquial German, and when burnt, smell like cat's urine. It is worth noting here that specimens of the Late Cretaceous zonal fossil *Belemnitella mucronata* (Schlotheim 1813) from Maastricht have a yellowish cast to their colour (Fig. 9).

Certainly, there follows a fairly consistent record of identifying belemnites with the Lynx Stone in subsequent early geological literature. For example, Thomas Nicols (1652; Fig. 10) repeats many of the comments of earlier authors, particularly De Boodt, but whilst saying that "this stone is not; as some think, the Lyncurius" (Nicols 1652:202), he includes Lapis Lincis as a synonym of belemnites in the chapter heading, and later states that "In officinis this ston is commonly taken for lapis Lyncurius" (Nicols 1652:203). He also gives an additional virtue of the stone:

"It is reported of it that if its powder be drunk in some convenient liquor, it will prohibity lustfull dreams, and witchcrafts."



Fig. 9: Specimen of the Late Cretaceous belemnite, *Belemnitella mucronata* (Schlotheim 1813), from the Late Cretaceous of Maastricht, The Netherlands (Mnhnl. QB325).

A Marian LAPIDARY: OR, THE HISTORY OF PRETIOUS STONES:

With cautions for the undeceiving of all those that deal with

Pretious Stones.

By THOMAS NICOLS, fometimes of Jefus-Colledge in CAMBRIDGE.

Ineft fue gratie pervis.

CAMBRIDGE: Printed by THOMAS BUCK, Printer to the Universitie. 1652

Fig. 10: Title page of Nicols (1652).

Robert Plot (1640-1696), Professor of Chemistry and first Keeper of the Ashmolean Museum at Oxford (Fig. 11), describes and figures a number of specimens from the Jurassic deposits around Oxford (Plot 1677, 1705; Figs. 12, 13). He cites one particular specimen (Plot 1705:95) which is:

"hollow at the Top but radiated like a Star from the closer Center... draws not Straws, is somewhat transparent, and may therefore pass for a sort of Lapis Lyncurius; not that it has Original from the Urine of that Beast, for we have plentry of the Stones here, and none of the Animals, but from the unpleasant Smell it has when burn'd or bray'd; like the Urine of Cats, or such like Ramish Creatures, whereof the Lynx perhaps may be one."

Plot cites the medicinal uses of these belemnites as being for the Bladder Stone, "Exsiccation of Wounds" and "for Ocular Distempers in Horses, in all parts of England" (Plot 1705:96). The ophthalmological link here comes from the idea, persistent since classical times, that the Lynx was an animal with unrivalled powers of vision. Indeed, the Accademia dei Lyncei, the group of early 17th century Italian scientists (including Galileo Galilei) mentioned above, took their name from the beast which Plutarch said "can penetrate through trees and rocks with its sight" (Gould 2000; Freedburg 2002).



Fig. 11: Portrait of Robert Plot (1640-1696), first Keeper of the Ashmolean Museum, Oxford (from Plot 1705).

Martin (1703:134 quoted in Skeat 1912:61), with a reference to the lapides sui generis theory of fossil origins, reports of Strath and Totterness on the Isle Of Skye:

The Velumnites [sic] grows likewise in these banks of clay, some of 'em are twelve inches long and tapering towards the end, the native call them Bat [i.e. Bot] Stones because they believe them to cure the Horses of the worms which occasion that Distemper, by giving them water to drink in which this stone has been steept for some hours.

The 'worms' referred to in the quotation above are the larvae (or 'bots') of the equine botfly (*Gaster-ophilus* spp.). The adult botfly lays its eggs in the coat of the horse somewhere on the forelimb, chest or head region during the May to October period. The consequent irritation to the skin causes the horse to lick and bite the infested areas, thus transferring the eggs to the mouth. This in turn stimulates the eggs to hatch and the larvae then burrow into the mucous membranes of the oral cavity. Here, they incubate for three to four weeks before migrating to the stomach, where they attach themselves to the gastric lining. Large scale stomach infestations may cause a range of symptoms including digestive upset and loss of overall condition. In extreme circumstances, perforation of the stomach wall may result in peritonitis and the death of the animal.

Bassett (1982:9) indicates that belemnites have been used to give relief from rheumatism and sore eyes in both men and horses in southern England. For the treatment of ocular problems, he notes that the fossils were crushed to a fine dust which was then blown into the eyes.

Furthermore, Michael Bernhard Valentini (1657-1729), physician to the Prince of Hessian and Professor of Medicine at Giessen University, described and figured belemnites as Lyncurium vulgaris in the catalogue of his Natur und Minerialien Kammer (Valentini 1704, 1714)(Fig. 14).

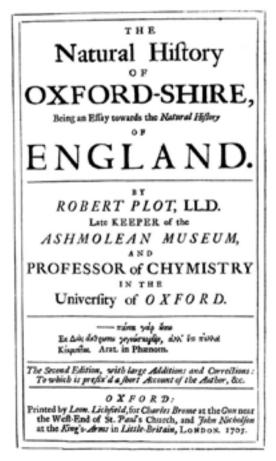


Fig. 12: Title Page of Plot (1705).




Fig. 13: Plate III from Plot (1705) showing several figures of belemnites which he identified with Lyncurium.

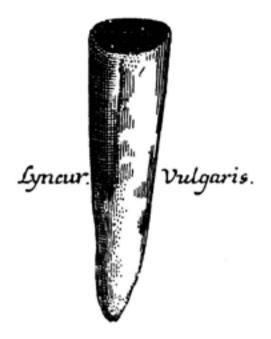


Fig. 14: Lyncurium vulgaris, a belemnite from Valentini (1704:53). Reproduced from Lüschen (1979) with the kind permission of Ott Verlag, Berne.

In a remarkable case of survival for over 250 years, some trays from the pharmaceutical collection of Sir Hans Sloane (1660-1753) are preserved in the collections of the Natural History Museum in London. Although born in Ireland, Sloane studied Medicine in London and France, eventually practicing out of the fashionable Bloomsbury Place, and even treating royalty (Queen Anne and Kings George I and II) during his long lifetime (he lived to the age of 93). He began collecting natural history specimens in 1686, and his interests broadened to, amongst other things, ethnographic and antiquarian artifacts later in life. His collection was sold for £20,000 on behalf of his two daughters, and became the nucleus of the future British Museum. The two drawers containing Sloane's pharmaceutical mineral collection (107 specimens in all) are each divided into 49 compartments, many of which have contemporary labels identifying their contents (Sweet 1935). One compartment in NHM 95739 is labelled Lapis Lincis (Fig. 15a, b), and houses a collection of numerous belemnite fragments; a second compartment, adjacent to the former in the same tray, contains spines of Balanocidaris glandifera, labelled as Lapis Judaicus (Sweet 1935:147; Thackray 1994:131 fig. 32; Fig. 15).

Thus, in addition to the documentary evidence of Pomet (1694), Charras (1678), Culpeper (1659) and others, it is obvious from surviving contemporary pharmaceutical collections that the Lapis Lincis, generally recognized as belemnites by the apothecaries, was being used as a medicament until at least the early part of the 18th century.

Debate over the true identity of the Lynx Stone continued through the 17th and 18th centuries; the transition to our current understanding of belemnites as extinct cephalopods (Ehrhard 1727) was peppered with a variety of alternatives, briefly reviewed by Parkinson (1838). Woodward (1728), for example, considered them lapides sui generis, whilst others thought they were variously stalactites, indurated amber, plant remains, whale teeth, corals, holothurians and echinoid spines (Parkinson 1833:123), as well as fossil radishes (Hill 1751b:203).




Fig. 15: a) Drawer from the pharmaceutical cabinet of Sir Hans Sloane, dating from before 1753, reproduced by kind permission of the Trustees of the Natural History Museum, London; b) close up of adjacent compartments housing Lapis Judaicus (*Balanocidaris* spines) on the left and Lapis Lincis (belemnite guards) on the right.

Name of stone	Benefit	Application	Authority	
Lyngurium	None specified	None specified	Theophrastus (315 BC)	
	Safety at home	<u> </u>	Damigeron (2nd century AD)	
Lyngurus or Lynguro	Keeps pregnant women and children from fear	Worn; Ground up in wine and drunk		
	King's Evil (Scrofula)			
Lincis	Joyfulness	Wear it in a ring	Damigeron (2nd century AD)	
Lyncurium	Relieves jaundice	Swallowed in wine; Looked at	Pliny (circa 70 AD)	
Lyncurium	Breaks Bladder stone	Taken in liquid	Thity (circa 70 AD)	
Lyncurium	Flux of the belly	Drunk in water	Dioscorides (circa 70 AD)	
	Chronic stomach ache	Drunk in wine, water or beer after a light breakfast	Hildegard von Bingen	
	Dysurea	Soaked in warm cow's or sheep's milk	(circa 1150)	
	Bad chest		Marbode of Rennes (circa	
Lyncurium	Jaundice	Worn		
	Diarrhoea		1115)	
	Strangury			
.	Quartain fever (malaria)		Albertus Magnus (circa 1260)	
Licania stone	Pearl in the eye (cataracts?)	Given as shavings		
	Miscarriage and stillbirth			
Lapis lincis	Bladder stones	Powdered and mixed with herbs	13th century recipes	
	Jaundice	Sucked in the mouth; Touched against the eye		
	Takes away men's vices		London Lapidary (circa 1340)	
	Stomach problems			
T ·	Gout			
Ligure	Joyfulness			
	Stops excessive menstrual bleeding			
	Stanches blood loss from wounds			
	Makes women pleasing and loving			
Lyncurius	Takes away illusions from the eyes	Not specified	BartholomaeusAnglicus (13thcentury)	
Lygurie	«makes the entrayles of a man whole»		PeterboroughLapidary (14thcentury)	
T :	Stomach pain	National Gal	Maplet (1567)	
Ligurius	Draws out poison	Not specified		
	Gynaecological problems	Not specified	Batman (1582)	
	Sharpens the sight	Not specified	CamillusLeonardus (1502)	
Lincis	General ocular problems			
	Cures «fits of the mother»			
Belemmites	Gangrene		Topsell (1658) quoting Sylvaticus	
ı .	Prevents lustful dreams		Nicols (1652)	
Lapis lyncurius	Guards against witchcraft	Drunk in solution		
	Exsiccation of wounds		Plot (1705)	
Lapis lyncurius	Ocular distempers in horses	Not specified		

Table 1: Summary of the medical applications of the Lynx Stone from classical times to the 18th century.

A summary of the medicinal applications of the Lynx Stone is given in Table 1.

3. Lapis judaicus

3.1. Identity of Lapis Judaicus

There are two relatively unknown and seldom utilised applications of the term 'Lapis Judaicus'. The first is a conflation of the name with the stone identified in the legend of the Holy Grail as expressed in Mediaeval High German rhyming couplets by Wolfram von Eschenbach (circa 1170 - circa 1220) in his epic poem "Parsifal", written around 1200 to 1210 (Eschenbach 2004). Contrary to the more traditional view of the Grail as the cup from which Jesus drank at the Last Supper, the poem interprets it as being a stone dislodged from Lucifer's crown during a battle with the Archangel Michael. The stone, referred to in the poem as Lapis exilis (sometimes translated as "the stone of heaven" and whose identification with Lapis judaicus was vigorously denied by Waite

1909:401) was supposedly able to preserve a man from death, no matter how ill he might be (Spence 1920:508).

The second use of the term is for graphic granite, characterised by a texture involving the intergrowth of rod-like wedges of quartz and surrounding, usually perthitic feldspar. Graphic granites are often associated with granite pegmatites. The origins of the intergrowth texture has been the subject of much debate, but is generally thought to be due to a changing microenvironment at the junction between growing alkali feldspar host phenocrysts and the melt; local silica supersaturation along the phenocryst borders as the growing interface degrades from planar to cellular results in quartz nucleation sites, such that quartz then grows along with the feldspar (Fenn 1986). The texture, described as early as the 7th century by Isidore of Seville (Etymologiarum), gives the mineral dispositions a superficial resemblance to cuneiform, Hebrew and even Arabic characters. Often referred to as "Pierre hebraïque" in French, the association of this rock with Hebrew writing has resulted in a conflation with Lapis judaicus in some sources (e.g. Corsi 1833:219).



Fig. 16: Isolated spine of *Balanocidaris glandifera* (Goldfuss 1826) from the Kimmeridgian (Late Jurassic) of Albarracin (Teruel, Spain)(MnhnL QE151, Duffin collection).

The more usual references to Lapis Judaicus, or Jew's Stones, apply to the isolated spines of various fossil cidaroid echinoids, particularly *Balanocidaris glandifera* (Goldfuss 1826) from the Late Jurassic of Europe, North Africa and the Middle East (Fig. 16). Gesner (1565a) was, again, the first to figure them (Fig. 17a), but they also appear in catalogues of older collections (e.g. Worm 1655:69)(Fig. 17b). Their history has been considered in detail elsewhere (Duffin 2006a), so only a brief digest with additional observations will be given here.

3.2 Medical folklore

The Jew's Stone first appears in the Greek "Materia Medica" written by Pedanus Dioscorides (circa 40-90 AD) (Goodyer 1655 in Gunther 1968:655):

But ye Judaicall stone grows in Judea, in fashion like a Glans, white, of very handsome form, having also lines answering one another as if made by turning. Being dissolved, it yields no relish in ye taste. But a Cicer-like bigness (thereof) being dissolved like a Collyrie on a

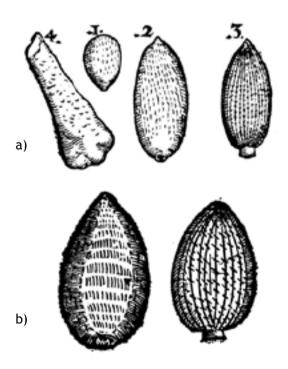


Fig. 17: Representations of Jews' stones. a, illustration from Gesner (1565). b, illustration from Worm (1655: 69).

whetstone with three Cyathi of warm water & drank, is of force to help Dysuries & to break ye stones in ye bladder.

Referring to the phallic shape of the stone, Dioscorides invokes sympathetic magic and recommends its use in cases of bladder stone, which in turn might cause dysurea – failure to void the bladder of urine. The description of the stone, and particularly the size is taken up by many subsequent authors, who commonly refer to it as the size of an olive (e.g. Grew 1681; Konrad von Megenburg 1350 [see Pfeiffer 1994]; Nicols 1659:195; Charleton 1668; Valentini 1716). This description is very helpful in identifying a synonymous stone with identical pharmaceutical properties cited by Pliny (Book 38, Cap. 68 l. 84):

The 'tecolithos' or 'solvent stone,' looks like an olive stone and has no value as a gem, but when sucked breaks up and disperses stone in the bladder.

Note that in this case the stone is to be sucked, whilst Dioscorides recommends dissolving it in warm water. A similar versical entry is given by Marbode of Rennes (circa 1067-1081; Riddle 1977; King 1860:415):

Of humble aspect, but of virtue rare, Like olive stones the Tecolites appear: Powdered, in water by the patients quaffed, The torturing stone dissolves the potent draught.

The same stone appears with identical sentiments but slightly different spellings in Konrad von Megenburg (1350; Pfeiffer 1994), Vincent de Beauvais (?1190-1264)(de Beauvais circa 1468) and the late 15th century North Midland Lapidary (Evans & Serjeantson 1933), as follows:

Megenburg (1350): Cegolitus ist ain stain, der geleicht ainem olpaumkern. Wenn man den entlaezt in wazzer, so ist er gout zuo dem niernsttain und zuo dem stain in der platern.

Vincent de Beauvais (circa 1468): Tegolithus est lapis olive nucleo similes Spernit cu videt: sed vim alion vincit bonis remedies. Solut quipped haustz pulsis calculis: renum dolorem ac velice leuat.

North Midland Lapidary: Thegolite is a precious ston yt is lyke to ye rynd of an olyf tre. He is foul for to luk to, bot he is precious of

veru, for if a man temper hym / with water it helles a man ye ston in ye reynes & in bledder.

The late 15th century Peterborough Lapidary (Evans & Serjeantson 1933) summarises its effectiveness as "he is gode to clense ye entrayles withyne forthe."

Wirtzung (1617) is, again, a rich source of information on the practical incorporation of Jews' Stones into everyday medicines. He gives at least nine different recipes to "hinder and restraine the ingendring and growing of the gravel and stone" (Wirtzung 1617:452), all involving mixing powdered stones with a variety of plant and animal parts in a measure of a suitable solvent, usually water (Duffin 2006a), and occasionally drying to produce a powder. One example is given below (Wirtzung 1617:456):

There is also another confection prepared for this called Electuarium de Cineribus, which is a confection of ashes, as followeth hereafter: Take ashes of burnt Scorpions one quarter of an ounce, Cantharides without heads and wings one dragme, prepared Bucks blood one quarter of an ounce, burnt glasse, ashes of unset Coleworts, Hares ashes, ashes of Wagtavles, and ashes of Egshels whereof Chickens have bene hatched, of each two dragmes, Jew stones, stones of Ore [cow] galles, Pepper, wild yellow Rape seed, Caraway, Hollihocke seede, Gum, Saxifrage and Gromell seedes, Sefeli, Balsam fruites and the wood, India spica, Maidenhaire, Mallowes, Pompeons, Cucumbers, and Gourd seedes, of each one dragme, of Roses, as much as sufficeth for to make a confection of it, take thereof morning and evening the quantity of a hazel nut at once, tempered with the decoction of Cicers.....

Considering that this recipe is designed as a prophylactic and relief against bladder stones, it is interesting to note the inclusion of "Cantharides". This is a preparation made from the dried wing cases (elytra) of the southern European coleopteran, *Cantharides vesicatora*, commonly known as the Spanish Fly or Blister Beetle. The beetles produce a protective irritant known as cantharadin ($C_{10}H_{12}O_4$), which, in medicinal doses, is a diuretic, produces priapism (erection) in men (Felter & Lloyd 1984) and causes intense irritation of the urino-genital tract, which is apparently most effectively eased by coitus. Scholtz (1610:455)

gives a similar recipe which he calls 'Electuarium lapidem comminues' (medicated paste for breaking stones).

Johann Jacob Wecker (1528-1586), a Basel physician, provides another series of recipes (Duffin 2006a) originally collected from a series of manuscripts (Wecker 1660:63), including one ascribed to Maximilian II (1527-1576) of the Habsburg dynasty, who was Holy Roman Emperor from 1564 until his death:

For the Stone, of the Emperour Maximilian the Second. Take the best Rheubard two drams, Galanga, grains of Paradise, Anniseed, Fennelseed, Agarick, Mastick, Cinnamon, of each one dram, Licorish half an Ounce, Jews stone three drams, Mithridate five drams, Mace four drams, Cloves half a dram, *Aqua vitae* one part, Malligoe two parts. Put all these into a Glass excellent well stopt for fourteen daies; then distill them, let the Patient take a spoonful twice aweek upon an empty Stomach. *Out of a Manuscript*.

Passera (1688) recommends that Lapis Judaicus be reduced to a fine powder by grinding on a porphyry slab before being mixed with a corresponding proportion of 'Acqua d'Anonide' (Water of Yellow Restharrow - Ononis natrix ssp. ramosissima, a common Mediterranean legume), gold and saxifrage. A scruple (about 1.3g) of the mixture would supposedly smash urinary calculi.

Charras (1678:120) suggests further elements of preparation applicable to both Lapis Judaicus and Lapis Lyncis, and other stones that are "not unlike them in substance". His recommendation is:

Having finely pouder's both the one and the other of these stones, and mix'd them with their weight of Sulphur beaten in a Mortar, make then red-hot in a Crucible over a good Charcoal-Fire, and so by degrees at several times make projection of this mixture, before you put in any more, continuing your fire till all be projected, and that the Sulphur be all consum'd; then having beaten the residence over again in a Mortar, and put it into a glass-Cucurbit, make a mixture of two parts of Vinegar distill'd, one part of good Spirit of Salt, and one other part of good Spirit of Honey well-rectify'd and pour it upon the residence swimming above it about four fingers. Then having plac'd the Cucurbit in a Sand-bath,

and cover'd it with a Paper, kindle underneath it a good soft fire, only enough to give the substances a lukewarm heat, stirring them from time to time with a wooden Spatula, till you find that the Menstruum be sufficiently impregnated with the substance of the stone which it has dissolv'd. After which having pour'd out by inclination, and set apart the liquor that swims at the top; pour upon the residence, the like quantity of the same fresh Menstruum, placing the Cucurbit again in the same bath, keeping it there as long as the first time. Then mixing this liquor with he former, and having filter'd them, evaporate the superfluous moisture to the thin filme, if you desire a Crystalline Salt; or to the driness of the residence, if you only desire a Coagulated Salt at the bottom of the Cucurbit.

This rather complex process of distillation was seen as beneficial since it "is the drawynge forth of the thinner and purer humor out of a iuice, by the force of heate" (Gesner 1559:1). By carefully following these and similar instructions, it was possible to produce the 'quintessence' of a material, that is "the chief and the heavenliest power or vertue in any plant, metal, beast, or in the partes thereof, which by ye force and puritie of the hoale substance conserveth the good health of man's body, prolongeth a man's youth, differeth age, and putteth away all maner of diseases" (Gesner 1559:94). This recalls Bright's (1580:2) contention that a medicine was the resident and inherent property of the herb, fossil or stone used to cure a disease, rather than the object itself. In his words (Bright 1580:2), a medicine:

"I define and adversarie force of some naturall thing, equally matching ye proper or next cause of ye disease. Of which medecines, Hearbes, Trees, Stones, Mineralls and metalls, Earthes, Waters and all Fruites, are matter onely, and not the very medecines them selves, for as Physicke itself is an art, and the action artificiall, and not of nature, so are the instruments of the same action artificiall, and not naturall..... so, no more is Lettis, Poppie, Rhewbarb, or Scammonie a medecine, then an Oake a Table or Ship, or a quarrie of stones a house."

The 'cucurbit' in the text (Charras 1678:120) was a gourd-like vessel which formed part of a still. The cucurbit received the condensate from a head or 'alembic' which was heated as explained. A typical arrangement is illustrated in Figs 29 and 30 and was also used to process amber (see section 5.3).

Charras (1678:120) goes on to warn the apothecary that not all of the salt collected in the cucurbit is actually the quintessence of the Jew Stone or Lynx Stone. He suggests that the sceptic might like to test the statement by dissolving the Salt and then reprecipitating it. They would find that the weight of the dried powder produced would be equal to the original material in the Menstruum (archaism for 'solvent'), to within a small margin of error.

The use of Lapis Judaicus in the treatment of urinary problems continued throughout the 17th century (e.g. Sloane Lapidary 2539 - Evans 1922:149; Imperato 1672:575; Charleton 1668). Indeed, imports of the stone into Britain were sufficiently great during Elizabethan and Caroline times to make it worthwhile levying an import tax of one shilling for every pound weight of spines (Pickering 1763:379). Sir John Hill (1759) was still prescribing the stone in the mid-eighteenth century, although by now perfectly aware of its true nature as a fossil echinoid spine (following the work of Agostino Scilla 1670, 1724; see below 3.2). He believed that its power came from the fact that it was a "sparry" (calcareous) material, and explained its modus operandi (Hill 1759:35) in that if the:

"solid substance is given in powder, its weight carries it too fast thro' the bowels: but in the state wherein it is suspended in water, it is not liable to that objection; it passes principally by the kidneys, and as like things attract like, it brings away small stones with it."

Hill's contemporary, Robert Brookes (1763:326) had a slightly different explanation for the action of both the Jew's Stone and the Lynx Stone. In powdered form, they:

"may unite with the salts in the fluids of a human body, and by that means render them unfit for passing through the pores of the skin; and then it is no wonder they should rush toward the kidneys, and seek for an exit that way, and afterwards be excreted in the form of large gravel."

An interesting side avenue to this story involves the lore of the Jew's Stone in the Middle East. Avicenna (980-1037) referred to Lapis Judaicus in the second volume of his monumental Persian medical treatise, "Liber Canonis", suggesting that it be used for urinary and intestinal problems (Avicenna 1964). Moses Maimonides (1135-1204) expanded the virtues of the stone to the production of antivenin plasters, as follows (Maimonides 1211 in Muntner 1966:14):

"To the simple remedies which draw out any poison from the organism when placed on the bitten spot, belong the following: mentastrum, Ocimum basilicum, crocodile fat of the scincus officinalis variety, pigeon excrement, duck excrement, sulphur, Ferula asafoetida (laserpitium), goat dung, green bdellium of Balsamodendron mukul, kitchen salt, all kinds of onion, lapis judaicus. Take the one at hand, crush and knead with honey in the form of a plaster to be applied to the wound after it has been sucked out by mouth or cupping glass, to draw out the remaining poison."

Although the written record of Jew's Stones in Middle Eastern medicine seems to cease with their mention in the medical compendium of Ibn Al-Baytar (1179-1248)(Ibn Al-Baytar 1874 II:5; Anataki 1935), it has recently been shown that they were used extensively throughout mediaeval Levant (Lev & Dolev 2002; Lev 2002, 2003), especially in respect of kidney stones and snake bite. Indeed, they continue to be sold as medicaments in certain markets and bazaars of Jordan, Israel and Pakistan (Lev & Amar 2000, 2002; Lev & Dolev 2002; Ali & Mhadihassan 1984).

Contemporary Jew's Stones survive in the medical drawers of Sir Hans Sloane described above (2.6; Fig. 15). In terms of provenance, spines of Balanocidaris glandifera sold for medicinal use in Mediaeval and Renaissance times are most likely to have come from the Mount Hermon district of what is now southern Lebanon. Mount Hermon is a ridge forming the highest ground in the Middle East (2815 m) and part of the Anti-Lebanon range along the Syria-Lebanon border. Geologically, it is a partially fault-bounded outlier of Late Jurassic rocks whose stratigraphical position has been a matter of considerable debate. Fraas (1878) identified the "Glandarien-zone", named after the echinoid spines, as being of Cenomanian age. Blanckenhorn (1890) modified the name to the "Glandarienkalk", and subsequent descriptions of coral, brachiopod and bivalve faunas established the beds as being Late Jurassic in age (Felix 1904; Krumbeck 1905; Heybroek 1942:314 - "Calcaires à

Cidaris glandaria"), and perhaps Kimmeridgian. The beds are now generally accepted to be Upper Oxfordian in age (Zeev Lewy, written communication 2005). A sequence of at least 10m of hard brownish-grey, compact limestones outcrops along the southern flanks of Mount Hermon, yielding a diverse invertebrate fauna, including echinoids.

3.2 Maltese Folklore and identification as fossil echinoids

Much of the fossil lore of Malta revolves around the very strong influence of the Pauline cult. The Apostle Paul was shipwrecked on the island in 60 AD (Buhagiar 1993) on the way to face trial before Caesar in Rome (Acts 25 to Acts 28). After being caught in a 14-day long storm, the ship carrying Paul together with another 275 souls foundered on a sandbar. They made it to the beach by clinging to debris from the broken vessel. Paul then had his famous encounter with the snake in the woodpile. Whilst collecting fuel for the fire, he was bitten and (Acts 28:3-6, NIV):

"When the islanders saw the snake hanging from his hand they said to each other, "This man must be a murderer; for though he escaped from the sea, Justice has not allowed him to live." But Paul shook the snake off into the fire and suffered no ill effects. The people expected him to swell up or suddenly fall dead, but after waiting a long time and seeing nothing unusual happen to him, they changed their minds and said he was a god."

Local embellishment of the Biblical account has it that Paul's action rid the island of all venomous snakes and other poisonous creatures. Furthermore, the fervency and erudition of his preaching converted the islanders to Christianity. Legend has it that his words were so forceful that his tongue was able to penetrate solid rock, leaving an image of itself behind. This is the account given for the abundant lamnid and Carcharocles megalodon shark's teeth in the Miocene deposits on the island. Just one of a series of parts of his anatomy with which Saint Paul is believed to have endowed Malta as reminders of his miracle working and life changing encounter with the islanders, there were also representations of his breasts (Mammelle di San Paolo; Zammit Maempel 1989:22; Boccone

1674:297) – actually the interambulacral plates of *Stylocidaris melitensis* Wright 1855.

Legend has it that St. Paul made his home at a cave in Rabat, now commemorated on the site by St. Paul's Grotto, Church and Museum (Zammit Maempel 1990). Pulverised rock hewn from this cavern was shaped into discs or 'medals' of "Terra Melitensis" – "Maltese Earth" – believed to be imbued with power as an antivenin. The practice of stamping the medals with various seals was a means of indicating authenticity of provenance by the Knights of Malta (Zammit Maempel 1990; Thomson 1932). The discs thus became known as "Terra sigillata" – "sealed earths". The seals themselves often portray Saint Paul holding a staff about which a snake is entwined.

On March 28th 1566, the Augustinian monk, Padre Spirito Pelo Angusciola was invited to speak following the laying of the foundation stone of Valletta. In his sermon, he referred to numerous "Vestigie di San Paolo" embedded in Maltese rocks. Amongst these, he alluded to the "Bastoncino ("stick" or "Baculum") di San Paolo" (Ciantar 1772; Zammit Maempel 1989:22) of local lore, referring to the staff mentioned above, and sported by the apostle in various illustrations and seals. Further brief mention is made by later authors, notably Boccone (1674:279), Giorgi (1730:269) and Ciantar (1772:442).

Agostino Scilla (1629-1700) appears to have developed an appreciation of the true nature of 'formed stones' as the petrified remains of once living organisms completely independently of his predecessor, Nicolas Steno (Ellenberger 1996:242). Scilla figures a representative specimen of "Hystrix spinus lapidescentes" (petrified spine of the sea hedgehog) in his seminal work, "La Vana Speculazione Disingannata dal Senso" (Scilla 1670; translated into Latin after Scilla's death as "De Corporibus Marinis Lapidescentibus"; Scilla 1724 and subsequent printings; Accordi 1978). He argues persuasively that, like other fossils from Maltese rocks, it represents the spine of a once living sea urchin, stating further that it is commonly known on Malta as "Baculi S. Pauli" (see also Parkinson 1833, volume 3: 39, pl.4 fig. 5)(Fig. 18). Scilla sums up his discussion as follows (Cochrane 1987:563):

To conclude, all these considerations, together with the evidence given above, oblige me to believe that the shellfish, sea urchins and other echinodermata, teeth (which are called glossopetrae), vertebrae, corals, sponges, crabs, spatangina, ad turbinidae, along with many other objects that some have judged to be generated out of pure stone and tricks of nature, used to be not only animals and bodies of that species, but bodies and animals quite appropriate to the sea, which arrived by some accident within the earth with the matter they contained, and which we now see raised up in hills and mountains, either of sand and gravel or of marl, tuff, or hard stone.

The figure is of an isolated spine of the cidaroid Stylocidaris melitensis (Wright 1855). A similar figure and identity is given by Parkinson (1833:40, pl. 4 fig. 5). Wright originally described the species as "Cidaris Miletensis" [sic] from specimens supplied from "Bed no 1, the Gozo Marble" (Wright 1855:8) Malta by the Earl Ducie, and referring to an earlier manuscript description by Edward Forbes. Gregory (1891:587) later commented that it is common in the Upper Coralline Limestone, and extended its geographical range considerably. The spines of Stylocidaris are long (certainly over 40 mm) and slender (around 4 mm in diameter at the widest point of the spine). They are ornamented by finely denticulated longitudinal ridges. This contrasts with spines of Cidaris avenionensis Desmoulins, 1837, described by Gregory (1891:587) from the Globigerina Limestone of Malta, and those of C. adamsi Wright, 1855, in which the denticles are much coarser and thorn-like in appearance, as in Scilla (1670 pl. 24 figs II, III) (see Fig. 18).

4. Toad Stones

4.1 Origins of the Toad Stone

Like many of the fossils cited by ancient writers, the Toad Stone has a complex etymological history. The earliest reference to what may be this stone is that of Pliny ("Historia Naturalis", 37: 55, 149) who mentions the Batrachites or "Frog Stone" which originated in Coptos. The name was so given because "one variety has a colour like that of a frog, a second is similar and also has veins, while a third is red and mixed with black." Rather unusually, no medicinal or folklore information is given by Pliny for the stone.




Fig. 18: Reproduction of Plate 24 from Scilla (1724); Fig. III shows a spine of *Stylocidaris melitensis*, identified by Scilla as an example of "Baculi S. Pauli" - "St Paul's stick".

The slightly later "Kyranides", a text from the second century Hellenistic school, is an alphabetically arranged compilation of magical and medical items. Believed to have been written by Harpocration of Alexandria and Kyranos, King of Persia, it was translated into Latin by Gerard of Cremona (1114-1187), the same student of Arabic who translated the works of Avicenna cited in the section above on Lapis Judaicus. One item in this treatise reads as follows (Evans 1922:19):

"The earth toad, called saccos, whose breath is poisonous, has a stone in the marrow of its head. If you take it when the moon is waning, put it in a linen cloth for forty days, and then cut it from the cloth and take the stone, you will have a powerful amulet. Hung at the girdle, it cures dropsy and the spleen as I myself have proved."

The interesting point here is the reference to the stone in the 'marrow of its head', a theme reiterated many times in subsequent publications and even referred to by William Shakespeare in "As You Like It" (the soliloquoy of Duke Frederick in ii. I, 13), first printed in 1623:

"The toad, ugly and venomous, Wears yet a precious jewel in his head." Many stones were believed to have been engendered in the bodies of living organisms, some of which can be identified geologically, but most of which are obscure. For example, there are the Hyaenia (Hyaena Stone), Chelidonius (Swallow Stone), Chelonites (Tortoise Stone), Alectorius (Capon Stone; Duffin 2007), Saurites (from the stomach of a green lizard), Corvina (Crow Stone), Doriatides (Cat Stone), Limaceus (Snail Stone), Leucophthalmus (Wolf Stone), Quirinus (Hoopooe Stone), Vulturis (Vulture Stone), Kenne (Stag's Tears), Panteros (Panther Stone) and the Draconites (Dragon Stone).

Many of these stones were identified on the basis of their resemblance in some way to the animal concerned (such as the colouration in Pliny's batrachites), and their usefulness to man was often based upon sympathetic magic. Hence the theme which emerges so often in folklore references to frogs and toads - that of warning of, protection against or cure of poisoning. Amphibians, of course, secrete a wide range of toxins from specialized dermal parotid glands located on the back. Some of these toxins, such as those produced by Poison Arrow Frogs (Dendrobates spp.), have been exploited in medicine. One school of thought suggests that hallucinogenic amphibian toxins might account for the extensive use of toads in witchcraft during the Middle Ages. European toads belonging to the genus Bufo are known to produce a range of peptides including the poisons Bufotenine (5hydroxydimethyltryptamine), and cardioactive steroids called bufogenins and bufodienolides (Lyttle et al. 1996; Lazarus & Attila 1993).

Returning to the Kyranides, this theme is brought out in the description of the amuletic properties of the stone (Waegemen 1987:169):

Engrave a hawk in the frog-stone and a frog at its feet, and enclose a frog's tongue and a rootlet of the plant and the top of the tongue of the bird and give it to wear after setting. It stops every haemorrhage, and it cures those who suffer from haemorrhoids and persons with jaundice. It also works for those who vomit blood and for the women with haemorrhages of the womb. It also calms down the bad temper of enemies, especially if the hairs of the seal are enclosed underneath. The amulet also protects against venomous animals. And that stone has more divine activities about which I am yet to speak. Alexander Neckam (1157-1215), foster brother to Richard I (Richard the Lionheart) alluded to the nature of the stone in his "De Laudibus Divinae Sapientiae" in writing (Evans 1922:62):

This commands the toad to be of service to us, The stone which the 'cell' of the head nurtures drives away poisons. Because serpents are said to form this stone

Which lays claim to great virtue.

4.2 Identity of the Toad Stone

Albertus Magnus (circa 1262) identifies two stones coming from the heads of toads, one gravish white and the other black. He states (Wyckoff 1967:76) that "If it is extracted while the toad is still alive and quivering, it has in the middle, as it were, a blue eye". This implies that, as early as the midthirteenth century, the objects commonly referred to as toad stones were the crushing teeth of durophagous Mesozoic fishes such as the semionotiform Lepidotes (Figs 19a,b), and perhaps also pycnodonts. Indeed, Mercati (1719) even figured some "Pietro di Rospo" with enclosing matrix (Fig. 20). The "little eye" here is the low cusp which occupies a central position on the crown. Many authors refer to this feature; Thomas of Cantimpré (1201-1272) feared that if the stone "be taken from a toad that has been some time dead, the poison of the creature will have already destroyed this little eye and spoiled the stone" (Kunz 1915:164). Pomet (1737:20) describes the structure of the stone in more detail:

There are commonly two sorts, to wit, the round and the long: The round Toad stone is of the shape of a small bonnett, round Circumference, hollow below, convex above, and very smooth, about half an inch broad at the bottom, some of them are of a deep grey inclining to blue; and there are others of a reddish colour; but both sorts are usually of a much lighter colour at their bottoms. The long Toad-Stone is most frequently of an inch long, and above four or five lines thick, hollowed like a Trough on one side, and of a convex Figure on the other. Some of those are of a deeper, and some of alighter grey, marked with some reddish spots, and smooth as the round.

This conforms to the figures of toad stones given by Gesner (1565a) and Worm (1655) and repro-

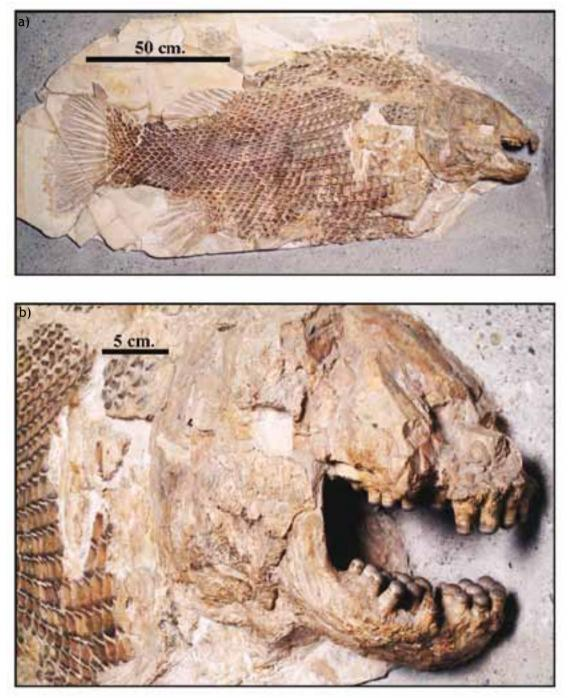


Fig. 19: *Lepidotes maximus* Wagner, 1863 (SMF P 325) from the Plattenkalk (Tithonian, Late Jurassic) of Langenaltheim, Germany (photographed by, and reproduced with the kind permission of the Forschungsinstitut Senckenberg, Frankfurt/Main). a) whole specimen in right lateral view; b) dental battery.

LIBRO VIGESIMO QVARTO. 577 TIET RA DI ROSPO.



Delle Porofe. Cap. XXIV.

Fig. 20: "Pietra di Rospo" from Imperato (1672).

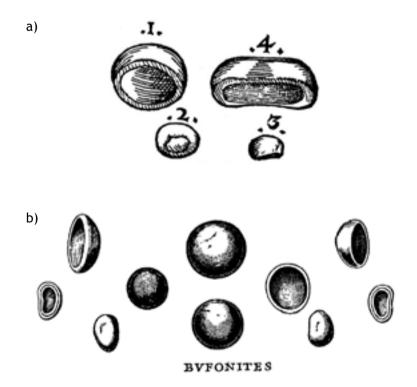


Fig. 21: Toadstones as figured a) by Gesner (1565), after Adams (1938 fig. 40); b) by Mercati (1719), after Kunz (1915:163).



Fig. 22: Isolated tooth of *Lepidotes mantelli* (Agassiz 1833-1843) from the Cretaceous of the Peninsula de Setùbal, Lisbonne, Portugal (MnhnL QE150, Duffin collection).

duced in Figure 21. This identification has been confirmed by earlier authors (e.g. Lankester 1920). The range of colours exhibited by a single specimen can be clearly seen in Mnhnl QE150, an isolated tooth of *Lepidotes mantelli* (Agassiz 1833-1837) from the Cretaceous of Portugal (Fig. 22).


"The Noble Lyfe & Natures of Man of Bestes Serpentys Fowles and Fishes" (circa 1521; Hudson 1954) emphasises the poisonous nature of the toad and its natural antipathy to spiders. The volume indicates that, if the stone is extracted from a dead toad, the "eye" dims and all effectiveness is lost (Fig. 23).

In a separate publication, Albertus Magnus (*De Animalibus*) described the toad which supposedly yielded the stone as (Scanlan 1987:428) "a brown species of toad, very large in size and sometimes attaining a cubit in size. It lives in warm countries and at times is accustomed to carrying its offspring on its back". The description obviously refers to the Midwife Toad (*Alytes obstetricans*), an inhabitant of Western Europe, renowned for the male carrying the fertilised eggs on its back until the tadpoles emerge (Duffin 2003).

The earliest author to identify Toad Stones as being derived from fishes appears to be Scilla (1670, 1724). Palatal teeth of semionotiforms from Maltese limestones are often referred to in the literature as "Serpents' eyes" ("Occhi di Serpe"). Scilla (1724) noted the resemblance of the Maltese specimens to crushing teeth of the Atlantic Wolf Fish, Anarhichas lupus Linnaeus, 1758, and figured examples of the fossils next to prepared jaws of the extant fish (Scilla 1724, pl. II; Fig. 24). The Wolf Fish is the largest (up to 2m long) of the living blennies (in the perciform acanthopterygian Family Anarhichadidae), which is fished in cold, deep waters where it employs its crushing dentition as a benthonic predator of echinoderms, crustaceans and bivalves. The woodcut of Gesner (1699; Fig. 25a) illustrating the fish is somewhat stylised (it is actually a perch; compare with Fig. 25b). It is worth noting that Scilla's original material (specimens and drawing for the plates) were purchased by John Woodward (1665-1728) and are now held in the Sedgwick Museum at Cambridge University (Price 1989). One rather humorous specimen in the collection consists of two Occhi di Serpe mounted on a block which has been fashioned into the head of a snake (Fig. 26).

4.3 Procurement of the Toad Stone

Toad Stone extraction was apparently a hazardous business with success not fully guaranteed. Many authorities outline the collection of the stone from a living toad; Topsell (1658:727) describes it thus: Ofborar. ca. rui.



Oraris a maner of a tode that this fione is goten out the whyle that this fione is goten out the whyle that the tode dothe lpue, than hathe the flo nem hpmfelfe a fpgure of an ipe / but if it betaken out whan the tode is ded than hathe the venpm taken awape that ipe and enpapred the flome This tode / whan that it is flered or mened thane fwellechit of his owne venpm or popfon. And they feght againft the

fppders and the tode is out ecomen of the fpp der becaule the fpider fingeth hpm alwap and that he can nat gete the fippder / he fwellethfor anger that he burftech / and the bpt of this code is to venpmous that us nat hightelp to be holpen or cured and with reive the to fapp / I thep map nat for the bright nes of the fore wapes or pathes / and where the people trede, all other map natimell the blofform of y vpncs formtopme thep be a endpte of legth of the for be manp in fpapne. But the Art (as they term it) is in taking of it out, for they say it must be taken out of the head alive, before the Toad be dead, with a piece of cloth of the colour of red Scarlet, wherewithal they are much delighted, so that while they stretch out themselves as it were in sport upon that cloth, they cast out the stone of their head, but instantly they sup it up again, unlesse it be taken from them through some secret hole in the said cloth, whereby it falleth into a cistern or vessel of water, into the which the Toad dareth not enter, by reason of the coldnesse of the water.

This process is beautifully illustrated by a woodcut in De Cuba's (1473) "Hortus Santitatis" (Figure 27). It should be said that De Boodt (1609) tested this means of procurement of the stone when, as a boy, he sat an old toad on a red cloth as specified, and watched the creature all night. No stone was ejected, however, and "I became convinced all the tales concerning this stone were merely fond imaginings" (Kunz 1915:162).

The collection of the stone did not apparently always require the participation of a living toad. Lupton (1627) describes the following approach:

Put a great or overgrowne Tode, (first brused in divers places) into an Earthen pot, and put the same in an Ants hillocke, and cover the same with Earth, which Toade at length the Ants will eate: So that the bones of the Toade and stone will be left in the Pot, which Mizaldus and many other (as hee saith) hath oftentimes proved.

Fig. 23: Woodcut and text entry for Borax, the Toad, in "The Noble Lyfe & Natures of Man of Bestes Serpentys Fowles and Fishes" (Hudson 1954:23). The text reads as follows: Borax is a maner of tode that hathe a stone in his hede, & whan this stone is goten out the whyie that the tode dothe love than hathe the stone in hymselfe a fygure of an iye, but if it be taken out whan the tode is ded than hathe the venym taken awaye that iye and enpayred the stone. This tode whan that is stered or meued than swelleth it of his owne venym or poyson. And they feght against the spyders and the tode is overcomen of the spyder because the spyder stingeth hym always and that he can nat gere the spyder, he swelleth for anger that he bursteth, and the byt of this tode is so venymous that it is nat lightely to be holpen or cured and with rewe ther be slayn, & they may nat se the brightnes of the sonne, and be night they come to be in the fore ways or pathes, and where the people trede, also they may nat smell the blossom of ye vynes somtyme they be a cubyte of length, of these be many in spayne.




Fig. 24: Teeth of the extant Atlantic Wolf Fish, *Anarhichas lupus* Linnaeus, 1758. reproduced from Scilla (1724, pl. II).



Fig. 25: The extant Atlantic Wolf Fish, *Anarhichas lupus* Linnaeus, 1758. a) as figured by Gesner (1699), b) line diagram drawn from a photograph of an entire fish (original).




Fig. 26: Two "Occhi di Serpe" mounted on a block fashioned into the form of a snake's head (John Woodward collection, Sedgwick Museum, Cambridge).



Fig. 27: The collection of the Toad Stone from the "Hortus Sanitatis" (1473) after Adams (1938 fig. 14).

4.4 Medicinal uses of the Toad Stone

Returning to the medical uses of the Toad Stone, Albertus Magnus (c. 1276) indicates that "if swallowed this is said to cleanse the bowels of filth and excrements" (Wyckoff 1967:76). The swallowing of a fossil fish tooth is no mean feat, but the advantage of this particular medicine is that it could be recycled and used over and over again. In the same volume, Albertus Magnus describes a second Toad Stone under the name of "Nusae", again with two varieties (Wykoff 1967:108): "One is whitish, as if milk were mingled with blood and the other is black, and sometimes has inside it a figure of a toad with feet outstretched before and behind". This last statement suggests either that there may have been some fanciful interpretations of the colour patterns on the teeth, or that an industry of forgery had sprung up, embellishing natural stones in order to validate their provenance and, presumably, command a higher price. Albert says further that "if both stones are shut up together in the presence of poison, they burn the hand of anyone who touches them" (Wyckoff 1967:108).

Heather (1931:223) notes that an old, pre-Reformation woman known as the Witch of Aldie:

"had in her possession a stone, about the size of a pigeon's egg, which was obtained from the head of a toad. This stone had the miraculous power of healing all sorts of venomous bites and sores upon the human body. The surface of it, previous to being used, was as smooth as glass, but after having been put into boiling water, it became rough as a sandstone. It was then applied to the diseased part and a cure followed. It was called the "Tode's Stone".

By the late 15th century, Toad Stones were being set in rings, as the advice of the Peterborough Lapidary is that "he is god for venym, & he most be set in fine gold", while the Sloane Lapidary suggests "It is good for verchue being borne, and in encreaseth a mans goods. This stone shall sitt in silver". Nicols (1652:158) comments that:

"Some are no bigger then the nail of the hand and these by jewellers are taken for the true Toad-stones. It is reported of it that it is good against poyson if it be worn so as it may touch the skin, and that if poyson be present it will sweate, and that if any inflations procured by venemous creatures be touched with it, it will cure them."

Certainly, numerous rings containing Toad Stones have survived to the present day (e.g. Gregorová 2006:26). For example, BM MLA. AF 1023 (Tait 1986:210, fig. 510; Kieckhefer 1990:103-4; Dalton 1912:142, pl. XV) is a beautiful fourteenth century Italian ring which bears, in addition to the Toad Stone bezel, an inscription around the hoop to increase its efficacy. At least 22 other specimens have been traced in Museum collections and will be described in a future publication (Duffin, in preparation), and some are illustrated in Figure 28. 12 unmounted specimens formed part of the Cheapside Hoard, discovered at the beginning of the twentieth century during building works in the City of London. Furthermore, the old collections of the Stuttgart Naturalien Cabinett contain a group of 9 specimens of Toad Stone, some of which have had their crowns polished and their bases cleaned and cut flat, as if being made ready for mounting in jewellery (SMNS AS 2844; Fig. 29). Indeed, Warth (1974:46) notes that Krötenstein and Batrachoides, synonyms of the Toad Stone, were recorded in Adam Ulrich Schmidlin's (1670) and a later (1700)



Fig. 28: Toadstone rings in the British Museum (Department of Mediaeval and Later Antiquities). Specimen numbers are indicated.

incomplete inventory of the cabinets of the Dukes of Württemberg, deposited in the Stuttgart collections in the 17th and 18th centuries. Many of the specimens cited above can be allocated to the large semionotiform *Lepidotes maximus* Wagner, 1863, known from complete specimens measuring up to 1.8m in length from the Tithonian (Late Jurassic) Plattenkalk of Langenaltheim (Weitzel 1930; Fig. 19). One specimen in the top right hand corner of Figure 29 is particularly interesting. While all of the other specimens have a circular outline, this particular specimen is somewhat oblate. Furthermore, although the remainder of the Toad Stones show considerable colour variation, that particular specimen is a distinctive grey and has a matt, rather than a lustrous finish. The specimen in question is a fake, carved from soapstone (steatite) so as to closely resemble true Bufonites (Böttcher and Schmidt, written communication).

The stone's reaction to the presence of poison is consistently referred to. Batman (1582:263) notes that "in presence of venimme, the stone warmeth and burneth his finger that toucheth him". Alternatively, it might change colour (Topsell 1658) or sweat (Jonstonus 1657).

It was deemed efficacious against the bites of serpents and "creeping worms" (Batman 1582:263), spiders, wasps and rats (Lupton 1627, Book 1:10), but was also useful against any poisons that might






Fig. 29: Toadstone specimens in the collections of the Staatliches Museum für Naturkunde in Stuttgart (SMNS AS 2844).

be developing inside the body as a consequence of the imbalance of the humours. Taken internally, it "rolls about the Bowels, and drives out every poisonous Quality that is lodg'd in the Intestines; and then passes thro' the Fundament and is preserved" (Leonardus 1502, 1750:77). In this way, it was able to dispel the poisons associated with malignant tumours, biliousness, Erisipelas (a superficial dermal infection resulting in blockage of lymphatic vessels and caused by streptococcal and Staphylococcus aureus infections), apostems (deep abscesses), Bubonic Plague, carbuncles, sores (Jonstonus 1657), malaria (Quartain fevers; Lémery 1714), fevers (Leonardus 1502, 1750), Labour pains (Bacon 1628), fits, scrofula, bowel problems ("gripings and pains of the belly and small guts"; Topsell 1658:727), diarrhoea (Lémery 1714), bladder stones and epilepsy (Topsell 1658), as well as being able to protect from witchcraft against cattle, children and pregnant mothers (Jonstonus 1657; Scott 1802).

5. Amber

5.1 Origins

Amber is fossilised resin. Although a wide range of amber deposits, both in terms of geological age and geographical distribution are now known, the source of the bulk of the amber used in Europe from classical times through to the nineteenth century is the Baltic area. Eocene in age, this amber is generally agreed to have been produced by the conifer Pinus succinifera, although certain characteristics of the infrared spectra of the fossil resin have given rise to suggestions that araucarians and cedars might also have potentially been resin suppliers (Weitschat & Wichard 1998). Resin falling on the floor of an amber coniferous forest, which may have covered a vast area of north west Europe, was eroded and redeposited, occasionally through several sedimentary cycles, becoming incorporated into the Eocene "Blue Earth" of the Samland peninsula, Ukrainian marine glauconitic sands of Oligocene age, and Pleistocene glacial tills ranging from England in the west to Russia in the east.

The amber deposits of the Samland Peninsula in the Kaliningrad district of Russia are the largest in the world and supplied the needs of Europe for millennia. Amber has long commanded considerable awe because of its anomalous properties, intrinsic beauty and the wealth of fossil inclusions the organic gem sometimes contains (Fig. 30). It has been possible to reconstruct Roman trade routes from amber artifacts (Spekke 1976); these and later examples of worked amber have proved to be important cultural and archaeological records of the inhabitants of north-west Europe. A complex industry of amber extraction from the Blue Earth and collection of material washed onto the foreshore by storm reworking of offshore deposits took place throughout Mediaeval and Renaissance times and into the modern era (Hartmann 1677; Ley 1951). The discovery of these rich accumulations of amber spawned numerous folklore myths accounting for the origin of the stone, particularly in Lithuania and Estonia (Rice 1980). The Greeks and Romans, with whom there was a thriving trade for amber during classical times, also have a wide diversity of mythical explanations for the origins of amber, closely linked to the complex mythologies of the gods and their various dealings with mankind (Haddow 1891).

5.2 Medicinal use

Classical authors all identified amber by its distinctive hue, while noting a certain variability in colour, and its ability to attract small objects to itself when rubbed with a cloth, producing static electricity. Citation of this diagnostic character was commonly repeated by later authors. As we have seen in the discussion of Lyngurium above, the identity of particular geological materials cannot always be made with confidence from older, especially classical texts. Amber is commonly conflated with Lyngurium, but the Latin "succinum " and Greek "electron" usually clearly refer to amber when used in medicinal recipes. Dioscorides confused the sap of the black poplar with amber in his entry on "aigeiros" in reference to the Greek myth of amber's origin as the tears of the Heliades, but later authors usually made a clear distinction between the two. For further discussion on the etymological problems surrounding amber, see Riddle (1964, 1973).



Fig. 30: Specimen of Baltic Amber with an inclusion (MnhnL PAG032).

The incorporation of amber into various medicines, often mixed with a range of herbs, minerals, organic gems and 'waters' persisted right up to the nineteenth century. The earliest reference to the medicinal use of amber that I have come across is that of Pliny (Ball 1950:134, 135). He remarks (Pliny, "Historia Naturalis" 37, 11) that:

Even today, the country women of Lombardy and those along the Po wear necklaces and collars of amber beads, mainly to adorn themselves, but in part also for their own health; for they believe that it prevents the inflammation of the tonsils and other diseases of the throat and the pharynx; for the people of that region are subject to goiter, about the fleshy parts of the throat, caused by the local water which breeds the disease. (37, XI)

It is, however, true that a necklace of amber beads worn about the necks of little babies is a great protection against secret poisons and a countercharm against witchcraft and sorcery. Callistratus says that such necklaces are good for all ages, to preserve the wearer from fantastic illusions and fears that drive one out of his senses: further, amber, whether taken in drink or hung about one, cures strangury..... He says of this yellow amber that if it be worn as a collar about the neck it cures fevers and heals diseases of the mouth, throat and jaws and, powdered and mixed with honey and oil of roses, it is an excellent remedy for diseases of the ears. Compounded with the best Attic honey, it is an excellent eye salve improving dim sight; and pulverized and taken alone as a medicament, or drunk in water with mastic it is an excellent remedy for all diseases of the stomach. (37, XII)

The wearing of amber in an amuletic capacity is still done today. Hildburgh (1908:208-9) recorded the use of necklaces of amber beads in Belgian villages, particularly around Ostend as a teething aid. Similar amulets are known from Spain, where popular belief is that the amber beads, which are usually faceted, only have to be worn to be effective, and that there is no need for the child to bite on them (Hildburgh 1906:465). In Ireland, an inscribed amber bead was used as an amulet at childbirth and to cure diseases of the eye, whilst a Lowestoft fisherman carried a piece of crude amber as an anti-rheumatic charm (Ettlinger 1939:155). Gardner (1942:98) records the contemporary sale of amber beads and necklaces in England specifically for the cure of croup, whooping-cough and asthma. Widespread belief in the Evil Eve, particularly throughout the Mediterranean area but also further afield means that the supposed apotropaic virtues of amber, outlined above by Pliny, are quite firmly entrenched in local folklore. According to Wallis Budge (1930:308), "A model of the phallus made of amber was regarded as a most powerful protection against the Evil Eye and any and every attack of evil spirits". Indeed, phallic charms of any material are still referred to as 'ambers' in certain areas of Serbia (Vukanovic 1981:43-44). A complex amulet from Toledo (Spain) containing 13 beads (a number which may ascribe greater apotropaic powers to the necklace) of agate, steatite, milky glass, jasper, and opaque amber is described by Hildburgh (1951:446). The necklace was designed to hang between the breasts in order to ease lactation.

Galen (129-200 AD) recommended working filings of amber into a lozenge with other ingredients as follows (Kühn 1965:86; Riddle 1973:7):

Clean fleawort plant 45 drachmae, Illyrian iris, mastic, filings of amber, saffron, of separate ones, 30 drachmae, opium 15 drachmae. [Put] the beatened flea-wort plant in warm water for soaking and when this is viscous and gluey, it shall be put in water [again]. Force out to a liquid. Prepare the medicament with this. Shape this into a lozenge. Give three obols [0.7 g] when one is going to sleep.

Galen prescribed these lozenges for a range of respiratory and digestive ailments, particularly, "hemoptysis, coughing both protracted and fresh, consumption, spitting up of humors, suppuration, suffering in the bowels, dysentery, and flatulency" (Kühn 1965:86; Riddle 1973:7). The Neapolitan Lozenge, containing amber filings mixed with, once again, Spanish opium, mastic, Illyrian iris, saffron, mandragora etc., was prescribed by him for a similar range of diseases, plus rheumatism (Kühn 1965:87). He gives further prescriptions containing amber against consumption and flatulency (Kühn 1965:94) and diseases of the mouth (Kühn 1965:138; Riddle 1973:7). Galen's recipes for lozenges containing amber were later repeated by the Pergamum physician Oribasios (born circa 325 AD) and prescribed in the treatment of haemoptysis, dysentery, stomach disorders, consumption, coughing, suppuration, and running of the bladder (Riddle 1973:9).

Riddle (1973:7) notes that amber was recommended by Rufus of Ephesus, a little known contemporary of Galen, as being amongst the "approved" drugs of Aetios of Amida. Arataeus of Cappadocia (2nd century AD) lists amber tablets as being "compound medicines of tried efficacy" against the bringing up of blood in the second book of his "Therapeutics of Acute Diseases" (Adams 1856:426). He is convinced that medicines, such as the amber lozenges, which are taken internally are much more effective than external applications as they "come nearest the injured parts", working either by constricting the blood vessels ("passages of the flux"), coagulating the blood or closing the outlets (Adams 1856:424). Staunching blood flow in any of these ways was thought to be necessary because "blood is the food of all parts, the heat of all parts, and the colour of all parts" (Adams 1856:422). Similar applications were also proposed by Caelius Aurelianus (circa 430 AD) (Riddle 1973:9).

The Gallo-Roman Marcellus Empiricus compiled a medical treatise combining elements of Celtic medicine, superstition and traditional knowledge around 410 AD (Riddle 1973:9). In a rather unusual reduction of application, he recommends the lozenges described by Galen for assuaging bleeding only. For colic he suggests that "you pulverize amber and out of its powder you take two measures to be drunk in lukewarm water for three days" (Book 29, 32; Riddle 1973:9; Niedermann 1968:512). He also proposes the use of amber in a drink used to treat the "stone". Here, amber was mixed with Italian catnip, Seselis, Pepper, Saxifrage, Rock-Parsley, Cyperos and Ginger. If taken as directed, the cordial supposedly condensed the stone, allowing it to be freely voided in the urine (26, 114; Riddle 1973:9; Niedermann 1968:450; see also 26, 17 - Niedermann 1968:430). For the treatment of goitre, he recommends that "true amber" (succinum verum) be placed in a pot and heated to boiling so that it is reduced to half its volume. The residue was then burnt and the ashes used (26, 114; Riddle 1973:9; Niedermann 1968:450). "True amber" was also used in the treatment of heart palpitations by placing it in boiling water and then drinking the solution over a period of three days (21, 15; Riddle 1973:9; Niedermann 1968:377).

In terms of its medicinal value, Albertus Magnus (circa 1262) commends burning amber in order to

drive away serpents, wearing it to help maintain chastity, and using it to ease difficulties during childbirth. There is considerable overlap in this list with the mediaeval uses of jet (Gagates). The advice given by Magnus is reiterated in a medical compendium by Matteo Silvatico (1480, cap. 488), the famous doctor of the Salerno School (circa 1285-1342).

A manuscript entitled "Liber de Diversis Medicinis" ("Book of Diverse Medicines"), dating from around 1450, commends the use of amber for the "mormaile" – an inflamed sore on the leg. The recipe proceeds as follows (Ogden 1938:58):

tak rib [ribwort plantain], germaunder, herbe yue, smalache [smallage - ?*Apium graveolens*], hayrefe, jubarbe, celidon [greater celandine], of ilkan [each] euen a pounde, of jus of littill morell [Nightshade] halfe a pound, of yolkes and whittes of thre egges, floure of whete, schepe talghe [sheep fat] that may suffice. Sethe [boil] al togedir: ambre orientale, a peny weghte, of mastik [resin from the mastic tree – *Pistacia lentiscus*], orbane [gum-lac, a variety of lac produced by a scale insect], arnement [vitriol, a sulphate, probably of iron], ij peny weghte.

Camillus Leonardus (1502; 1750:226) notes that inhaling the fumes of burnt amber cures epilepsy, whilst "If laid on the left Breast of a Wife when she is asleep, it makes her confess all her evil Deeds". It supposedly also "fastens teeth that are loosened" and has the remarkable property of being able to identify an adulterous spouse:

If we would discover whether a Woman has been corrupted, let it be laid in Water for three days, and then shewn to her, and if she is guilty, it will immediately force her to make water.

Following a long discussion on the origins of amber, Agricola (1546) states that (Bandy & Bandy 1955:77), in addition to being used as a replacement for incense as a fumigant for "clearing fetid or contaminated air", burnt in lamps to obtain a brighter and longer-lasting flame, cast onto funeral pyres, and used as an ingredient in ink:

In medicine it has the property of coating and having been drunk stops bleeding no matter where it occurs. It will stop vomiting, flux of the womb, discharge from ulcers, head discharges, and cure tonsillitis and throat irritations. It strengthens the viscera and other parts of the body. Since it is sweet smelling it is good for the heart and will stop heart tremors. The fumes of white amber will drive away epilepsy. So much regarding European amber.

Raynald (1552 Boke 2, folio lxxix) takes up the theme of its beneficial use in childbirth and gynaecological problems in an English translation of Eucharius Roesslin's (1513) "Der schwangeren Frawen -und hebammen Rosen garten". He recommends putting amber on the embers of a dying fire "to sussume the nether places" because the fumes "yelde a goodly savoure, by the which the nether places open theym selfe, and drawe downewarde." In the case of excessive menstrual bleeding, he suggests tying the patient up in a carefully prescribed manner, applying a cupping glass on the untreated ventral abdominal surface, in combination with the insertion of a variety of ingredients into the vagina in order to stem blood flow, as follows (Raynald 1552, Boke 2, folio lxxix):

Fyrst then to stynte and restrayne the outragyous fluxe of flowzes, it shall be very good to bynde the armes strayghte and strongelye, and not the feete or handes, as some unwise men do teache, and then to set a ventose, boxe, or cuppynge glasse with fyre (whyche is called boxinge) under the brestes without any scarafication: laying on also lynnen clothes dipped in vynegre on the belly between the navel and the secretes: conveyinge also into the places soche thynges which have vertue to restrayne blood: as the flower and rynde of pomegranate, amber, terra sigillata, bole armeniacke, sanguis draconis, hematites, the red rose, white frankincense, & galles: al those thinges or as many of them as ye can conveniently gette: beate them into powder in lyke portion, and temper them with red wyne, making of it a plaster, the which so tempred put into a little round bag the quantitie of a mans thombe, the which she shal put into the privie partes.

He goes on to cite the "apothecaries trochiskes", lozenges of amber which should be taken with four or five spoonfuls of Plantain Water and used to treat the same ailments. Culpeper (1651:103) advised midwives to "let her, if she please, purge her body with Pils of Amber", a recipe for which he detailed in his "Pharmacopoeia londinensis" (O'Dowd 2000:189; Culpeper 1661:161): Amber and Mastich of each two drachms, Aloes five drachms, Agarac a drachm and a half, long Birthwort half a drachm with Syrup of Wormwood made into a mass ... it amends the evil state of a woman's body, and strengthen conception, and takes away What hinders it; it gently pugeth choler and flegm, and leaves a binding, strengthening quality behind it.

In cases of prolapse of the uterus ("the falling out of the womb"; Culpeper 1651:105), Culpeper recommends that the midwife "put it in again with a hot cloth, and there 'twil stay as long as a Cat tied to a Pudding" (Culpeper 1651:106). Somewhat extreme measures were then employed in order to ensure against further collapse - "and when you have got it up, let the woman lie with her Legs close together, and for fear she should not, tie them together with a Swathing-band; they should stop it with a Cork, and tie a Bladder over it also". Then, because "the Womb flies from all stinking things", he recommends the midwife to "let her apply stinking things to her Womb, such be Assafoetida, Ovl of Amber, the smoke of her own Hair, being burnt".

Wolveridge (1671:130) recommends oil of amber in posset-ale to "facilitate the birth, drive out the secundine, false conception or dead child", and he also prescribes powdered amber (together with Kermes berries, and red and white coral), in poached egg, to strengthen the early pregnancy and prevent miscarriage (O'Dowd 2000:189).

Bright (1586) listed amber with numerous other ingredients in a "strengthening simple" that prepares and purges "both in respect of the fancy, of the brayne, and affection of the hearte, and the complexion of both, put out of frame by the humour". The cordial comprised (Bright 1586:279):

... borrage, buglosse, the juice of pippins and parmaines, balme, Carduus benedictus, scabions, basill seede, vincois horad, beasar stone, yuorie, pearle saphyre, iacint, corall, amber, limon and citron pile, cinnamon, cloves, wine, suffran, angellica, marygooldes, with a number of like nature, the great providence of God being such that this noble part of the hearte hath more helps and comforts peculiar thereunto then any parte of our body besides.

William Bullein (died 1576), cousin of Ann Bolleyn (the second wife of Henry VIII, executed in 1536),

used amber in conjunction with a range of precious stones for the treatment of poison and a range of other diseases (see also Rice 1980:124). His recipe for "Electuarium de Gemmis" (Bullein 1562: Book 2, fol. x) consisted of white pearls, little pieces of sapphire, jacinth, cornelian, emerald and garnets, reddened coral, amber, shavings of ivory, and thin pieces of gold and silver. These were mixed with a range of herbs, including saffron, cardamom, ginger and cinnamon. In order to render the mixture into a syrup or electuary, the ingredients were then added to honey. This must have been an extremely expensive medicine to produce; it is little wonder that Bullein treated the nobility. He commends the syrup not only as a wide-ranging cure for physical diseases and states of mind, but also as an acceptable perfume (Bullein 1562, Book 2 folio x):

This healeth cold diseases of the brayne, harte, stomake, and the Matrice, it is a medicine proved against the trembling of the harte, fayntyng and sounyng, the weakness of the stomacke, pensifenes, solitarines, kinges and noble men have used this for their comforte, it causeth them to be bolde sprited, the bodie to smell well, and ingender to the face good colour.

He also gives a recipe for "Trochisci di Ambra" (Bullein 1562: part 3, fol. xxxiiii) consisting of powdered amber mixed with powdered harts horn and coral, Gum Arabic, Tragacanth, Mastic, Gum of Laudanum, Acacia, "Hypoquistis" (possibly *Cytinus hypocistis*, a parasitic member of the Rafflesiaceae from the Mediterranean area), powdered Black Poppy, and Pomegranate flowers, all mixed together in the "slimie iuce of fleworte".

Francis Bacon, 1st Viscount St Alban (1561-1626) and famous English essayist, philosopher and statesman, recommended wearing amber beads as follows (Bacon 1824:66):

For corroboration and confortation, take such bodies as are of astringent quality, without manifest cold. I commend bead-amber, which is full of astriction, but yet is unctuous, and not cold; and is conceived to impinguate [fatten] those that wear such beads.

Rice (1980:125) also quotes a prescription from William Salmon (1644-1713) who recommends taking powdered amber in a quarter of a pint of white wine every day for a week in order to treat falling sickness (epilepsy). In the event that this approach was insufficient and further treatment was needed, he apparently suggested "take bits of amber, and in a colsestool put them upon a chafing dish of live charcoal, over which let the patient sit, and receive the fumes."

Nicols (1659:165ff) notes that:

The white odoriferous Amber is esteemed the best for Physick use, and thought to be of great power and force against many diseases, as against the Vertigo and Asthmatick Paroxvsmes, against Catharres, and Arthriticall pains, against diseases of the stomach, and to free it from stuffings and putrefactions, and against diseases of the heart, against plagues, venoms and contagions. The Florentine Physicians are wont to prescribe some few drops of its oyl to be taken in wine for the former purposes. It is used either in powder, or in oyl, or in Troches either in the distempers of men; or of women, either married or unmarriede, either with childe or without, or in the distempers of children.

Wecker (1660) is, again, a rich source of prescriptions which include amber as an active ingredient. The following recipes taken from his "Eighteen Books of Secrets" show that amber was used for a wide range of diseases (Wecker 1660:43, 49, 59, 65, 67, 73):

The so much famed Countess of Kent's Pouder, good against all pestilential Diseases, French Pox, Small Pox, malignant Feavers, melancholy. The dose for a Man is twenty of thirty Grains, according to his Constitution; half the Quantity for a Child dissolved in a liile Sack warmed. Take of Magestracy of Pearls, Crabs eyes prepared, white Amber prepared, Harts-horn, Magestracy of white Corall, of lapis contra yarvum, of each a like quantity; to these add a proportionable quantity of the black tips of the great claws of Crabs; beat all these to a fine poude, and sift them through a very fine sive; to every ounce of this pouder adde a drachme of oriental Bezoar: Make all up in a ball with the jelly of Hartshorn; colour it with Saffron, adding thereto a little Musk and Ambergreece; draw them out into small Troches in the cleer ayre.

Pills excellent for a weak brain, especially for old men, and such as are cold of constitution. Take the best Ambergreece and Amber, of each one dram, Lignum Aloes half a scruple, Cubebs two scruples, with the best Wine make 25 Pill, take two before supper.

For pains of the Stomach, and to procure an Appetite. A spoonful of the powder of Amber must be taken in white Wine, or in broth. I had this from the most Reverend Legat Pronotary Biglia of Millan.

For a weak Back. Take Amber, Nutmegs, and Corrall, of each of them alike, beat them into very fine pouder, put thereto a little grated Cinamon, and mingle them all well together, and straine the same pouder upon a fine toast of Manchet, being first sprinkled over with very good Muskadine, being toasted brown on both sides: let the Patient eat the same fasting, and use it five or six daies together, and doubtless by Gods help this will cure him.

For the whites an Unguent. Take red Corall, Myrrh, bark of Frankinscence, juyce of Roses, Cyprus Nuts, leaves of wild Pomegranates, Mastick, Frankinscence, Amber, Spicknard, Galla Moschata, Coriander prepared, of each one scruple. Oyl of Roses, Mastick, Spicke Rue, of each half an Ounce, with a little Wax, make an Unguent. Roscellus.

A Balsam for Wounds of the same Mans. Take pure Turpentine one pound and half, oyl of Bays, Galbanum, gum Arabick, gum Ivy, of each one ounce; Frankinsence, lignum Aloes, Galanga, Cloves, Nutmegs, middle Comfrey, Cinamon, Zedoary, Ginger, white Dittany, of each six drams, Storax liquid two ounces, Musk, Amber, of each one dram: puder what must be pudred and mingle them: add to them Aqua vitae seven pound, put them into a glazed vessel well stopt for eight days, then distil them first with a gentle fire, until the Oyl begins to drop, then increase it until you have distilled it all; then part the Oyl from the water and keep it.

Quincy (1728) concurs with Nicols as to the best type of amber to use in medicine, but indicates that it was seldom prescribed in isolation except, perhaps, in cases of Gonorrhoea. He cites it as a common ingredient of Gascoigne's Powder, a highly favoured medicine which was still being sold as late as the middle of the 19th century. The powder, usually fashioned into small balls, also contained crabs' eyes, the black tips of crabs' claws, Oriental pearls, Oriental bezoar and white coral in roughly equal parts, all mixed together and administered in hart's horn jelly and Gum Arabic (see also Culpeper 1661:134). Finely powdered salt of amber was " given in Gonorrhea's, and in such Cases by some of great account; as also in spitting of Blood, the Bloody Flux, and an immoderate Flux of the Hamorrhoides, Menses, &c also to stop the violence of Catarrhs" (Quincy 1728:637). Quincy seems to be most impressed, however, by the use of Spirit of Amber as a "Cephalic detergent" in diseases of the nervous system. He accounts for its effectiveness in the following way (Quincy 1728:637):

It extremely attenuates, cuts and penetrates into the most remote and minute recesses; whereby the whole nervous system is, as it were, scoured. Its chief Tendency in Secretion, and what it carries along with it, is by Urine. In the convulsive Deliriums of Fevers it is mightily Prescribed, and is reckoned not inferiour to anything in such Intentions; because, besides its peculiar Efficacy upon the Nerves, it also conduces much with Alexipharmics to promote a Diaphoresis: in all chronic Cases likewise, as Epilepsies, Palsies and the like, it is scarce ever left out of a Prescription.

Brookes (1763:94) agrees with its value in treating "cold disorders of the brain" such as "pains of the head, sleepy and convulsive diseases, as well as in hysterick and hypochondriack fits and gonor-rhoeas". He recommends a dose of between "a scruple to a dram in a poached egg, or any other proper vehicle".

The use of amber for nervous disorders was still being discussed as late as the mid-nineteenth century. Gérard (1842:15) was treating "Mademoiselle V..." for a convulsive disorder from which she had been suffering for over 14 years. He found that, by getting her to wear an amber necklace weighing 70g, he was able to prevent the convulsions that were taking place throughout her body. This was effective only if she wore the necklace at the base of her neck; if he moved it to just beneath the jaw, or lay it over the collar bone, the symptoms reappeared. As soon as it was restored to the therapeutic position, her tremors ceased within a matter of 3 or 4 seconds. Enthused by his initial success, Gérard set about testing whether amber might be used successfully in the treatment of related diseases. Unfortunately, he found that there was no relief in cases of epilepsy, sciatica, or cramp. There was some improvement in a patient with extreme nervous depression, but he does comment that he prescribed opium concurrently with the wearing of the necklace. A thirteen year old girl was given a necklace to wear following a three-week long bout of chorea, but Gérard noticed no improvement in her condition after continuously wearing the necklace for 10 years. Rather reluctantly, he had to admit that Mlle V. was a startling but unique case, and conjectured that she was particularly susceptible to terrestrial electric fields, accounting for her response to the amber.

In a remarkably concise and exhaustive summary of the contemporary medicinal uses of amber in the late seventeenth century, Felice Passera (1610-1702) a Capuchin monk from the Brescia Infirmary notes that pulverised or distilled amber, mixed with wine or other alcoholic drink, was used against the plague, poisons, hydropism, worms, 'white flux of the uterus' ("flusso bianco dell'Utero"; leucorrhea, a white, yellow or green viscid vaginal discharge) and all contagious diseases (Passera 1688; Fig. 31). He also comments that it was effective against 'morbid humours of the head' which might express themselves as catarrh, epilepsy, apoplexy, dizziness, and lethargy. It was also used in cases of breathing problems, asthma, 'swelling of the stomach', all cardiac pains and illnesses, renal calculi and other urinogenital problems (when taken in 'Water of Saxifrage'), stomach ache, coughs, toothache and earache (Ragazzi 1998:13; 2000:49; 2005:70ff; Passera 1688:494ff). It accomplished all of these effects by strengthening the 'natural faculties' of the body.

In his "Pharmacopoeia Londinensis", Culpeper (1661) gives details of some interesting preparations which contain amber, in addition to those cited above for problems with birth and pregnancy. He is the only author I have come across who commends Lohoch Eclegmata or "Lick Pots". These were preparations which were thicker than syrups, but less viscous than electuaries, and were originally designed to help with respiratory problems. The mixture was taken up on the bruised end of a liquorice stick, which was then held in the mouth so that the Lohoch could melt gently from normal body heat. Culpeper (1661:131) gives details of the Lohoch portulaca or Lick-pot of Purslain:

Take of the strained juyce of Purslain two pound. Troches of Terra Lemnia two drams.Troches of Amber, Gum Arabick, Dragons blood of each



Fig. 31: Title page of Passera (1688).

one dram. Blood-stone [haematite], The wool of a Hare tosted, of each two scruples. White Sugar one pound. Mix them together that so you may make a Lohoch of them

It was obviously very effective as Culpeper (1661:131) goes on to comment that, although it stops 'spitting of blood' and heavy menstrual bleeding, "the medicine is so terrible binding that it is better to let alone than taken", unless it is given in very small doses.

Amber was also, according to recipes given by Culpeper (1661), a common component of various 'pouders'. The Cordial Magistral Pouder, or Pulvis Cardiacus Magistralis, for example, contained white amber together with a wide range of ingredients (including Bezoar stones, Bone of a Stags heart, white and red Coral, Magisterium of Pearl, harts-horn, Ivory, Bole-armenick, Earths of Germany, Samos and Lemnos, Elks claw [hoof of the right hind foot], Tormentil roots, Wood of Aloes, Citron peels, Roots of Angelica, and Zedoary, plus gold leaf, Ambergris, and Musk). This combination of materials made it "too deer for a vulgar purse" (Culpeper 1661:135). It was esteemed to be "excellent in al Venemous diseases.... helps fluxes, corrects a stinking breath, is good for the falling-sickness, all Infirmities of the Brain and Heart ... cheers a Melanchollick spirit. A scruple, half a dram or two scruples may be given in a little Borrage water, or in Sack to elderly persons not feverish".

The "Species confectionis Liberantis" was a powder containing a range of botanical simples plus emeralds, jacinth, 'granate' (garnet), white amber and, rather unusually "Raw silk tosted" (Culpeper 1661:138). Dissolved in a suitable medium, Culpeper judged it to be "a gallant cool Cordial though costly", and "exceeding good in pestilential Feavers, and preserveth from ill airs, and keepeth the humours in the body from corruption, it cools the heart and blood, strengtheneth such as are oppressed by heat".

Culpeper (1661) also mentions several electuaries which contain amber. "Philonium Persicum" "stops blood flowing from any part of the Body, the immoderate flowing of the Terms in Women, the Hemorrhoids spitting of blood, bloody fluxes, and is profitable for such women as are subject to miscarry" (Culpeper 1661:146). In addition to amber, this confection contained white Pepper, seeds of white Henbane, Opium, earth of Lemnos, blood-stone, Saffron, Castorium, Indian spicknard, Euphorbium, Pellitory of Spain, Pearls, Zedoary, Alicampane, and Camphor, all mixed together with three times their weight of Honey of Roses.

The "Queen of Colens Electuary" ("Electuarium Reginae Coloniens") was "commended as a jewel" because it supposedly "opens all obstructions and moves the Courses for which probably the good Queen might use it, as well as for Wine and Stone Colick, and to make her blithe and buxome, when she was to club with the king her husband in the great business of making Princes and Princesses." Administered in three ounces of white wine with a spoonful or two of "Syrupe of Marsh-mallows", the electuary was prepared as follows (Culpeper 1661:163):

Take of the Seeds of Saxifrage and Gromwel, Juyce of Liquoris, of each half an ounce. Seeds of carawy, Anniseed, Smallage, Fennel, Parsly of Macedonia, Broom, Carrots, Bruscus, Sparagus, Lovage, Cummin, Juniper, Rue, Siler mountain, Seeds of Acorus, Penyroyal, Cinkfoyl, Bayberries, of each two drams. Indian spicknard, Schaenanth, Amber, Valerian, Hogs Fennel, Lapis Lyncis, of each a dram and an half. Galanga, Ginger, Turbith, of each two drams. Senna, an ounce. Goats blood prepared, half an ounce. Mix them together: first beat them into pouder, then make them into an Electuary according to Art, with three times their weight in Sugar dissolved in white Wine.

Note the inclusion of lapis lyncis in the recipe. Culpeper surmises that the eponymous Queen might be "Wife to one of those three Kings of Colen that the Legend tells us came to visit Christ in the Manger at Bethlehem".

Amber, together with Bdellium (an aromatic gum), pearls, flakes of iron, burnt coral and other items, was fashioned into pills against haemorrhoidal bleeding and ulceration, excessive menstrual bleeding and "the whites in Women" (Culpeper 1661:162). It was also incorporated into Trochisks of Winter Cherries in order to combat dropsie, dysurea and bladder stone, as well as providing a means to "prevent and cure drunkenness". An active ingredient in Trochisks of Lemnian earth, amber was combined with (Culpeper 1661:196):

Earth of Lemnos, Bole-Armenick, Hypocistis, Gum Arabick tosted, Dragons blood, White

Starch, Red Roses, Rose seeds, Bloodstone, Red Coral, Balaustines, Spodium, Purslain seeds a little tosted, Olibanum, Harts-horn burnt, Cypress Nuts, saffron of each two drams. Blak Poppy seeds, Gum Tragacanth, Pearls of each one dram and an half. Opium prepared one dram. With juyce of Plantane, make it into troches.

Applied externally, mixed with "Plantane Water", it was used to treat inflammation and fever. Dissolved in red wine, it was taken against the bloody flux. Rather more frighteningly, in cases of blood in the urine, the mixture was injected into the bladder, and for nosebleeds it was either dried and taken as a snuff, or mixed with oil and smeared onto the forehead. In "immoderate flow of the terms", it was injected "up the Womb", and applied directly onto wounds or haemorrhoids as a coagulant. Culpeper also added the ability of the trochisks to kill worms and "help shortness of memory arising from an over-moisture of the Brain and Nerves". In the event of plague, it was given "with borrage water two ounces and half an ounce of Treacle water".

Culpeper (1661:191) esteemed "Unguentum Comitissae" ("The Countesses Ointment") as "a galant binding Oyntment, composed neatly by a judicious brain". When applied to the abdomen it "it staies Abortion or Miscarriage in Women thought already begun; it strengthens weak backs exceedingly, and stops the immoderate flowing of the Terms and Haemorrhoids, and falling out of the Fundament and womb". Most impressed with the unguent, Culpeper comments that "for every occasion that needs binding, I would if I were eloquent, commend it in the superlative degree". The list of ingredients is impressive:

Take of the middle bark of Acorns, Chestnuts, oaks, Beans, Berries of Mirtles, Horstail, Galls, Grape stones, Unripe services and Medlars dried, Leaves of Sloe-tree, Roots of Bistort, Tormentil, of each an iunce and an half. Bruise them grosly, and boyl them in ten pound of Plantane water til half be consumed, then take New yellow Wax eight ounces and an half, Oyl of Mirtles simple two pound and an half, Melt them and wash them nine times in the aforesaid Decoction. Being washed and melted, put in these following pouders, Middle bark of Acorns, Chestnuts, Oak, Galls, Juyce of Hypocistis, Ashes of the bone of an Ox Leg, Mirtle berries, Unripe Grape stones, Unripe services of each half an ounce. Trohes of Amber two ounces. With Oyl of Mastich so much as is sufficient, Make it into an Oyntment according to art.

Externally, Passera (1688; Ragazzi 2005:71) recommended that it be worn as a necklace or collar, or carried in some way in order to impede conditions of the head and throat. As a further treatment for throat problems, particularly inflammation and tumours, it was suggested that amber be heated in a bowl and the vapours inhaled by the patient. The carrying of an amber amulet, often on the wrist, was seen as a sensible precaution against catching the plague. It was also believed to have spiritual efficacy against every evil; when worn tied to the collar by young boys it was effective against spells and enchantments, sorceries ("maleficij") and demons, subduing all evil spiritual influences including those causing night-time fears. The golden colour of amber heralded its usefulness against fevers, and when mixed with apple and medicinal Rose Oil it was used in the treatment of diseases of the ear, much as first recorded by Pliny. Various gynaecological disorders were treated by rubbing Oil of Amber on the pudendum (Table 2e).

Although not entering in to quite the same amount of detail, a similarly exhaustive list of applications for amber is given by Lovell (1661) (see Table 2c for further details).

As late as the early nineteenth century, the fumes from burnt amber were seen as highly efficacious. Chaptal (1800:220) states that:

The medical use of amber consists in burning it, and receiving the vapour on the diseased part. These vapours are strengthening, and remove obstructions.

He also (Chaptal 1800:220) commends a Syrup of Amber "made with the spirit of amber and opium" and which "is used to advantage as a sedative anodyne".

5.3 Amber preparations

It is clear from the quotations above that there was considerable diversity in the means of amber administration. It could be burnt so that the fumes might do their work via the respiratory system (to




Fig. 32: Examples of amber medicines reconstructed from recipes and instructions in the "Codice Farmaceutico per lo Stato della Serenissima Repubblica di Venezia" (1790) by Professor Eugenio Ragazzi. a) "Pillole di Succino di Craton" b) "Trochisci di Karabe".

check "Violence of Rheum from the Head" - Pomet 1737:386, or 'corruption of the air' - Passera 1688, Ragazzi 2005). It could be finely comminuted on porphyry slabs and added to various other ingredients prescribed in ointments (unguents), powders, pearls, pilluli, lozenges and troches (flat, round or lozenge-shaped tablets, recommended by Pomet (1737:386) "to restrain Spitting of Blood, and to stop Dysenteries and other Lasks [diarrhoeas]"). Ragazzi (2005:21, 24, 29) has reconstructed examples of Pillole di Succino di Craton, Unguento nervino and Trochisci di Karabe from recipes and instructions in the Venetian Pharmaceutical Codex (Codice Farmaceutico per lo Stato della Serenissima Repubblica di Venezia, 1790). Some of the results of his work can be seen in Figures 32a-b. Pillole di Succino di Craton were produced from a recipe (Fig. 33a) originally formulated by Johannes Crato of Krafftheim (1519-1585; Fig. 33b) who lived and studied theology for six years with the reformer Martin Luther (1483-1546) at Wittenberg. Luther advised Crato to study medicine, which he later did at the University of Padua in Italy, eventually becoming imperial physician to Rudolph II and a plague doctor of high repute.

A variety of solvents, usually readily available (e.g. water, milk, wine, beer) or easily generated (e.g. 'Water' obtained by steeping herbs such as saxifrage or mallow, sometimes for several days) were used in order to dissolve the amber. One rather frightening solvent preparation is described by Brookes (1763:94):

Amber will almost wholly dissolve in a strong lye, particularly one prepared with the caustick salt of the regulus of antimony, which may be had from thence; when two parts of nitre are melted with one part of the regulus of antimony in a crucible, over a strong fire; if this be mixed with an equal quantity of Amber, and water poured thereon, being boiled together, the Amber will almost wholly dissolve, and the lee which had before a burning taste, becomes more temperate. Amber thus dissolved becomes a medicine for opening the obstructions of the bowels, and promoting all sorts of excretions; and consequently is a very useful remedy in chronical diseases.

Nitre (saltpeter or potassium nitrate) is well known as a diuretic and diaphoretic, whilst the metalloid antimony (Sb, most commonly found in the mineral stibnite), a popular panacea from classical times to the early nineteenth century, is strongly emetic, cathartic and diaphoretic (McCallum 1999). Excessive doses of antimonial drugs give rise to symptoms similar to that of arsenic poisoning; little wonder that Brookes found this preparation efficient in "opening the obstructions of the bowels, and promoting all sorts of excretions" !

Thomas Fuller (1654-1734), the English cleric, physician and compiler, also recommended amber in combination with antimony, but this time for producing "Alexiterial Stones" – pills used to ward off contagions (Fuller 1710:403):

Take Amber, red Coral each half a dram; diaphoretic Antimony, Contrayerva root, Crabseyes, each 1 dram; Crabs-claws half an ounce; levigate all upon a Marble, till it be an exquisitely fine, and impalpable Powder; which make up into little Balls, with gelly of a)

b)

PILLOLE DI SUCCINO DI CRATON.

R. Succino preparato	mezz' oncia ;
Polveri di Mastice	oncia una;
Agarico ottimo	dramme fei ;
Radiche di Aristolochia	dramme due;
Aloè foccorrino	oncie due.
Coll'effenza di Succino fi faccia la massa di pillole	fecondo l'arte.
Dofe, da grani quindici a grani trenta.	



Fig. 33: a) Recipe for Pillole di Succino di Craton from the "Codice Farmaceutico per lo Stato della Serenissima Repubblica di Venezia" (1790); b) Portrait of Johannes Crato of Krafftheim (1519-1585) from Crato (1583), namesake of the recipe illustrated in Fig. 33a.

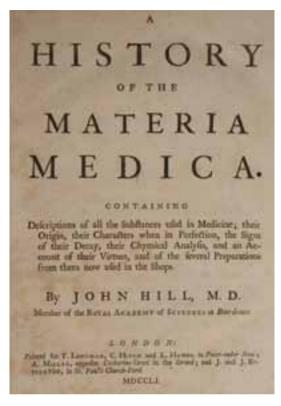


Fig. 34: Title page of Hill (1751).



Fig. 35: Equipment for the distillation of Amber, from Mattioli (1565).

Harts-horn; to these may be added Ambergrise 12 grains.

One further rather different application of amber is provided by Fuller (1710). He recommends that amber, together with a selection of fragrant herbal ingredients be quilted into the fabric of a night cap which was then smoked in burnt amber and other resins as follows (Fuller 1710:400):

Take Male Piony root 2 drams; Spanish Angelica root 1 dram; Florentine Orris, Lavender flowers, each half a dram: Arabian Stechas flowers 1 dram; Cloves, Nutmeg, Mace, each 1 scruple; Storax calamite, Labdanum, Amber, Balsam of Tolu, each 1 dram; Oil of Rosemary 5 drops; reduce it to a gross Powder; which being mix'd into Cotton, is to be quilted in a silk Cap according to Art. Every Night at Bed-time, let this Cap be sumed fumed and warm'd with the smoak of Amber, Olibanum, Balsam of Tolu, or the like, Sprinkled upon Coals. Its of signal use in Humid, Pituitose Affections of the Head, in cold, customary, rheumatic Pains of the same. And its believ'd to recreate the Spirits, and roborate the Brain.

Olibanum in this recipe is a synonym of Frankincese, a resin obtained from several species of *Boswellia*, whilst Balsam of Tolu is a resin derived from the Peruvian tree, *Myroxylon balsamum*. The 'Pituitose Affections' are 'viscous humours' that accompany head colds.

Alternatively, amber could be processed in such a way as to have its 'essence' released and concentrated from the ineffectual remainder or "scurf" (Quincy 1728:637). In this way, three common amber preparations were made:

- 1. The Sal Succini, or Salt of Amber
- 2. The Oleum Succini or Oil of Amber
- 3. The Tinctura Succini, or Tincture of Amber.

As Hill (1751:358; Fig. 34) explains, the Salt and Oil of amber were generated together as they involved essentially the same process. A glass retort (the 'head' or 'alembic'; see section 3.1) was filled two-thirds full with lump amber, and heated to various temperatures, catching the distilled fraction in a carefully connected 'receiver' (or 'cucurbit') at each stage of the process. The equipment used in the process is illustrated in Figures 35 and 36. The progression with increasing temperature involved the production of an "acid phlegm", followed by




Fig. 36: Equipment used for the production of Oil of Amber and Salt of Amber, from Charras (1678).



Fig. 37: Salt of Amber crystals from Monro (1767, plate 24 figs. 23-24).

a "thin limpid oil" and finally a thicker oil. Once these had been extracted, the temperature of the fire was again increased until "the Salt will begin to show itself in white downy Efflorescences on the Inside of the Receiver, and in the Neck of the Retort". These crystals could then be carefully collected from the walls of the glassware, while the residue in the retort was heated one more time, resulting in a final volatile which sublimated as a thick black bitumen. Monro (1767, plate 24 figs 23, 24; Fig. 37) illustrated some of the 'ammoniacal' and 'neutral' Salt of Amber crystals which he obtained from a series of experiments presented to the Royal Society.

The Salt was then dissolved in water and recrystallised through a series of repetitions designed to increase its purity. Hill (1751:358) estimates its value thus (see also Brookes 1763): The Salt of Amber is diaphoretic and diuretic, and is esteemed a very great Medicine in Convulsions, in Head-achs, and in all nervous and hysteric Complaints. Its Dose is from five to fifteen Grains. The famous Spiritus Cornu Cervi Succinatus, is only Spirit of Hartshorn, with as much as it will dissolve of a Mixture of equal Quantities of Salt of Hartshorn and Salt of Amber.

Kunz (1915:63) recounts the story of the 16th century physician, Johann Meckenbach, who claimed to have discovered the process for producing Oil of Amber in 1548. Details of the method were available before that date, but Meckenbach communicated his 'secret' to Duke Albrecht of Prussia. When news got out, the rulers of adjacent lands pestered the Duke mercilessly for supplies of the famous medicine, which was reputed to cure a wide range of diseases. Ferdinand, Duke of Austria, sent a messenger bi-annually to Prussia in order to secure only a few flasks of the precious oil (Raumer 1835:366).

Oil of amber was purified, this time by a second distillation or "rectification". This produced a thin oil, the authentic Oil of Amber, with a thicker residue remaining in the retort – the Balsam of Amber. Oil of Amber, described by Pomet (1737:387) to be greenish and foetid, was judged to be good for the following (Hill 1751a:358):

The Oil is a famous Antihysteric. It is also balsamic, diuretic and diaphoretic, and is an excellent Medicine in Convulsions, and in all Disorders of the Head and Nerves. Its Dose is from two Drops to ten or more, but it is a very disagreeable Medicine to take. Externally it is of great Use in the restoring contracted paralytic, weak and torpid Limbs.

The oil was estimated by Pomet (1737:386) to be "an excellent Aperitive or Deobstruent, and very good against the Scurvy, taken in any Liquor, from ten to twenty four Drops". It could also be applied to silk or cotton cloths and then rubbed on to the wrist, pulse or nose in order to "allay and drive down Vapours". Brookes (1763) commended it for "nervous disorders, particularly in the gout, palsy, and catarrhs, by annointing the parts therewith. It is given inwardly from two to twenty drops."

The greatest range of diseases for which Oil of Amber was prescribed is given by Croll (1670), who estimates that "by its own faculty it exceeds all other Remedies in curing Apoplexy and Epilepsy" and states that "It was once called Sacred, by reason of its occult and admirable virtues". He finds it useful for "the Pest" (plague), nervous disorders, bladder stones, other urinary problems, easing birth, other obstetrical problems, fevers, cardiac problems, dental problems, catarrh, colic, vomiting blood, jaundice, vertigo, scotoma (reduced vision because of impairment to parts of the retina), and "prickings of the side". It was prescribed variously to be drunk in solution (usually water or beer), applied to the skin as a salve or ointment, and gargled. The text of his recipes is given in Appendix 1.

Mixed with honey and common salt, he recommends applying Oil of Amber to burning ulcers, with the additional benefit that "also it draws out little Bones from Wounds, Splinters, or small parts of Lint, by the imprudence of the Chyrurgeon too deeply illapsed."

Fuller (1710) commends using Oil of Amber mixed with "Populeon ointment" (made from the buds of the Black Poplar, *Populus nigra*) in order to make "hemorrhoidal Unguent", which was to be directly applied when the haemorrhoids are "swell'd and painful" (Fuller 1710:423).

As late as the late nineteenth century, Oil of Amber was commended for certain types of gout and rheumatism, the relief of pain and inflammation in the joints, and as an antispasmodic in the treatment of asthma, whooping-cough (pertussis), and bronchitis (Kunz 1915:64), as well as being used as an emmenagogue (encouraging blood flow to the pelvic region in order to counteract amenorrhea and hysteria, or disturbances of the uterus; Pereira 1842:426). Oil of amber was also described as a rubefacient, since it causes the skin to redden by vasodilation. Duncan (1806:567) comments that "it is chiefly celebrated in hysterical disorders, and in deficiencies of the uterine purgations" and may be used "in liniments for weak or paralytic limbs and rheumatic pains" (see also Murray 1810:154). Parrish (1827:54; see also Condie 1853:212) recommends applying an enema consisting of an emulsion of rectified oil of amber, gum Arabic, loaf sugar and cinnamon water, together with a few drops of laudanum in cases of infantile convulsions accompanying intestinal spasm. The treatment was given every two hours or "according to circumstances", and might be combined with the use of a linament rubbed

Tinctures were alcoholic extracts or solutions of non-volatile substances, including amber. Hill (1751a) explains its preparation as follows:

Take fine laevigated Amber, grind it in a glass Mortar a long Time with as much Oil of Tartar per Deliguum, as will make it a thin Paste; dry this Paste over a gentle Heat, and then powder it, and expose it to the Air to run and moisten again; repeat this three or four Times; at last dry it thoroughly. Rub it to a fine Powder, and put it into a tall Glass with as much Spirit of Wine rectify'd as will cover it three Fingers deep. Shake the whole well together, and set the Vessel in a Sand Furnace, giving such a Degree of Heat as will just make the Spirit simmer, for two or three Hours. Let it stand till perfectly settled, then pour it from the Faeces, and filter it for Use. It will be a bright red tincture. Its Dose is from thirty to forty or fifty Drops.

Pomet (1737:386) indicates the uses of Tincture of Amber thus:

Also from powder of Amber, with Spirit of Wine [wine distilled to yield alcohol], is drawn a Yellow Tincture, endow'd with a great many good Qualities, especially in apoplectick and epileptical fits, and paralytick cases, taken from ten drops to a Dram in any agreeable Liquor: some dissolve pure fine Camphire in this Tincture to make what Monsieur SoLleysel calls the Flaming Balsam, and recommends for wounds, bruises, or cold Humours in Horse or Man.

Fuller (1710:413) recommends the use of amber in an Epileptic Tincture:

Take Russia Castor half an ounce; yellow Amber powdered, English Saffron of each two drams; fresh Flowers of Lily of the Valley one ounce; to these pout Salt Volatile Sudorifick (before described) ten ounces, digest without heat 6 days, and then decant and filtre. It thoroughly and miraculously (saith the Communicator) eradicates an Epilepsy and Hysteric Passion; if given before and after the Paroxysme, and repeated before New and Full Moons. The Dose is from one scruple to one dram, in Black-cherry or Lime-flower-water, or a Cephalic Julep. Toward the end of the eighteenth century, Cook (1770:20) notes also that "Applied to wounds, and ulcers of all sorts, it excellently deterges or cleanses them when foul, and heals them." He remarks that since " Several have justly recommended Amber as a great preservative of health, and long life", he therefore intended to embark on a course of the fossil resin, adding the wise comment that "surely, when once a physician takes his own medicine, the patient need never be afraid to follow the example."

A list of further brief recipes for tinctures, essence, juleps, balsams, liquors, troches, pilluli and fumigants using amber as a base are given by Russo (1997:194-195).

With expanding interests abroad, especially in newly explored and colonised equatorial and tropical countries, visiting or ex-patriot Europeans required some means of treatment for bites from venomous snakes. The market quickly became awash with competing proprietary products, but Eau de Luce was amongst the most popular. On January 20th 1759, Samuel Johnson (1709-1784), the famous English writer, lexicographer and critic commented in passing in an article for his magazine, The Idler, on the debate then raging over the efficacy of the preparation. Still employed in mid-Victorian times, Eau de Luce was succinated ammonia. Chaptal (1800:220) commended his own recipe thus: "To make eau de luce, I dissolve Punic wax in alcohol, with a small quantity of oil of amber; and on this I pour the pure volatile alkali." Eau de Luce was both applied directly to the wound and taken as a drink, usually in combination with a wide range of other treatments. De Manoncour (1776:475) was fully convinced of the power of Eau de Luce to bring about full recovery in snake bite victims, but Home (1810:217) was in considerable doubt as a result of his studies of people bitten by rattlesnakes, writing: "There does not appear to be any foundation for such an opinion ; for, when the poison is so intense as to give a sufficient shock to the constitution, death immediately takes place". Murray et al. (1832:94) give some further interesting case histories where Eau de Luce was administered, but with rather happier conclusions for the victims, in spite of the fact that ammonium carbonate and pure nitric acid were applied to the wound of one woman bitten by a water snake.

Buchan (1790:464) commends the use of amber vapour as an inhalant "when the nose abounds with moisture". He goes on to suggest the use of a "snuff made of the leaves of marjoram, mixed with the oil of amber, marjoram and aniseed" for "moistening the mucus when it is too dry". In the event that the "nerves which supply the organs of smelling are inert", he suggests anointing the forehead with balsam of Peru mixed with a little oil of amber. The former simple is the resin of the leguminous Peru Balsam or Tolu tree (*Myroxylon balsamum*), which is still used today on account of its well established antiseptic properties.

The popularity of amber and its derivatives as ingredients for simples in the apothecarial community led to a brisk trade in the commodity, which could be shipped easily from place to place either as lump amber, powder, or fully prepared oils, balsams, tinctures etc. The high demand and esteem of the material naturally provided an opportunity for taxation. The import duty on one pound weight of "Oyle of amber" in 1660, during the reign of Charles II of England, was ten shillings (Pickering 1763:380), "to be paid according to the tenor of the act [of the Rates of Merchandize] of tonnage and poundage, from the 24th day of June inclusively, in the twelfth year of His Majesty's reign, during His Majesty's life, and subscribed with the hand of Sir Harebotle Grimston, baronet speaker of the house" (Pickering 1763:368).

It is worth noting that even today amber is promoted commercially as a drug. Ambrex is the registered trade name of a Siddha medicine (Ragazzi 2005:39). Siddha is one of the two main systems of Indian medicine (the other being Ayurvedha) originating in the south of the country. Ambrex utilises amber mixed with a variety of herbs, particularly leaves, seeds and roots of Withania somnifera (the Ashwagandha, a solanacaean shrub), male cones of Cycas circinalis (the Queen Sago), the resin of Shorea robusta (the Sal Tree, a magnoliophyte) and the root of Orchis mascula (the Salep Orchid). Supplied by Cure and Care Herbs Ltd in Anna Salai, Chennai, India, the 250mg capsules contain 15% amber. Ambrex is recommended by the manufacturers as an envigorant and is being investigated for its antioxidant properties, particularly in the potential treatment of gastrointestinal ulcers (Jainu & Shyamala Devi 2004; Narayan et al. 2004; Devi et al. 2003).

A variety of amber medicinal products is still available in the Baltic region. An internet search will, for example, yield results for amber ointment (an analgesic for rheumatoid arthritis, neuralgia and muscle pain), amber tincture (applied externally for headaches and migraine, and taken internally for thyroid, gall bladder, renal, cardiac and kidney problems) and amber oil (for scalds, skin allergies, insect bites and stings, rheumatic and muscle pain) from Polish suppliers. From Lithuania it is possible to purchase pillows filled with amber (exploiting its high thermal conductivity and recalling the quilted caps of Fuller 1710), amber incense and amber cosmetic powder.

The uses of amber in medicine are summarised in Tables 2 a-e.

Benefit	Application	Authority
Diseases of the throat; goitre Protection against poison		Pliny circa 70 AD
Countercharm against witchcraft and sorcery		
Counteracts irrational fears	Worn about the neck	
Strangury		
Fevers		
Diseases of the ears	Mixed with honey and oil of roses	
Poor vision	Salve	
Stomach disorders	Drunk in water	
Haemoptysis (coughing of blood)		
Coughing		
Consumption	T	Galen
Spitting up of humors	Lozenges	(129-200 AD)
Suppuration		
Bowel diseases; dysentery, flatulence		
Bringing up blood	Tablets	Aretaeus of Cappadocia (2nd century AD)
Dysentery		Oribasios (after 325 AD)
Haemoptysis (coughing of blood)		
Consumption		
Coughing	Lozongos	
Running of the bladder	Lozenges	
Bowel diseases		
All pestilential Diseases, French Pox, Small Pox, malignant Feavers, melancholy		
Bladder stones	Drunk with water	
Goitre	Mixed with herbs and drunk with waterMarcellus Empiricus (circa 410 AD)AshesDrunk with water	Marcellus Empiricus
Heart Palpitations		
Bleeding		

 Table 2a: Summary of the medical applications of amber from the 1st to the 5th century.

Benefit	Application	Authority
Fastens loose teeth	Burnt as a fumigant	
Identifies an adulteress	Not specified	
Causes a wife to confess evil deeds	Steeped in water and then presented to wife	Camillus Leonardus (1502)
Stops bleeding, including menstrual	Laid on the left breast whilst she sleeps	
Vomiting		
Stops discharges from ulcers and the head		
Cures tonsillitis and throat problems	Drunk	
Strengthens the viscera	Drunk	Georgius Agricola (1546)
Prevents heart tremors		(1340)
Epilepsy		
Eases childbirth	Inhaling fumes	
Gynaecological problems	Powdered with herbs and	
General strengthening of body, particularly the brain and heart	inserted into the vagina; taken as lozenges	the vagina; (1552)
Epilepsy	Mixed with other precious stones	William Bullein (died 1576)
Vertigo	Powdered with herbs and drunk in a cordial	Bright (1586)
Asthma		
Catarrh		Nicols (1659)
Arthritis		
Stomach disorders		
Heart disease	Oil of Amber taken in wine	
Plague	white	
Venoms		
Contagions		
Distempers		
Gonorrhoea	Troches (tablets)	
Weak brain	Tablets	
Stomach pains	Pills	
Loss of appetite	Drunk in wine or broth	
Weak back	Drunk in wine or broth	
The «Whites»	On toast	John Wecker (1660)
Wounds	Unguent (salve or ointment)	
Poison	Balsam (aromatic ointment)	
Prevention of «venomous infection»	Drunk in white wine or fumes inhaled	William Salmon (1644-1713)

Benefit	Application	Authority
Cattarhs	II ·····	y
Epilepsy		
Apoplexy		
Lethargy		
Vertigi		
Suffocation and inflation of the womb	Unspecified	
Flux of the blood	I	
Reduces «sperme» to its natural state		
«Helps the whites in women» [leucorrhea - white, yellow or green viscid vaginal discharge]		
Defluxions to the eyes	"globuls" held against the back of the head	
«Hinders distillations to the throat»	Worn about the neck	
Plague	Worn as an amulet and rubbed against the wrist ("pulses")	
Measles		
Pleurisy	"Sweet fixed Magisterie of Amber"	
«Comforts the heart»	Amber	
Helps with urinary difficulty	Drunk	L and II (1((1)
Helps «feavers»	Hung about the neck	Lovell (1661)
Helps the «vices of the eares»	Powdered with honey and oil of roses	
Helps with «vices of the eyes»	Powdered with attick honey	
Stomach ailments	Drunk in water	
Against «phantasies» in children	TA7	
Fluxes of the stomach and belly	Worn as an amulet	
Strengthens the bowels and other body parts	unspecified	
Prevents epilepsy		
Prevents resolution		
Prevents convulsions	Drunk with wine	
Prevents distension of the nerves		
Helps the pains of the stomach	Oil of Amber	
Helps the trembling of the heart	Unspecified	
Dries up the «phlegme of the head»	*	
Helps with parturition (childbirth)		
Convulsions	Breathe in the fumes	
Helps «infections of the aire»		
Cicatrices (surgical scars)	Unspecified	

Table 2c: Summary of the medical applications of amber given by Lovell (1661).

Benefit	Application	Authority
Apoplexy, Paralysis, Epilepsy	Oil of Amber wiped on the nostrils	
Cramp	Oil of Amber drunk in water or inhaled as fumes	
Bladder stones	External application of Oil of Amber	
Eases childbirth	Oil of Amber drunk in water	
«Cold defluxions of the head»	Infusion in water or wine	
Obstetrical problems	unspecified	
Fainting, heart palpitations	Oil of Amber dropped onto sugar	
Fevers	unspecified	
Failure to urinate properly	Oil of Amber drunk in water	
Catarrh	Oil of Amber drunk in water	Oswald Croll (1670)
Tooth Ache	unspecified	
Jaundice	Gargled with Plantain water	
Colic	Oil of Amber drunk in water	
Amenorrhoea	Oil of Amber drunk in Beer	
Contractures	Oil of Amber drunk in Water	
Vomiting blood	External application of Oil of Amber	
Vertigo	Oil of Amber drunk in water	
Scotoma (partial blindness)	unspecified	
Stupefaction of the Brain	unspecified	
Prickings of the side (?stitch)	unspecified	
Diarrhoea		
Drives down the vapours	Lozenges and Tablets	
Apoplexy	Applied on silk and cotton cloths	
Epilepsy		
Paralysis		Pomet (1737)
Wounds		
Bruises	Tincture of Amber in Spirit of Wine	
«Cold humours» in horses and man		
Convulsions		
Headaches		
Nervous and Brain disorders	Salt of Amber taken with Spirit of Harts horn	Hill (1751)
Palsy	Harts fiorn	
Hysterick and Hypochondriack fits		
Gonorrhoea	Taken with poached egg	
Dysentery		
Catarrh		Brooker (1762)
Gout	External application of Oil of Amber	Brookes (1763)
Restoring paralytic, torpid and weak limbs		
Bringing up blood		

Table 2d: Summary of the medical applications of amber during the late 17th and 18th century.

Benefit	Application	Authority
Plague		
Poison		
Hydropism		
Worms		
White flux of the uterus		
All contagious diseases		
Catarrh		
Epilepsy		
Apoplexy		
Dizziness	Pulverised or distilled and	
Lethargy	mixed with wine	
Breathing problems		
Asthma		
Swelling of the stomach		
Heart disease		
Renal calculi		Passera (1688)
Urinogenital problems		
Stomach ache		
Coughs		
Toothache		
Earache		
Throat inflammation	Inhalation of vapours	
Tumours		
Prevention of plague	Amulet worn on the wrist	
Against spells		
Against enchantment		
Against evil sorcery	Amulet worn on the collar	
Against demons		
Against night tremors and fears		
Fevers	Mixed with Rose Oil	
Gynaecological disorders	Oil of amber	
Wards off contagions	"Alexiterial stones" (pills)	
Pituitose affections of the head	Quilted night cap	
Rheumatic pain in the head		Fuller (1710)
Haemorrhoids	Unguent	1 uner (17 10)
Epilepsy	Tincture	
Hysteric Passion		

Table 2e: Summary of the medical applications of amber during the late 17th and early 18th century.

5.4 Veterinary applications

In a rather unusual extension of the medical uses of oil of amber into veterinary science, Bartlet (1753) summarises the applications of amber preparations in the treatment of horses. Depending on the preparation, the oil of amber used here may have been employed either primarily as a binding agent or an active ingredient.

Purging was recommended for a variety of stomach and liver disorders, but occasionally did not work, causing the horse to "swell and refuse his food and water" (Bartlet 1753:18). Under such circumstances, warm diuretics were utilised in order to return the animal to health. Bartlet recommends a diuretic drink comprising a pint of white wine mixed with a dram of camphor "dissolved in a little rectified spirit of wine", to which was added two drams of oil of juniper, two drams of unrectified oil of amber, and finally either four ounces of honey, syrup or marshmallows (Bartlet 1753:18). An alternative treatment involved administering a 'diuretic ball' made up of one ounce of 'venice turpentine' incorporated with yolk of an egg, to which was added half an ounce each of juniper berries and powdered aniseed, and two drams of unrectified oil of amber, all fashioned into a ball with syrup of marshmallows (Bartlet 1753:19). The balls were recommended to be oval in shape and no bigger than the size of a 'pullet's egg'; larger doses were to be subdivided, and each ball dipped in oil in order to "make them slip down the easier" (Bartlet 1753:20).

Should a horse suffer from 'slow fever', a dangerous condition requiring considerable skill and knowledge on the part of the farrier, the letting of blood ("not more than three pints"; Bartlet 1753:37) was combined with the application of a dietary regimen devoid of oats and comprising mainly 'scalded bran'. If the animal responded to this treatment by urinating (the archaism 'staling') so little "as to occasion a fullness, and swelling of his body and legs", the following drink was recommended (Bartlet 1753:41:

Take of salt-prunella, or nitre, one ounce; juniper berries or Venice turpentine, of each, half an ounce; make into a ball with oil of amber.

Bartlet (1753:58) notes that "settled habitual coughs frequently degenerate to asthmas, and brokenwind". Loss of appetite, wasting and weakness commonly lead to death of the animal, with a post mortem revealing the lungs to be "full of knotty, hard substances, called tubercles". Relatively fit horses were bled, followed by a course of 'mercurial medicines' and purges. The purge consisted of the following preparation (Bartlet 1753:61):

Take gum-galbanum, ammoniaca, and assa foetida, of each two drams; fine aloes, one ounce; saffron, one dram; oil of aniseeds, two drams; oil of amber, one dram; with honey, enough to form into a ball.

Bartlet (1753:66-67) gives the opinion that 'brokenwind' is due to "injudicious, or hasty feeding". He suggests that the consequent differential growth of the lungs makes them too large for the chest cavity. Effectively incurable, the disease was treated by trying to mitigate the symptoms. This involved feeding the animal sparingly with corn "wetted with chamber lye" (archaism for urine; Bartlet 1753:71), encouraging moderate exercise, and giving an "alterative ball" (Bartlett 1753:73) once a fortnight. The ball was meant to alter the course of the disease and go some way to restoring health, and consisted of the following (Bartlet 1753:73-74):

Take succotrine aloes six drams, myrrh galbanum and ammoniacum, of each two drams; bay-berries, half an ounce: make into a ball, with a spoonful of oil of amber, and a sufficient quantity of syrup of buckthorn.

A horse might also be affected by a "sympathy of nerves" (Bartlet 1753:82), which may in turn lead to "that universal cramp or convulsion" (Bartlet 1753:84), where all the muscles contract, giving rise to convulsions. Persistent cramping lead to the development of tendinous knots, and ultimately "all the muscles, both before and behind, will be so much pulled and cramped, and so stretched that he looks as if he is nailed to the pavement". Prolific blood-letting was combined, in these cases, with the use of a "nervous ball", administered twice a day and washed down with "a decoction of mistletoe, or valerian, sweetened with liquorice or honey". The ball itself was prepared from half an ounce of asafoetida, two drams of powdered Russian castor, and an ounce of powdered valerian root mixed with honey and oil of amber (Bartlet 1753:85). An alternative ball consisted of six drams of cinnabar of antimony, half an ounce of asafoetida, two drams each of aristolochia,

myrrh and bay berries, mixed with treacle and oil of amber.

In cases of paralysis, particularly of the limbs, Bartlet (1753:90) recommends an embrocation consisting of three ounces of rectified oil of amber combined with four ounces of oil of turpentine, two ounces each of nerve ointment and oil of bays, one ounce of finely rubbed camphor, and a similar amount of tincture of cantharides. The liniment was then applied liberally (to allow maximum penetration into the skin), and massaged into the back and loins.

'Gripes' are pains caused by trapped intestinal gases or full bladders. Treatment involved "emptying the strait gut with a small hand dipt in oil", and easing the neck of the bladder (Bartlet 1753:123). This was combined with the administration of a "ball for strangury in the wind cholic", containing Venice turpentine, juniper berries, salt prunella, salt petre, oil of juniper and salt of tartar, usually washed down with "a decoction of juniper-berries, or a horn or two of ale". Failure of the animal to release pent up colonic gases was approached by giving a second ball, this time with half a dram of salt of amber added (Bartlet 1753:124). An additional option was using the following 'glyster' (Bartlet 1753:124):

Take chamomile flowers two handfuls; anise, coriander, and fennel seeds, of each an ounce;; long pepper half an ounce: boil in three quarts of water to two; and add Daffy's elixir, or gin, half a pint; oil of amber half an ounce, and oil of chamomile eight ounces.

"Bilious or inflammatory cholic" was marked by high fever and panting (Bartlet 1753:127). The condition was often fatal, but Bartlet recommends using an alterative ball in the case of "a horse of little value". In addition to two drams of oil of amber, the ball contained one ounce of diapente, half an ounce of diascordium, and two drams of myrrh powder. It was administered up to three times per day.

Loose bowel motions were responded to by moderate purging, but if accompanied by "gripings, the mucus of the bowels coming away" such that "he voids great quantities of slime and greasy matter", in addition to "losing his appetite and flesh", a drench was recommended, together with an alterative ball. The ball would contain oil of amber, either mixed with succotrine aloes,

Ferrantia • 54 / 2008

diapente and the juice of Spanish liquorice dissolved in water, or have the extra ingredients myrrh, saffron and rhubarb (Bartlet 1753:132-133).

A variety of parasitic worms and bots (botfly larvae) were known to infest horses, and Bartlet recommends the following purge to assist in ridding the animal of worms (Bartlet 1753:142):

Take fine succotrine aloes, ten drams; fresh jalap, one dram; aristochia, or birthwort, and myrrh powdered, of each two drams; oil of savin and amber, each one dram; syrup of buckthorn, enough to form into a ball.

"Molten-grease" referred to oily discharge mixed with the faeces. Again, an alterative ball was employed as a purgative, containing an ounce of aloes, six drams of diapente and a spoonful of oil of amber. This was probably much more healthy for the horse than the antimonial alternative (Bartlet 1753:159).

Lastly, in cases of "The Grease" where the legs become so engorged with fluid that "the hairs stand up", and there is "a large stinking discharge from deep foul sores", oil of amber was used as part of a diuretic drink which also contained four ounces of yellow rosin and one dram of sal prunellae, mixed in a quart of 'forge' water, following a two hour period of fasting.

Beasley (1861:188) cites Roche's Embrocation as comprising "Olive oil, with half its weight of oil of cloves and oil of amber", while Darby's Oil consisted of "Equal parts of oil of amber, Barbadoes tar, and balsam of sulphur" (Beasly 1861:84).

6. Conclusions

The use of fossil materials as ingredients in both folk remedies and the pharmaceutical cabinets of professional physicians and apothecaries has a surprisingly long history. Pliny the Elder reports that they were in common use by the 1st century, implying an unrecorded pedigree that extends perhaps as far back as Theophrastus in the 4th century B.C. Even common ailments, now relatively simple to treat, caused considerable distress in historical times, and were exacerbated by poor diet, hygiene and living conditions. The Doctrine of Signatures, whose roots are firmly based on Aristotelian principles, taught that readily available botanical, zoological and geological materials were valuable medicines whose efficacy could be identified from the correlation of their external form or properties with the body part which was diseased. Thus, the phallic form of the Lapis Judaicus or Jews' Stone testified to its value in the treatment of urinary disorders. Since the Toad Stone (Bufonites) was believed to originate in the skulls of mature toads, which were likewise famous for the poisons released from their parotid glands, it was naturally employed as an antivenin. It was not until the late 17th and early 18th centuries that these two medicines were fully appreciated as being the spines of fossil cidaroid echinoids and the palatal teeth of fossil fishes respectively.

Lapis Lincis or Lyncurium, believed to be the solidified urine of the Lynx, was used to treat a variety of renal and other ailments. Although there is some debate over the identity of these objects in early literature, it is obvious from some 17th and 18th century texts that belemnite guards were collected as Lyncurium. This is confirmed by the contents of the 18th century pharmaceutical drawers belonging to Sir Hans Sloane, physician to the London élite.

Amber, the fossil resin of coniferous trees, particularly in the Tertiary of North West Europe, was used as an ingredient in a wide range of simples as well as being utilised as a fumigant. Distilled after heating in a retort to produce Oil of Amber, and the sublimated crystals formed on the sides of the glassware were collected as the Salts of Amber. A second distillation or 'rectification' yielded Tincture of Amber, which was thinned with alcohol. Amber preparations are still commercially available today.

All four fossil materials have a long pedigree of medicinal use extending from classical times through to the late 18th century. It was only as the theories of lapidifying juices and lapides sui generis were replaced with a generally accepted, coherent explanation of 'formed stones' as the petrified remains of once living creatures that fossils vanished completely from the physician's materia medica.

Batman (1582:72) records that Apuleus "was taught by a divine power, that there were many kind of hearbes and stones, by the which men might get them an everlasting lyfe but that it was not lawful that men shuld have the knowledge of them". As a consequence, none of the great scholars who listed the various medicinal applications of these natural remedies was able to adequately explain the origins of their 'vertues', while admitting that "God, the beginning, the ende and originall of all virtues" is the source of their powers. And yet all agreed that "as Zachari writeth to Mitridates, that theyr great force, and mens destinies, are in the virtues of hearbs and stones" (Batman (1582:72).

7. Acknowledgements

I am very grateful to the staff of The British Library, The Royal Society, The Natural History Museum (London), The Geological Society of London and especially the Wellcome Library for the History and Understanding of Medicine (London) for access to the wide range of contemporary and older literature consulted during the development of this project. The Bodleian Library (Oxford) kindly provided photographs of leaves from mediaeval bestiaries and gave me permission to reproduce them, and the Wellcome Library for the History of Medicine and the National Portrait Gallery kindly furnished further photographs, with permission to use one of them in this publication. Ott-Verlag (Berne) kindly gave permission to reproduce a figure from Lüschen (1979). Dr. Thomas Keller (Frankfurt), Jutta Oelkers-Schaeffer and the photography unit at the Senckenberg Museum, Frankfurt helped by providing the photographs of Lepidotes maximus from Langenaltheim. Access to the John Woodward collection in the Sedgwick Museum, Cambridge was through the kindness of Prof. David Norman and Daniel Pemberton. I was able to examine the collection of toadstone rings in the British Museum with the help of Dr Judy Rudoe. I benefited from correspondence with Dr Zeev Lewy (Israel) on aspects of the geology of Mount Hermon, and Drs Ronald Bötcher and F. X. Schmidt (Stuttgart) on toadstone specimens in the SMNS. The manuscript was critically appraised by Rachael Duffin (Egham), Dr Jean Gaudant (Paris) and Dr Manfred Warth (Stuttgart), who also provided an English translation of some text from Konrad von Megenburg. Dr Dominique Delsate (Battincourt) kindly helped with the French summary and Dr Ronald Böttcher (Stuttgart) helped with the German summary. I

C | Duffin

have benefited considerably from correspondence with Professor Eugenio Ragazzi (Padova) and am indebted to him for permission to use photographs of his amber preparations. A number of Luxembourg colleagues were very helpful in consulting archive records on my behalf; in this regard I should particularly like to thank Jos Massart (Institut des Sciences mathématiques, physiques), Dr G. Thèves (Administration des services vétérinaires, Luxembourg), Albert Michels (Secrétaire of the Luxembourg Academy of Medical Sciences), Robert Weis and Alain Faber (National Museum of Natural History Luxembourg). I am also extremely grateful to Drs Dominique Delsate, Thierry Helminger, Alain Faber and Robert Weis (all from Luxembourg) for their help in numerous additional ways in seeing this paper through to publication.

8. References

- Abel, O. 1939. Vorzeitliche Tierreste im Deutschen Mythus, Brauchtum und Volksglauben. Gustav Fischer, Jena, xii + 304 pp.
- Adams, F. 1856. The Extant Works of Aretaeus, the Cappadocian. The Sydenham Society, London, xx + 510 pp.
- Adams, F.D. 1938. The birth and development of the Geological Sciences. Williams & Wilkins, Baltimore, 506 pp. [Dover reprint 1954]
- Ali, S.A.M. & Mhadihassan, S. 1984. Bazaar medicines of Karachi: The drugs of animal origin. pp.69-73, In Mhadihassan, S. (ed.) Bazaar Drugs and Folk Medicine in Pakistan. (Hamdrad Foundation Press, Karachi, xiii + 182 pp.
- Anataki, D. 1935. Tadhkirat Ulali-'Lbab wa 'l-Jami al-Ujab. al-maktabat althqsafia, Cairo. [In Arabic]
- Anderson, T. 2001. A recently discovered mediaeval bladder stone from Norwich, with a review of British archaeological bladder stones and documentary evidence for their treatment. BJU International **88**: 351-354.
- Annoscia, E. 1981. Fossils Unknown Companions. Soliart, Milano, 179 pp.
- Anonymous. 1790. Codice Farmaceutico per lo Stato della Serenissima Repubblica di Venezia. Stamperia del Seminario, Padova, 274 pp.

- Avicenna. 1964. Liber canonis. Georg Olms, Hildesheim, unpaginated. [Reprint of 1507 version.]
- Bacon, F. 1628. *Sylva sylvarvm*: or a naturall historie. In ten centvries. Written by the Right Honourable Francis lo. Verulam viscount St. Alban. Published after the author's death, by William Rawley Doctor of Divinity, late his Lordships Chaplaine. J.Haviland for William Lee at the Turkes Head in Fleet-street, next to the Miter, London, 258 pp.
- Bacon, F. 1824. The Works of Francis Bacon, Baron of Verulam, Viscount St. Albans, and Lord High Chancellor of England. Volume II. W. Baynes and Son, London, viii + 562 pp.
- Ball, S.H. 1950. A Roman Book on Precious Stones. GIA, Los Angeles, xii + 388 pp.
- Bandy, M.C. & Bandy, J.A. 1955. De Natura Fossilium (Textbook of Mineralogy) by Georgius Agricola. The Geological Society of America, Special Paper 63: 1-240. [Dover reprint 2004]
- Barber, R. 1992. Bestiary. The Folio Society, London, 205 pp.
- Barbarus, H. 1668. Naturalis historiæ tomus primus [-tertius] / Cum commentariis et adnotationibus Hermolai Barbari, Pintiani, Rhenani, Gelenii, Dalechampii, Scaligeri, Salmasii, Is. Vossi, & variorum. Accedunt præterea variæ lectiones ex MSS. compluribus ad oram paginarum accurate indicatæ ; item Joh. Gr. Gronovii notarum liber singularis ad illustrem virum Johannem Capelanum. 3 volumes in 2. Apud Hackios, Lugduni Batavorum & Roterodami.
- Bartlet, J. 1753. The Gentleman's Farriery: or, a Practical Treatise on the Diseases of Horses, Wherein the best Writers on that Subject have been consulted, and M. La Fosse's Method of Trepanning Glander'd Horses, Is particularly Considered and Improved: Also, A New Invented Method of Nicking Horses is recommended, with a Copper-Plate and Description of the Machine. John Nourse, London. xx + 334 pp.
- Bassett, M.G. 1982. 'Formed Stones', Folklore and Fossils. National Museum of Wales, Geological Series No. 1. National Museum of Wales, Cardiff, 32 pp.

- Batman, S. 1582. Batman Vppon Bartholome, his Booke De Proprietatibus Rerum, Newly corrected, enlarged and amended: with such Additions as are requisite, vnto euery severall Booke: Taken foorth of the most approued Authors, the like heretofore not translated in English. Profitable for all Estates, as well as for the benefit of the Mind and the Bodie. Thomas East, London, 426 fol. [Georg Olms Reprint 1976].
- Batty Shaw, A. 1970. The Norwich School of Lithotomy. Medical History 4: 221-259.
- Batty Shaw, A. 1979. East Anglian bladder stone. Journal of the Royal Society of Medicine **72**: 222-228.
- Beasley, H. 1861. The Druggist's General Receipt Book: comprising a copious Veterinary Formulary; numerous recipes in patent and proprietarymedicines;druggist'snostrums,etc.; perfumery and cosmetics; beverages, dietetic articles, and condiments; Trade Chemicals, Scientific Processes, and an Appendix of useful tables. Fifth edition. John Churchill, London, viii + 494 pp.
- De Beauvais, Vincent. circa 1468. Speculum naturale. 3 volumes. The R-Printer (Adolph Rusch)), Strassburg. [author also known as Vincentius Bellovacensis].
- Best, M.R. & Brightman, F.H. 1973. The Book of Secrets of Albert Magnus of the Virtues of Herbs, Stones and Certain Beasts also a Book of the Marvels of the World. Clarendon Press, Oxford, xlviii + 128 pp.
- Blanckenhorn, M. 1890. Beiträge zur Geologie Syriens: Die Entwickelung des Kreide-systems in Mittel- und Nord-Syrien, nebst einem Anhang über den jurassischen Glandarienkalk. Cassel, 135 pp., 11 pls.
- Boccone, P. 1674. Recherches et Observations Naturelles, Lettre vingt sixieme. J.J. a. Wassberge, Amsterdam.
- De Boodt, A. B. 1609. Gemmarum et lapidum historia, qua non solum ortus, natura, vis et precium, sed etiam modus quo ex iis olea, salia, tincturae, essentiae, arcana et magisteria arte chymica confici possint, ostenditur. Typis Wechelianis, apud Claudium Marnium & heredes Joannis Aubrii, Hannovier, 294 pp.

- De Boodt, A.B. 1644. Le parfaict ioaillier, ou histoire des pierreries : où sont amplement descrites leur naissance, iuste prix, moyen de les cognoistre, & se garder des contrefaites, Facultez medicinales, & proprietez curieuses. Composé par Anselme Boece de Boot, Medecin de l'Empereur Rodolphe II. Et de nouveau enrichi de belles Annotations, Indices & Figures. Par André Toll, Doct. Med. de Leide [traduit du latin par J. Bachou]. Jean-Antoine Huguetan, Lyon, 746 pp.
- De Boodt, A. B. 1647. Gemmarum et lapidum historia. Quam olim edidit Anselmus Boetius de Boot. Ex officina Ioannis Maire, Lugduni Batavorum, 576 pp.
- Bright, T. 1580. A Treatise wherein is declared the sufficiencie of English Medecines, for cure of all diseases, cured with Medecine. Henrie Middleton, London, 48 pp.
- Bright, T. 1586. A Treatise of Melancholie. Containing the causes thereof, & reasons of the strange effects it worketh in our minds and bodies: with the phisicke cure , and spirituall consolation for such as have thereto adioyned an afflicted conscience. The difference betwixt it, and melancholie with diverse philosophicall discourses touching actions, and affections of soule spirit and body: the particulars whereof are to be seene before the booke. Thomas Vautrolier, London, 284 pp.
- Brookes, R. 1763. A New and Accurate System of Natural History. 6 vols. Volume 5: The Natural history of Waters, earths, Stones, Fossils and Minerals, with their Virtues, Properties, and Medicienal Uses, to which is added, the Method in which Linnaeus has treated these subjects. J. Newbery, London, xliii + 364 pp. + index.
- Brothwell, D. 1967. Evidence of Endemic Calculi in an Early Community, 349-351, in Brothwell, D. & Sandison, A.T. (eds.) Diseases in Antiquity: a survey of the diseases, injuries and surgery of early populations. Charles C. Thomas, Springfield, xix + 766 pp.
- Buchan, W. 1790. Domestic Medicine; or, A Treatise on the prevention and cure of diseases by regimen and simple medicines; withAn Appendix, containing a Dispensatory for the Use of Private Practitioners. Eleventh edition. A. Strahan; T. Cadell in the Strand; and J.

Balfour, and W. Creech at Edinburgh, London, xxxvi + 712 pp.

- Budge, E.A.T.W. 1930. Amulets and superstitions: the original texts with translations and descriptions of a long series of Egyptian, Sumerian, Assyrian, Hebrew, Christian, Gnostic and Muslim amulets and talismans and magical figures, with chapters on the evil eye, the origin of the amulet, the pentagon, the swastika, the cross (pagan and Christian), the properties of stones, rings, divination, numbers, the Kabbâlâh, ancient astrology, etc. Oxford University Press, London, xxxix + 543 pp. [Dover reprint 1978]
- Buhagiar, M. 1993. The St. Paul shipwreck controversy. An assessment of the source material. -Proceedings of History Week. [published 1997]. The Malta Historical Society, Malta.
- Bullein, W. 1562. Bulleins bulwarke of defence againste all sicknes, sornes, and woundes, that dooe daily assaulte mankinde, whiche bulwarke is kepte with Hillarius the gardiner, Health the phisician, with their Chyrurgian, to helpe the wounded soldiors (Here after insueth a little dialogue, betwene twoo men, the one called Sorenes, and the other Chyrurgj: concerning apostumacions, etc.--The booke of compoundes--The booke of the use of sicke men, and medicens). 4 parts, unpaginated. Jhon [sic] Kyngston, London.
- Caley, E.R. & Richards, J.F.C. 1956. Theophrastus on Stones. – The Ohio State University, Graduate School Monographs, Contributions in Physical Science, **1**: vii + 238 pp.
- Carie, W. 1580. The hammer for the stone: So named, for that it sheweth the most excellent remedie that ever was known for the same. Henrie Denham, London, unpaginated (23 pp).
- Cesi, F. 1618. De caeli unitate, tenuitate fusaque et pervia stellarum motibus natura ex sacris litteris epistola, in Scheiner (1630), 771-782; Altieri Biagi and Basile 1980, 9-35.
- Chaptal, M.I.A. 1800. Elements of Chemistry. Third edition. Volume III. vii + 408 pp. London, G.G. and J. Robinson.
- Charleton, W. 1668. Onomasticon zoicon, plerorumque animalium differentias et nomina propria pluribus linguis exponens. Cui accedunt

mantissa anatomica; et quaedam de variis fossilivm generibus. J. Allestry, London, 309 pp.

- Charras, M. 1678. The Royal Pharmacopoea, Galenical and Chymical, According to the practice Of the Most Eminent and Learned Physitians of France, And Publish'd with their several Approbations. By Moses Charas, the Kings Chief Operator in his Royal Garden of Plants. John Starkey, London, 272 + 245 pp.
- Cheselden, W. 1746. The Effects of the Lixivium Saponis, taken inwardly by a Man aged 75 Years, who had the Stone, and in whose Bladder, after his Decease, were found Two hundred and fourteen Stones. Philosophical Transactions of the Royal Society of London 44: 36-40.
- Ciantar, G.A. 1772. Malta Illustrata. Libro Primo e Secondo. In Malta nella Stamperia del Palazzo di S.A.S. MDCCLXXII per Giovanni Mallia suo Stampatore (Con Licenza dei Superiori). (Publisher and place of publication unknown).
- Cochrane, L.G. 1987. 35. Agostino Scilla, Vain Speculations Undeceived by the Senses, 543-564. In: Cochrane, E., Gray, C.M. & Kishlansky, M.A. (eds.) Readings in Western Civilisation. Vol. 6. Early Modern Europe: Crisis of Authority. University of Chicago Press, Chicago & London, viii + 608 pp.
- Condie, F. 1853. A Practical Treatise on the Diseases of Children. Fourth edition. Blanchard and Lea, Philadelphia, xii + 732 pp.
- Cook, J. 1770. The Natural History of Lac, Amber and Myrrh; with a plain account of the many excellent Virtues these three Medical Substances are naturally possessed of, and well adapted for the Cure of various Diseases incident to the Human Body; and a restorative Balsamic Tincture, which in many extraordinary Cases gives speedy Relief, as are fully described in the following Treatise. Publisher unknown, London, 31 pp.
- Corsi, F. 1833. Delle Pietre Antiche. Tipografia Salviucci, Roma. 432 pp.
- Crato, J. 1583. Consultationes medicae olim quidem Joannis Cratonis opera atque studio correctae, ampliataeque: nunc vero post secundae editionis appendicem et additiones, insigni novorum consiliorum auctario ex Ludovici Demoulini exornatae. H. Petri & P. Perna, (?) Basel, [12] p., [12], 1024, 137 (i. e. 138), [12] columns.

- Croll, O. 1669. A Treatise of Oswaldus Crollius of Signatures of Internal Things; or, A True and Lively Anatomy of the Greater and Lesser World. Printed for John Starkey at the Mitre in Fleet-Street, and Thomas Passenger at the Three Bibles upon London Bridge, London, [13] + 38 pp.
- Croll, O. 1670. Bazilica Chymica, & Praxis Chymiatricae, or Royal and Practical Chymistry in Three Treatises. Wherein All those excellent Medicines and Chymical Preparations are fully discovered, from whence all our modern Chymists have drawn their choicest remedies. Being A Translation of Oswaldus Crollius his Royal Chymistry, augmented and inlarged by John Hartman. To which is added his Treatise of Signatures of Internal Things, or a true and lively Anatomy of the greater and lesser World. As Also The Practice of Chymistry of John Hartman M.D. augmented and inlarged by his Son. All faithfully Englished by a Lover of Chymistry. Printed for John Starkey at the Mitre in Fleetstreet near Temple-Bar, and Thomas Passinger at the Three Bibles on London-Bridge, London, 180 + 37 + 186pp.
- DeCuba, J. 1473. Hortus Santitatis. J. Schönsperger, Augsburg, 358 leaves.
- Culpeper, N. 1659. Culpeper's School of Physick. Or The Experimental Practice of the whole Art. Wherein are contained all inward Diseases from the Head to the Foot, with their proper and effectuall Cures, such Diet set down as ought to be observed in Sickness or in Health. With other wayes for preserving of Life, in excellent Aphorismes, and approved Medicines, so plainly and easily treated of, that the Free-born Student rightly understanding this Method, may judge of the Practice of Physick, so far as it concerns himself, or the Cure of others, &c. A Work never before Publisht, very necessary for all that desire to be rightly informed in Physick, Chyrurgery, Chymistry, &c. N. Brook, London, 361 pp.
- Culpeper, N. 1651. A directory for midwives: or a guide for women, in their conception, bearing, and suckling their children. Peter Cole, London, 217 pp.
- Culpeper, N. 1661. Pharmacopoeia Londinensis: or, the London dispensatory further adorned by the studies and collections of the Fellows, now living of the said colledg [sic]... In which is printed, I. The vertues, qualities, and properties

of every simple... VI. The Latin names of every one of the compounds /... By Nich. Culpeper... In this impression, 1661. There is added, to the compounds, many vertues and uses. By divers learned W.R.A.C.J.W., doctors of physick... And, by Abdiah Cole. London: Peter and Edward Cole, London, [14] + 229 + [13] pp.

- Dalton, O.M. 1912. Franks Bequest. Catalogue of the finger rings, early Christian, Byzantine, Teutonic, Mediaeval and later, bequeathed by Sir Augustus Wollaston Franks, K.C.B., in which are included the other rings of the same periods in the Museum. British Museum, London, lvii + 366 pp., 30 pls.
- Delsate, D. 1999. L'ichthyofaune du Toarcien luxembourgeois. Cadre général et catalogue statistique. Travaux scientifiques du Musée national d'histoire naturelle de Luxembourg 30: 1-101.
- Delsate, D. 2005. Biostratigraphie et Paléontologie de l'Hettangien en Belgique et au Grand –Duché de Luxembourg. Memoirs of the Geological Survey of Belgium 51: 1-93.
- Delsate, D., Duffin, C.J. & Weis, R. 1999. Les collections paléontologiques du Musée national d'histoire naturelle de Luxembourg. Fossiles du Trias et du Jurassique. Travaux scientifiques du Musée national d'histoire naturelle de Luxembourg 32: 1-246.
- Delsate, D., Duffin, C.J. & Weis, R. 2001. Paris Basin Liassic Fishes 1:A new microvertebrate fauna from the Middle Hettangian (Early Jurassic) of Fontenoille (Province of Luxembourg, south Belgium). Abstract Volume, III International Meeting on Mesozoic Fishes. Systematics, Palaeoenvironments and Biodiversity. Serpiano (TI-CH), 26-31 August 2001. 1 page.
- Delsate, D., Duffin, C.J. & Weis, R. 2002. A new microvertebrate fauna from the Middle Hettangian (Early Jurassic) of Fontenoille (Province of Luxembourg, south Belgium). Memoirs of the Geological Survey of Belgium 48: 1-83.
- Devi, R.S., Narayan, S., Mohan, K.V., Sabitha, K.E. & Devi C.S. 2003. - Effect of a polyherbal formulation, Ambrex, on butylated hydroxyl toluene (BHT) induced toxicity in rats. Indian Journal of Experimental Biology 41 (11): 1294-1299.

- Duffin, C.J. 2003. The Toadstone. 15-16, Abstracts of the 51st Symposium of Vertebrate Palaeontology and Comparative Anatomy, Oxford University Museum of Natural History 17th-19th September 2003.
- Duffin, C.J. 2005. The Western Lapidary Tradition in early Geological Literature: Medicinal and Magical Minerals. Geology Today 21 (2): 60-64.
- Duffin, C.J. 2006a.- Lapis Judaicus or the Jew's stone: the folklore of fossil echinoid spines. Proceedings of the Geologist's Association 117: 265-275.
- Duffin, C.J. 2006b.- Silicate Minerals. An Overview. Occasional Papers of the British Micromount Society 21: 1-38.
- Duffin, C.J. 2006c. Stones for the Stone: minerals and fossils in the treatment of urinary calculi. Pharmaceutical Historian 36 (4): 56-60.
- Duffin, C.J. 2007. Alectorius: The Cock's Stone. Folklore 118:325-344.
- Duncan, A. 1806. The Edinburgh New Dispensatory: containing I. The Elements of Pharmaceutical Chemistry, II. The Materia Medica; or the Natural, Pharmaceutical, and Medical History, of the Different Substances Employed in Medicine. III. The Pharmaceutical Preparations and Compositions. Third edition. Bell and Bradfute, Edinburgh, xvi + 762 pp.
- Edelstein, L. 1943. Hippocratic Oath: Text, Translation and Interpretation. Supplements to the Bulletin of the History of Medicine No. 1. Johns Hopkins Press, Baltimore, vii + 64 pp.
- Ehrhard, B. 1727. Balthasaris Ehrharti de belemnitis Suevicis dissertatio: Qua imprimis in obscuri hactenus fossilis naturam iquiritur; dein et haud paucae observationes universum marino-terrestrium censum; itemque lithographiae modernae historiam spectantes exhibentur. David Raymund Merz & Johann Jacob Mayer, Augustae Vindelicorum (Augsburg), 57pp.
- Eicholtz, D.E. 1965. Theophrastus, De lapidibus. Oxford (Oxford University Press).
- Eicholtz, D.E. 1967. Some Mineralogical Problems in Theophrastus' De Lapidibus. Classical Quarterly **17**: 103-109.

- Ellenberger, F. 1996. History of Geology. Volume 1. A.A. Balkema Publishers, Brookfield, vii + 299pp.
- Eschenbach, W. von. 2004. Parcival. London, Penguin Classic. 448 pp.
- Ettlinger, E. 1939. British Amulets in London Museums. Folklore 50 (2): 148-175.
- Evans, J. 1922. Magical Jewels of the Middle Ages and the Renaissance particularly in England. Clarendon Press, Oxford, 264 pp.
- Evans, J. & Serjeantson, M.S. 1933. English Mediaeval Lapidaries. Early English Text Society, London, xii + 205 pp.
- Felix, J. 1903. Die Anthozoen fauna des Glandarienkalks. Beiträge zur Paläontologie und Geologie Österreich-Ungarns und des Orient 15 (4): 165-183.
- Felter, H. & Lloyd, J. U. 1984. King's American Dispensatory. 2 volumes. Eclectic Medical Publications, 2172 pp. [Reprint of 11th edition]
- Fenn, P.M. 1986. On the origin of graphic granite. American Mineralogist 71: 325-330.
- Fraas, O. 1878. Geologische Beobachtungen am Libanon. Aus dem Orient. II Theil. Stuttgart, 136 pp.
- Freedburg, D. 2002. The Eye of the Lynx. Galileo, his friends, and the beginnings of modern Natural History. Chicago University Press, Chicago, xii + 513 pp.
- Fuller, T. 1710. Pharmacopoeia extemporanea: or, a body of prescripts. In which forms of select remedies, accommodated to most intentions of cure, are propos'd. Printed for B. Walford, London, 443 pp.
- Gardner, G.B. 1942. British Charms, Amulets and Talismans. Folklore 53 (2): 95-103.
- George, W. & Yapp, B. 1991. The Naming of the Beasts. Natural History in the mediaeval bestiary. Duckworth, London, xiv + 231 pp.
- Gérard, A. 1842.- Observations et experiences sur la virtu de l'ambre jaune dans une maladie nerveuse de forme convulsive. Journal des connaissances médico-chirurgicales 9 (1): 14-17.
- Gesner, C. 1559. The treasure of Euonymus, conteyninge the wonderfull hid secretes of nature, touchinge the most apte formes to

prepare and destyl medicines, for the conseruation of helth: as quintessence, aurum potabile, hippocras, aromatical wynes, balmes, oyles perfumes, garnishyng waters, and other manifold excellent confections. Whereunto are ioyned the formes of sondry apt fornaces, and vessels, required in this art. Translated (with great diligence, & laboure) out of Latin, by Peter Morwyng felow of Magdaline Colleadge in Oxford. Iohn Daie, London, 408 pp. [1969 reprint by Da Capo Press, New York].

- Gesner, C. 1565a. De Rerum Fossilium, Lapidum et Gemmarum, figures et similitudinibus Liber: non solum Medicis, sed omnibus rerum Naturae ac Philiogiae studiosus, utilis et jucundus futurus. Tiguri, Zürich, 169 leaves.
- Gesner, C. 1565b. Sancti Patrise Epiphanii Episcopi Cypri Ad Diodorum Tyri episcopum, De XII. Gemmis, quae erant in veste Aaronis, Liber Graecus, & è regione Latinus, Iola Hierotarantino interprete: cum Corollario Conradi Gesneri. Jacobus Gesnerus, Tiguri, [4] + 28 leaves.
- Gesner, C. 1699. Thierbuch: Abbildung aller vierfuessigen. Sowohl zahmer als wilder Thiere, welche in allen vier Theilen der Welt auff dem Erdboden und in etlichen Wassern zu finden, sampt einer aussfuehrlichen Beschreibung. Wilhelm Serlins, Frankfurt am Main, 392 pp. [Schlütersche Verlagsanstalt reprint, 1995]
- Giorgi, Abbate I. 1730. Traditionis Melitensis, in Diatribe de Lapillis Afro-Melitensibus, qui serpentem oculi et libguae a Paulo ... in saxum durato a volgo reperiuntur, in D. Paulus Apostolus in mari quod nunc Venetus sinus dictur naufragus et Melitae Dalmatensis insulae post naufragum. Publisher unknown, Venice.
- Goldfuss, A. 1826. Petrefacta Musei Universitatis Regiae Borussicae Rhenanae Bonnensis nec non Hoeninghusiani Crefeldensis, Iconibus et descriptionibus illustrati [Abbildungen und Beschriebungen der Petrefacten des Museums der Königl. Preusischen Rheinischen Universität zu Bonn und des Hoeninghausischen zu Crefeld]. Arnz, Dusseldorf, 252 pp.
- Gould, S.J. 2000. The Lying Stones of Marrakech. Penultimate reflections in Natural History. Jonathan Cape, London, 371 pp.

- Gregorová, R. 2006. Příběhy zkamenělin. O ropuším kameni, hadím vejci a tajemném jednorožci. Brno, Moravské zemské museum, 125 pp.
- Gregory, J.W. 1891. The Maltese Fossil Echinoidea, and their evidence on the correlation of the Maltese rocks. Transactions of the Royal Society of Edinburgh 36 (3), 585-639.
- Grew, N. 1681. Musaeum Regalis Societatis. Or a Catalogue and Description of the Natural and Artificial Rarities belonging to the Royal Society and preserved at Gresham Colledge. W. Rawlins, London, 387 pp + 31 pls.
- Gunther, R.T. 1968. The Greek Herbal of Dioscorides illustrated by a ByzantineA.D. 512, Englished by John Goodyer A.D. 1655, Edited and first printed A.D. 1933. Hafner, London, ix + 701 pp.
- Haddow, J.G. 1891. Amber: All About It. Cope's Smoke Room Booklets number 7. Cope's Tobacco Plant, Liverpool, 59 pp.
- Hahn, D. 2003. The Tower Menagerie. Simon & Schuster UK Ltd, London, 240 pp.
- Harpes, J. 1954. Vieilles officines et vieux apothicaires de Luxembourg. Bulletin de la Société des Sciences Médicales, mars 1954 : 81-100.
- Hartmann, P.J. 1677. Succini Prussici physica et civilis historia cum demonstratione ex autopsia et intimiori rerum experientia deducta. Impensis Martini Hallervordi, typis Johannis Andreae, Frankfurt, 291 pp.
- Heather, P.J. 1931. Precious Stones in the Middle-English verse of the Fourteenth Century. Folk-Lore 42 (3): 217-264, 345-404.
- Hegele, A. 1997. Donnerkeil und Teufelsfinger. Belemniten in Volksglauben und Volksmedizin. Fossilien 1997 (1): 21-26.
- Heybroek, F. 1942. La Géologie d'une partie du Liban Sud. Leidsche Geologische Mededeelingen 12 (2): 251-470.
- Hildburgh, W.L. 1906. Notes on Spanish Amulets. Folklore 17 (4): 454-471.
- Hildburgh, W.L. 1908. Notes on Some Flemish Amulets and Beliefs. Folklore 19 (2): 200-213.
- Hildburgh, W.L. 1951. Some Spanish Amulets Connected with Lactation. Folklore 62 (4): 430-448.

- Hill, J. 1751a. A history of the materia medica. Containing descriptions of all the substances used in medicine, their origin, their characters when in perfection, the signs of their decay, their chymical analysis and an account of their virtues, and of the several preparations from them now used in the shops. T. Longman, C. Hitch and L. Hawes, London, iv + 895 pp.
- Hill, J. 1751b. A review of the works of the Royal Society of London, containing animadversions on such of the papers as deserve particular observation... under the several heads of arts, antiquities, medicine, miracles, zoophytes, animals, vegetables, minerals. R. Griffiths, London, viii + 265 pp.
- Hill, J. 1756. Theophrastus's History of stones. With an English version, and critical and philosophical notes, including the modern history of the gems, &c, described by that author, and of many other of the native fossils. To Which are Added, Two Letters: I: On the Colours of the Sapphire and Turquoise. II. Upon the Effects of Different Menstruums on Copper. C. Davis, London, xxiii + 211 pp.
- Hill, J. 1759. The distinct symptoms of the gravel and stone, explained to the patient; in all their stages and circumstances. With the conduct of life necessary to prevent the encrease of the complaint. And safe and effectual medicines, easily prepared at home, particularly the use of sparry waters for the disorder. J. Davis and M. Cooper, London, [2] + 1 + 51 pp.
- Home, E. 1810. XXXVIII. The Case of a Man who died in consequence of the Bite of a Rattle-snake: with an Account of the Effects produced by the Poison. Philosophical Magazine **36**: 209-218.
- Hudson, N. 1954. An Early English Version of Hortus Sanitatis. Bernard Quaritch Limited, London, xxx + 164 pp.
- Hunt, T. 1990. Popular Medicine in Thirteenthcentury England. Introduction and Texts. D.S. Brewer, Cambridge, xi + 466 pp.
- Ibn Al-Baytar 1874.- Kitab al-jami' li-mufradat aladwiya wal-agdiya. Volume III. Bulaq, Cairo. [In Arabic]
- Imperato, F. 1672. Historia Naturale di F.I. Napolitano nella quale ordinatamente si tratta della diversa conditione di miniere, pietre pretiose et alter curiosita. Con varie Historia di plante

e animali, fin hora non date in luce. In questa seconda impressione aggiontovi da Gio. Maria Ferro spetiale alla Sanita, alcune annotazioni alle piante nel libro vigesimo ottavo. Combi e La Nou, Venezia, 696 pp.

- Jainu, M. & Shyamala Devi, C.S. 2004. Effect of ambrex (an amber based formulation) on gastric mucosal damage: role of antioxidant enzymes and lipid profile. Indian Journal of Physiology and Pharmacology **48** (3): 343-347.
- Jonstonus, J. 1657. An History of the Wonderful Things of Nature: Set forth in Ten severall Classes. John Streater, London, 353 pp.
- Jonstonus, J., & Ruysch, H. 1718. Theatrum universale omnium animalium, piscium, avium, quadrupedum, , exanguium, aquaticorum, insectorum, et angium, CCLX. tabulis ornatum ex scriptoribus tam antiquis quam recentioribus, Aristotele, Theophrasto, Dioscoride, Aeliano, Oppiano, Plinio, Gesnero, Aldrovando, Wottonio, Turnero, Mouffeto, Agricola, Boetio, Baccio, Ruveo, Schonfeldio, Freygio, Mathiolo, Tabernomontano, Bauhino Ximene, Bustamantio, Rondeletio, Bellonio, Caesio, Theveto, Margravio, Pisone, & aliis maxima curâ à J. Jonstonio collectum, ac plus quam trecentis piscibus [& animalibus] nuperrime ex Indiis Orientalibus allatis, ac nunquam antea his terris visis, locupletatum; enumeratione morborum, quibus cum medicamina ex his animalibus petuntur, ac notitiâ animalium, ex quibus vicissim remedia præstantissima possunt capi; cura Henrici Ruysch M.D. Amstelaed.VI. partibus, duobus tomis, comprehensum. 6 pts. in 2 volumes. Prostat apud R. & G. Wetstenios, Amstelædami, 270 leaves of plates.
- Kennedy, C.B. 1976. A Fossil for What Ails You. Fossils Magazine 1 (1): 42-57.
- Keut, N. & Jagt, J.W.M. 1998. Late Campanian belemnite faunas from Liège - Limburg (NE Belgium, SE Netherlands). Belgian Geological Survey, Professional Paper 287: 1-32.
- Kieckhefer, R. 1990. Magic in the Middle Ages. Cambridge University Press, Cambridge, x + 219 pp.
- King, C.W. 1860. Antique Gems: their origin, uses and value as Interpreters of Ancient History; and as illustrative of Ancient Art: with hints to gem collectors. John Murray, London, lxiv + 498 pp.

- Kiple, K.F. 1997.- Scrofula: The King's Evil and Struma Africana: 44-49, in Kiple, K.F. (ed.), Plague, Pox and Pestilence. Weidenfeld & Nicolson, London, 176 pp.
- Krumbeck, L. 1905. Die Brachiopoden- und Molluskenfauna des Glandarienkalkes. Beiträge zur Paläontologie und Geologie Österreich-Ungarns und des Orients 18 (4): 165-183.
- Kühn, C.G. 1965. Claudii Galeni Opera Omnia. Volume 13. Georg Olms, Hildesheim, 1058 pp.
- Kunz, G.F. 1913. The Curious Lore of Precious Stones, being a description of their sentiments and folk lore, superstitions, symbolism, mysticism, use in medicine, protection, prevention, religion, and divination, crystal gazing, birthstones, lucky stones and talismans, astral, zodiacal and planetary. Lippincott, Philadelphia, xiv + 406 pp. [Dover reprint, 1971].
- Kunz, G.F. 1915. The Magic of Jewels and Charms. Lippincott, Philadelphia, 422 pp. [Dover reprint, 1997].
- De Laet, J. 1647. Gemmarum et lapidum historia.
 Quam olim edidit Anselmus Boetius de Boot...
 / Postea Adrianus Tollius... recensuit; figuris melioribus, et commentariis pluribus illustravit, & indice auxit multo locupletiore. Ex officina Ioannis Maire, Lugduni Batavorum, 4 p. l., 576, [22] p., 2 l., [60], 210, [6] p.
- Lankester, E.R. 1920. More Science from an Easy Chair. Methuen, London, xii + 295 pp.
- Lawrence, G. 1993. Surgery (Traditional): 961-983, in Bynum, W. & Porter, R. (eds.) Companion Encyclopaedia of the History of Medicine. 2 vols. Routledge, London & New York.
- Lazarus, L.H. & Attila, M. 1993. The Toad, Ugly and venomous, wears yet precious jewel in his skin. Progress in Neurobiology 41: 473-507.
- Lémery, N. 1714. Traité universel des drogues simples, mises en ordre alphabetique. Où l'on trouve leurs differens noms, leur origine, leur choix, les principes qu'elles renferment, leurs qualitez, leur étimologie, et tout ce qu'il y a de particulier dans les animaux, dans les vegetaux et dans les mineraux. Ouvrage dépendant de la Pharmacopée universelle. Laurent d'Houry, Paris, 922 pp.

- Leonardus, C. 1502. Speculum lapidum. Lxvi leaves. J.B. Sessa, Venice, Lxvi leaves.
- Leonardus, C. 1750. The mirror of stones; in which the nature, generation, properties, virtues and various species of more than 200 different jewels, are distinctly described. Also certain and infallible rules to know the good from the bad, how to prove their Genuineness, and to distinguish the Real from the Couterfeit. Extracted from the works of Aristotle, Pliny, Isiodorus, Dionysius Alexandrinus, Albertus Magnus etc.../ by Camillus Leonardus; Now first translated into English. J. Freeman, London, 240 pp. [Translation of Leonardus, C. (1502): Speculum lapidum][Metatron reprint 1983].
- Lev, E. 2002. Medicinal Exploitation of Inorganic Substances in the Levant in the Mediaeval and Early Ottoman Periods. Adler Museum Bulletin 28 (2-3): 11-16.
- Lev, E. 2003. Medicinal Substances in Jerusalem from early times to the present day. BAR International Series. Archaeopress, Oxford, viii + 150 pp.
- Lev, E. & Amar, Z. 2000. Ethnopharmacological survey of traditional drugs sold in Israel at the end of the 20th century. Ethnopharmacology 72: 191-205.
- Lev, E. & Amar, Z. 2002. Ethnopharmacological survey of traditional drugs sold in the Kngdom of Jordan at the end of the 20th century. Ethnopharmacology 82 (2-3): 131-145.
- Lev, E. & Dolev, E. 2002. Use of Natural Substances in the Treatment of Renal Stones and Other Urinary Disorders in the Mediaeval Levant. American Journal of Nephrology 22: 172-179.
- Ley, W. 1951. Dragons in Amber. Further Adventures of a Romantic Naturalist. Sidgwick & Jackson Ltd, London, viii + 328 pp.
- Lindsay, W.M. 1911. Isidori Hispalensis Episcopi Etymologiarum Sive Originum. Libri XX. Volume 2. Clarendon Press, Oxford, unpaginated. [Oxford University Press Reprint 1985].
- Linnaeus, C. 1758. Systema Naturae, Ed. X. (Systema naturae per regna tria naturae, secundum classes, ordines, genera, species, cum characteribus, differentiis, synonymis, locis.). Holmiae, ii + 824 pp.

- Lovell, R. 1661. Panmineralogicon or An Universal History of Minerals. Containing the summe of all Authors, both Ancient and Moderne, Galenical and Chymical, touching Earths, Metals, Semimetalls, with their natural and artificial excrements, Salts, Sulphurs, and Stones, more pretious and lesse pretious &c. Shewing their Place, Matter, Names, Kinds, Temperatures, Virtues, Choice, Use, Dose, Danger, and Antidotes. Joseph Goodwin: Oxford. 152 pp.
- Lupton, T. 1627. A thousand Notable things of sundrie sortes: Whereof some are wonderfull, some strange, some pleasant, divers necessary, a great sort profitable, and many very precious. Printed for E. All-de for N. Fosbrooke, by the Assignes of Io: Wright and R. Bird, London, 174 pp. + Table (19 pp.).
- Lüschen, H. 1979. Die Namen der Steine. Das Mineralreich im Spiegel der Sprache. Ott Verlag, Thun, 380 pp.
- Lyttle, T., Goldstein, D. & Gartz, J. 1996. Bufo Toads and Bufotenine: Fact and Fiction Surrounding an Alleged Psychedelic. Journal of Psychoactive Drugs 28 (3):267-290.
- Manoncour, S. de 1776. Observations Sur les Serpens de la Guianne, & sur l'efficacité de l'Eau de Luce pour en guérir la morsure. Observations sur la Physique, sur l'Histoire Naturelle et sur les Arts. 8: 469-476.
- Maplet, J. 1567. A Greene Forest or a naturall Historie, Wherein may bee seene first the most sufferaigne Vertues in all the whole kinde of Stones & Mettals: next of Plants, as of Herbes, Tress, and Shrubs, Lastly of Brute Beastes, Foules, Fishes, creeping Wormes, and Serpents, and that Alphabetically: so that a Table shall not neede. Compiled by John Maplet, M. of Arte and student in Cambridge: entending hereby that God might especially be glorified: and the people furdered. 1930 reprint with an Introduction by W.H. Davies. The Hesperides Press, London, 185 pp.
- Marzell, H. 1963. Der Luchs und der Luchsstein. Bayerisches Jahrbuch für Volkskunde 1963:71-75.
- Mattioli, P.A. 1565. Petri Andreæ Matthioli Senensis medici, Commentarii in sex libros Pedacii Dioscoridis Anazarbei de medica materia iam denuo ab ipso autore recogniti

et locis plus mille aucti. Adiectis magnis, ac nouis plantarum, ac animalium iconibus, supra priores editiones longè pluribus, ad viuum delineatis. Accesserunt quoque ad margines græci contextus quàm plurimi, ex antiquissimis codicibus desumpti, qui Dioscoridis ipsius deprauatam lectionem restituunt. Cum locupletissimis indicbus. Ex officina Valgrisiana, Venetiis, [172] + 1491 pp.

- McCallum, R.I. 1999. Antimony in Medical History. Bishop Aukland, The Pentland Press, 112 pp.
- Melville, A.D. 1987. Ovid. Metamorphoses. Oxford University Press, Oxford, xxxvii + 480 pp.
- Merian, M. 1718. Theatrum universale omnium Animalium. 2 volumes. R. & G. Wetstenios, Amsterdam, 270 leaves of plates.
- Monro, D. 1767. An Account of Some Neutral Salts Made with Vegetable Acids, and with the Salt of Amber; Which Shews That Vegetable Acids Differ from One Another; and That the Salt of Amber is an Acid of a Particular Kind, and Not the Same with That of Sea Salt, or of Vitriol, as Alledged by Many Chemical Authors. Philosophical Transactions of the Royal Society of London, 57: 479-516.
- Moore, W. 2005. The Knife Man. The Extraordinary Life and Times of John Hunter, Father of Modern Surgery. Bantam Press, London, xiii + 482 pp.
- Mosan, J. 1598. Praxis Medicinae universalis; or A generall Practise of Physicke: Wherein are conteined all inward and outward parts of the body, with all the accidents and infirmities that are incident unto them, even from the crowne of the head to the sole of the foote; Also by what means (with the help of God) they may be remedied: very meete and profitable, not only for all Physitions, Chirurgions, Apothecaries, and Midwives, but for all other estates whatsoever. The like whereof as yet in english hath not beene published. Compiled and written by the most famous and learned Doctour Christopher Wirtzung, in the Germane tongue, and now Translated into English, in divers places corrected, and with many additions, illustrated and augmented, by Iacob Mosan, Doctor in the same facultie. Edmund Bollifant, London, 790 pp.

- Muntner, S. 1966. The Medical Writings of Moses Maimonides. Volume 2. Treatise on Poisons and Their Antidotes. J.B. Lippincott Company, Philadelphia, 135 pp.
- Murray, H., Wilson, J., Greville, R.K., Prof. Jameson, Ainsley, W., Rhind, W., Prof. Wallace, & Dalrymple, C. 1832. - Historical and Descriptive Account of British India, from the most remote period to the present time: including a narrative of the early Portuguese and English voyages, the revolutions in the Mogul Empire, and the origin, progress, and establishment of the British Power; with illustrations of the Zoology, Botany, Climate, Geology, and Mineralogy. Also medical observations. – an account of the Hindoo astronomy – the trigonometrical surveys – and the navigation of the Indian seas. Volume III. J. & J. Harper, New York, 379 pp.
- Murray, J. 1810. A System of Materia Medica and Pharmacy. Volume 2. William Laing, J. Anderson, J. Bathgate, Brown and Crombie, and A. Black, Edinburgh, 511 pp.
- Narayan, S., Devi, R.S., Jainu, M., Sabitha, K.E. & Shyamala Devi, C.S. 2004. - Protective effect of a polyherbal drug, ambrex in ethanol- induced gastric mucosal lesions in experimental rats. Indian Journal of Pharmacology 36 (1): 34-37.
- Nicols, T. 1652. A lapidary: or, the history of pretious stones: with cautions for the undeceiving of all those that deal with pretious stones. T. Buck, Cambridge, 239 pp.
- Nicols, T. 1659. Gemmarius Fidelius, or the Faithful Lapidary, Experimentally describing the richest Treasures of Nature in an Historical Narration. Of the several Natures, Vertues and Qualities of all Pretious Stones. With an Accurate discovery of such as are Adulterate and Counterfeit. Henry Marsh, London, 239 pp.
- Niedermann, M. 1968. Marcellus über Heilmittel. 2 volumes. Akademie-Verlag, Berlin.
- Oakley, K.P. 1965. Folklore and Fossils. Antiquity 39: 9-16: 117-125.
- Oakley, K.P. 1978. Animal Fossils as Charms, in Porter, J.R. & Russell, W.M.S. (eds.), Animals in Folklore. 208-240, 276-281. Folklore Society, London, 293 pp.
- Oakley, K.P. 1985. Decorative and Symbolic Uses of Fossils. Selected Groups, mainly Invertebrate.

Pitt Pivers Museum, University of Oxford, Occasional Papers on Technology 13: xi + 99 pp.

- O'Connor, B. 2004. Sir John Hill: 144-147, in Oxford Dictionary of National Biography, 27. Oxford University Press, Oxford, 1006 pp.
- O'Dowd, M.J. 2000. The History of Medications for Women: Materia Medica Woman. Taylor & Francis Ltd., London, 570 pp.
- Ogden, M. S. (ed.) 1938. The "Liber de Diversis Medicinis" in the Thornton Manuscipt (MS. Lincoln Cathedral A.5.2). The Early English Text Society, London, xxxi + 163 pp.
- Parkinson, J. 1833. Organic Remains of a Former World. An examination of the mineralized remains of the vegetables and Animal of the Antediluvian World; generally termed Extraneous Fossils. Volume 3 (2nd Edition). M.A. Nattalli, London, xii + 467 pp. [Arno Press reprint 1978].
- Parrish, J. 1827. Article IV. On Infantile Convulsions arising from Spasm of the Intestines. North American Medical and Surgical Journal, 3: 51-61.
- Passera, F.F. 1688. Il nuovo tesoro degl'arcani farmacologici galenici, e chimici, ò spargirici. Divisa in tre libri. Giovanni Parè, Venezia, [8] + 865 col., [1] p.; [4] + 688 col., [28] pp.
- Periera, J. 1842. The Elements of Materia Medica and Therapeutics. Volume 1. Second edition. Longman, Brown, Green and Longmans, London, xlii + 1926 pp.
- Pfeiffer, F. 1994. Konrad von Megenburg. Das Buch der Natur. Die erste Naturgeschichte in deutscher Sprache. Georg Olms, Hildesheim, Zürich & New York, lxiv + 808 pp.
- Pizzetta, J. 1894. Galerie des naturalistes: histoire des sciences naturelles depuis leur origine jusqu' a nos jours. 2nd edition. A. Hennuyer, Paris, 410 pp.
- Plot, R. 1677. The natural history of Oxford-shire, being an essay toward the natural history of England. Printed at the theater... and... to be had there: and in London at Mr. S. Miller's, Oxford, 358 pp.
- Plot, R. 1705. The natural history of Oxford-shire, being an essay toward the natural history of England. 2nd edition. Printed by Leon. Lichfield,

for Charles Brome at the Gun near the West-End of St Paul's Church, and John Nicholson at the King's-Arms in Little-Britain, Oxford, 366 pp. [Paul Minet reprint 1972]

- Pickering, D. 1763. The Statutes at Large from the Thirty-Ninth Year of Q. Elizabeth, to the Twelfth Year of K. Charles II. Inclusive. To which is prefixed, a Table containing the Titles of all the Statutes during that period. Volume VII. Cambridge, Joseph Bentham. 512 pp.
- Pomet, P. 1694. Histoire Generale des Drogues, traitant des Plantes, des Animaux, & des Mineraux; ouvrage enrichy de plus de quatre cent Figures en Taille-douce tirees d'apres Nature; avec un discours qui explique leurs differens Noms, les Pays d'ou elles viennent. La maniere de connoitre les Veritables d'avec les Falsifiees, & leurs proprietez, ou l'on decouvre l'erreur des Anciens & des Modernes; Le tout tres utile au Public. 3 Livres. 1 st part; 2nd part (des Animaux); 3rd part (Fossiles, Mineraux & Bitumens). Paris (Jean-Baptiste Loyson & Augustin Pillon, Paris, 304 pp + 116 pp + index.
- Pomet, P. 1695. Catalogue des drogues simples et compos'ees. The author, Paris, 75 pp.
- Pomet, P. 1737. A compleat history of Druggs, written in French by Monsieur Pomet chief druggist to the late French King Lewis XIV, to which is added what is further observable on the same subject, from Messrs. Lemery, and Tournefort, divided into three classes, vegetable, animal and mineral; with their use in Physicke, Chymystry, pharmacy, and several other arts. Illustrated with above four hyndred copper cutts... Done into English from the originals. 3rd edition. 2 volumes in one. London (J. & J. Bonwicke, R. Wilkin (etc.), London.
- Pomet, P. 1748. A complete history of drugs. Written in French by monsieur Pomet, chief druggist to the late French King Lewis XIV. To which is added what is further observable on the same subject, from mess. Lemery and Tournefort, divided into three classes, vegetable, animal, and mineral; with their use in physic, chemistry, pharmacy, and several other arts. Illustrated with above four hundred copper-cuts. A work of very great use and curiosity. Done into English from the originals. 4th edition. Printed for J. and J. Bonwicke, S.

Birt, W. Parker, C. Hitch, and E. Wicksteed, London, xx + 220 + 202 pp.

- Pozzi, G. 1979. Hermolai Barbari Castigationes Plinianse et in Pomponium Melam. 2 volumes. Patavii, In aedibus Antenoreis.
- Price, D. 1989. John Woodward and a surviving British geological collection from the early eigtheenth century. Journal of the History of Collections 1 (1): 79-95.
- Quincy, J. 1728. Pharmacopoeia Officinalis & Extemporanea: Or, A Complete English Dispensatory, in Four Parts. 7th Edition. J. Osborn & T. Longman, London, xv + 674 pp + index.
- Ragazzi, E. 1998. Ambra: mito e realtà. Studi e Ricerche – Associazione Amici del Museo – Museo Civico "G. Zannato" Montecchio Maggiore (VI): 7-16.
- Ragazzi, E. 2000. L'ambra nella medecina del passato. 47-52. In Pontin, C. & Celi, M. (eds.), Ambra: scrigno del tempo. Cierre edizioni, Roma, 72 pp.
- Ragazzi, E. 2005. L'Ambra Farmaco Solare. Zielo Edizioni, Padova, 114 pp.
- Rätsch, C. & Guhr, A. 1989. Lexikon der Zaubersteine. Akademische Druck – u. Verlagsanstalt Graz, Austria, 204 pp.
- Raumer, F. Von. 1835. Historisches Taschenbuch 6. Brockhaus: Leipzig, 548pp.
- Rawcliffe, C. 1999. Medicine and Society in later Mediaeval England. Sandpiper Books, London, xvi + 241 pp.
- Raynald, T. 1552. The Byrth of mankind, otherwise named the womans Boke. Newly set forth, corrected and augmented, whole contentes ye may reade in thee Table of the Boke, and moste playnely in the Prologue. Publisher and place not indicated, unpaginated.
- Rice, P.C. 1980. Amber. The Golden Gem of the Ages. Van Nostrand Rheinhold Company, New York, x + 289 pp.
- Riddle, J.M. 1964. Amber. An Historical-Etymological Problem. 110-120. Laudatores Temporis Acti. Studies in Memory of Wallace Everett Caldwel, Professor of History at the University of North Carolina by His Friends and Students. Chapel Hill.

- Riddle, J.M. 1973. Amber in ancient Pharmacy. The Transmission of Information About a Single Drug. A Case Study. Pharmacy in History 15 (1): 3-17.
- Riddle, J. M. 1977. Marbode of Rennes' (1035-1123) De Lapidibus considered as a medical treatise with Text, commentary and C. W. King's translation together with text and translation of Marbode's minor works on stones. Sudhoffs Archiv, 20: xii + 144 pp.
- Riethe, P. 1997. Das Buch von den Steinen. Hildegard von Bingen ; nach den Quellen übersetzt und erläutert von Peter Riethe. Otto Müller, Salzburg, 204 pp.
- Rudwick, M. J. S. 1976. The Meaning of Fossils. Episodes in the History of Paleontology. 2nd edition. Science History Publications, New York, 287 pp.
- Russo, A. 1997. L'Ambra, Medicamento e Profumo. Atti Memorie della Accademia Italiana della Farmacia 14 (3): 189-207.
- Scanlan, J.J. 1987. Albert the Great. Man and the Beasts. De Animalibus (Books 22-26). Mediaeval and Renaissance Texts and Studies, New York, 516 pp.
- Schlotheim, E.T. von 1813. Beiträge zur Naturgeschichte der Versteinerungen in geognostischer Hinsicht. Leonhard's Taschenbuch der Mineralogie 7: 1-134.
- Scholtz, L. 1610. Consiliorum medicinalium, conscriptorum a praestantissimis atque exercitatissimis nostrorum temporum medicis liber singularis. Nunc primum studio & opera. Laurentii Scholzii a Rosenaw med. Vratisl. hoc modo in lucem editus. Typis Wechelianis, apud haeredes Joannis Aubrii, Hanoviae, [34] l., [582 p.], [9] l.
- Scilla, A. 1670. La Vana Speculazione Disingannata Senso. Lettera Risponsiva Circa I Corpi Marini, che Petrificati si trovano in varij luoghi terrestri. Andrea Collichea, Napoli, 163 pp, 28 pls.
- Scilla, A. 1724. De Corporibus Marinis Lapidescentibus quae defossa reperiuntur, auctore Augustino SCILLA addita dissertatione Fabii Columnae De Glossopetris. Antonii de Rubeis, Romae, 73 pp, 27 pls. [Arno Press reprint 1980 of the 1752 printing].

- Scott, W. 1802. Minstrelsy of the Scottish Border: consisting of historical and romantic ballads, collected in the southern counties of Scotland, with a few of modern date. 2 volumes. James Ballantyne, Kelso, 456 + 488 pp.
- Silvatico, M. 1480. Liber pandectarum medicinae. H. Liechtenstein, Vicenza. 322 leaves.
- Skeat, W.W. 1912. "Snakestones" and stone Thunderbolts as subjects for systematic investigation. Folk-lore 23: 45-80.
- Spekke, A. 1976. The Ancient Amber Routes and the Geographical Discovery of the Eastern Baltic. Ares, Chicago, xiii + 120 pp.
- Spence, L. 1920. Encyclopaedia of Occultism and Parapsychology . Volume 1. A-L. 556 pp. [Kessinger reprint, 2003]
- Stelluti, F. 1637. Trattato del Legno Fossile Minerale nuovamente scoperto nel quale brevemente si accenna la varia & mutabil natura di ditto Legino rappresentatovi con alcune figure, che mostrano il luogo dove nace, la diversità dell'onde, che in esso si vedono, e le sue cosi varie e meravigliose forme. Vitale Mascardi, Roma.
- Sweet, J.M. 1935. Sir Hans Sloane: Life and mineral collection. Part III: Mineral Pharmaceutical Collection. Natural History Magazine 5: 145-164.
- Sylvatico, M. 1541. Pandectae medicinae. Opus pandectarum medicinae clarissimi uiri Matthaei Silvatici, tam aromatariis, quam medicis omnibus necessarium, nuperrime castigatius redditum, et non inuenustis characteribus in gratiam studiosorum excusum, ac plurimis celeberrimorum autorum, in primisque Simonis Genuensis, adnotationibus decenter illustratum, necrion uarijs capitibus simplicium medicinarum, quae in perquam multis codicibus non comperiuntur, adauctum: cum Tractatu quoque declarante quantum ex solutiuis laboriosis ingrediatur pro singular drachmapilularum & electuarorum solutiorum. Lyons, T. Paganus for J. Giuncta. (Lugduni: Iacobum Giunctam), 172 leaves.
- Tahil, P. 1989. De Virtutibus Lapidum: The Virtues of Stones Attributed to Damigeron. Ars Obscura, Seattle, vii + 75 pp.

- C. J. Duffin
 - Tait, H. (ed.) 1986. Seven Thousand Years of Jewellery. British Museum, London, 255 pp.
 - Thackray, J. 1994. Mineral and Fossil Collections, 123-135 in Macgregor, A. (ed.), Sir Hans Sloane. Collector, Scientist, Antiquary. British Museum Press, London, 308 pp.
 - Thenius, E. & Vávra, N. 1996. Fossilien im Volksglauben und im Alltag. Kramer, Frankfurt am Main, 179 pp.
 - Thèves, G. 2000. Tiere als Heilmittel, früher und heute. Archives de l'Institut Grand-Ducal de Luxembourg, Section des Sciences naturelles, physiques et mathématiques, NS 43:141-159.
 - Thomson, C.J.S. 1932. A Mediaeval Poison Cup made from Terra Sigillata of Malta. British Medical Journal, January 9th 1932: 73-74.
 - Thuy, B. 2003. Les Echinides du Bajocien Moyen de Rumelange. In: Guérin-Franiatte, S., éd.
 – Paléontologie au Luxembourg. Ferrantia. Travaux scientifiques du Musée national d'histoire naturelle, Luxembourg 36: 79-123.
 - Thuy, B., Faber, A., Weis, R., Conti, M.A., Monari, S. & Vantentini, M. 2005: Eléments nouveaux de faunes d'invertébrés dans l'Hettangien de la Lorraine belge et luxembourgeoise, à travers les collections du Muséum de Luxembourg. In Hanzo, M. (coord): Coll. L'Hettangien à Hettange, de la science au patrimoine, Hettange, 1-3 avril 2005. Nancy, Univ. Henri Poincaré, 43-46.
 - Topsell, E. 1658. The History of Four-footed Beasts and Serpents: Describing at Large Their True and lively Figure, their several Names, Conditions, Kinds, Virtues (both Natural and Medicinal) Countries of their Breed, their Love and Hatred to Mankind, and the wonderful work of God in their Creation, preservation and Destruction, Interwoven with curious variety of Historical Narrations out of Scriptures, Faiths, Philosophers, Physicians and Poets: Illustrated with divers Hieroglyphicks and Emblems &tc. both pleasant and profitable for students in all Faculties and Professions. Collected out of the writings of Conradus Gesner and other authors by Edward Topsell. Whereunto is now Added The Theater of Insects; or, Lesser living Creatures: As Bees, Flies, Caterpillars, Spiders, Worms &c. A most Elaborate Work: By T. Muffet, Dr. of Physick. The Whole Revised,

Corrected, and Inlarged with the Addition of Two useful Physical Tables, by J.R. M.D. E. Cotes, London, 1-818 + 6 (index); 819-1130 + 6 (index)..

- Valentini, M.B. 1704. Museum Museorum, oder Natur und Mineralien Kammer, auch ostindische Sndschriebern und Raporten. Johann David Zunners Sel. Erben, und Johann Adam Jungen, Frankfurt am Main.
- Valentini, M.B. 1714.- Museum Museorum, oder vollständige Schau-Bühne aller Materialien und Specereyen, nebst deren natürlichen Beschreibung... Aus andern Material-Kunstund Naturalien-Kammern, Oost- und West-Indischen Reiss-Beschreibungen. 3 volumes in two. Heirs of Johann David Zunner and Johann Adam Jungen, Frankfurt. [2nd edition of Valentini 1704].
- Valentini, M.B. 1716. Historium Simplicum Reformata, sub Musei Museorum titulo antehac in Vernacula edita, jam autem in gratiam Exterorum, sub directione, emendatione & locupletatione autoris a D. Joh. Conrado Beckero, Medico Alsfeldense, Latio restituta. 664 pp + index.
- Vukanovic, T.P. 1981. Obscene Objects in Balkan Religion and Magic. Folklore 92 (1): 43-53.
- Waegemen 1987. Amulet and Alphabet. Magical amulets in the first Book of Cyranides. J.C. Gieben, Amsterdam, 231 pp.
- Wagner, A. 1863. Monographie der fossilien Fische aus den lithographischen Schiefern Bayerns. Zweite Abtheilung. Abhandlungen der Mathematisch-Physikalischen Classe der Königlich Bayerischen Akademie der Wissenschaften 9: 613-748.
- Waite, A.E. 1909. The Hidden Church of the Holy Graal. Its Legends and Symbolism Considered in their Affinity with Certain Mysteries of Initiation and other Traces of a Secret Tradition in Christian Times. London, Rebman Limited. 713 pp.
- Walton, S.A. 2001. Theophrastus on Lygurium: Mediaeval and early Modern Lore from the Classical Lapidary Tradition. Annals of Science 58: 357-379.
- Warth, M. 1974. Über Mineralien und Fossilien der Stuttgarter Kunstkammer. Bemerkenswertes aus

Inventarien des 17. und 18. Jahrhunderts. Stuttgarter Beiträge zur Naturkunde, Serie B 8: 1-71.

- Watson, W. 1760. Some Observations Relating to the Lyncurium of the Ancients. Philosophical Transactions of the Royal Society of London 51: 394-398.
- Wecker, J. 1660. Eighteen Books of the Secrets of Art and Nature, being The Summe and Substance of Naturall Philosophy, Methodically Digested. First designed by John Wecker Dr in Physick, and now much Augmented and Inlarged by Dr R. Read. [Translated by William Rowland] ; a like work never before in the English tongue. Simon Miller, London, 346 pp.
- Weitschat, W. & Wichard, W. 1998. Atlas of Plants and Animals in Baltic Amber. Dr. Friedrich Pfeil, München, 256 pp.
- Weitzel, K. 1930. Drei Riesenfische aus den Solnhofener Schiefern von Langenaltheim. Abhandlungen der Senckenbergischen Naturforschenden Gesellschaft 42 (2): 85-113.
- White, T.H. 1956. The Book of Beasts being a translation from a latin Bestiary of the twelfth century. Jonathan Cape, London, 296 pp.
- Wirtzung, C. 1617. The General Practise of Physicke. Conteyning all inward and outward parts of the body, with all the accidents and infirmities that are incident unto them, even from the crowne of the head to the sole of the foote. Also by what meanes (with the help of God) they may be remedied: very meete and profitable, not only for all Physitions, Chirurgians, Apothecaries, and Midwives, but for all other estates whatsoever; the like whereof as yet in English hath not been published. Translated by Iacob Mosan. Thomas Adams, London, 790 pp.

- Wolveridge, James 1671. Speculum matrices: or, The expert midwives handmaid catechistically composed by James Wolveridge. London: Printed by E. Okes, to be sold by Rowland Reynolds, London, 166 pp.
- Woodward, J. 1728. Fossils of all kinds, digested into a method, suitable to their mutual relation and affinity; with the names by which they were known to the antients... as also several papers tending to the further advancement of the knowledge of minerals... By John Woodward. W. Innys, London, 131 pp.
- Worm, O. 1655. Museum Wormianum seu Historia rerum rariorum Tam Naturalium, quam Artificialium, tam Domesticarum, quam Exoticarum, quae Hafniae Danorum in aedibus Authoris servantur. Elzevir, Elzevir, 389 pp.
- Wright, J. 1933. John Hill, Herbalist Extraordinary, 1716-1775. The Herb Society of America, Boston, 16 pp.
- Wright, T. 1855. On fossil echinoderms from the island of Malta; with notes on the stratigraphical distribution of the fossil organisms in the Maltese beds. Annals and Magazine of Natural History 15: 1-62.
- Wykoff, D. 1967. Albertus Magnus Book of Minerals. Clarendon Press, Oxford, xlii + 309 pp.
- Zammit-Maempel, G. 1989. The Folklore of Maltese Fossils. Papers in Mediteranean Social Studies, Issue number 1: 1-29.
- Zammit-Maempel, G. 1990. Rock from St Paul's Grotto (Malta) in Medicine and Folklore.pp. 169-216, in Azzopardi, J. (ed.), St. Paul's Grotto, Church and Museum at Rabat, Malta. Progress Press, Malta.

9. APPENDIX 1: Medicinal recipes using amber given by Oswald Croll (1670)

- 1. In the Pest, one drop morning and evening chased about the Nostrills prevents venomous infection. It is sometimes given from (backwards capitol E) Ej to Eij in Water of Carduus-bened.
- 2. It is exceeding profitable to such as are in danger to be afflicted with dangerous diseases of the Head, as the Apoplexy, Paralysis and Epilepsy. For if one or two drops of this Oyle be taken upon an empty Stomach in appropriate Waters, viz. of Betony, Tilia, Lavendar, Black Cherries &c there will be no fear of being invaded by those diseases. A like efficacious are Tablets of Rotula's made of Sugar, and mixt with some drops of this Oyle. And for any one that is already infested with the Apoplexy, Epilepsy or Paralysy, there is not a more excellent Remdy, than some drops of distilled Oyle of white Amber, infused in Epileptick Spirit and exhibited. It is also profitable to anoint the Neck and Nostrils with the said Oyle, and certainly the disease will be expell'd thereby, and the diseased speedily recover sence and motion; in like manner a perfume of the same white Amber, sprinkled upon burning coals, and conveighed to the Nostrils of the Epileptick in the time of the fit, very much abates it.
- 3. The Nerves, Veins, or Nervous parts, infested with the Cramp, or such like Contractures, may be profitably anointed with this Oyle. It is thus used, mix a little of it with Unguents, with which anoint the infected parts, by which the Nerves are wont to be restored.
- 4. One or two drops, mingled with Water of wild Alexander, and inwardly taken expels the Stone, and other superfluities of the urinal passages.
- 5. If Efs. Or Ej. be infused with Water of Mugwort, Vervain or Malmsey-Wine, and be drunk by a Woman in labour, it accelerates the Birth.
- 6. It is profitable in cold defluxions of the Head, for by the continued use of this they they are consumed, and the Brain comforted.
- If the Nostrils, and pit of the Breast or Heart, be anointed with some drops of this Oyle, in Women which have suffocation, precipitation,

and strangulation of the Wombe, it abates the motion of the Matrix. Of like efficacy are Rotula's of Oyle of Amber made with Sugar, if one or two of them be taken.

- 8. It also helps in swounings, Languishing and Palpitation of the Heart.
- 9. It comforts not only the Faculty of the Vital Virtue of the heart, but also of the Sanimal virtue of the Brain, and natural vigor of the Liver; and therefore in concoction and digestion it is of admirable use.
- 10.In fevers, three drops in Water of Carduusbened, being taken before the fit, and the sick laid to sweat in bed, expels the Fever.
- 11.In retention of the Urine,three or four drops taken in Water of Strawberries or Wine, wonderfully provokes urine.
- 12. In drying up the Catarrh it is helpful.
- 13. Dolours of the Teeth, occasioned by defluxions, it cures, if mixed with Plantaijn-water, and the mouth gargled therewith.
- 14. In the Jaundies, it is given with Water of Endive, Bindeweed, Succory, Selandine.
- 15. In the Cholick, Ej or zfs given in Beer.
- 16.In suffocation of the Matrix, seven or eight drops in Water of Peneroyal.
- 17.In accelerating the Birth and after burthern, 7 or 8 drops in water of Savine, or Mugwort.
- 18. In retention of the Menses, 7 or 8 drops in Water of Melissa.
- 19. In Contractures, some Contractures of Hands and Feet have been resored by anointing with this Oyle of Amber.
- 20.In vomiting Blood, 3 drops in Water of Coltsfoot, Tormentil, Sloes.
- 21. In Vertigo and Scotoma it cures.
- 22.Stupefaction of the Brain, it miraculously removes.
- 23.It comforts the Sight, with Water of Fennel.
- 24.In Prickings of the sides it is efficaciously adhibited.

INSTRUCTIONS TO AUTHORS

Please check our internet site http://www.mnhn.lu for the latest version of these instructions!

Scope

FERRANTIA is a series of monographic works (20-250 pages in final layout) dealing with life and earth sciences, preferably related in some way or other to the Grand-Duchy of Luxembourg.

It publishes original results of botanical, zoological, ecological, geological, mineralogical, paleontological, geophysical and astrophysical research and related fields.

A complete issue of FERRANTIA may be devoted to several papers on a single topic as the responsibility of an invited editor.

Copyright

The submission of a manuscript to FERRANTIA implies that the paper must not have been accepted for publication or be under consideration elsewhere.

Copyright of a published paper, including illustrations, becomes the property of the publisher. Requests to reproduce material from FERRANTIA should be addressed to the editor.

Reviewing

Articles submitted for publication are reviewed by the editorial board and by one or two referees. The final decision on acceptance or rejection of the manuscript is taken by the editorial board. Manuscripts not prepared according to the following instructions to authors will be returned for correction prior to review.

Nomenclature

Papers with a systematic content should strictly follow the International Codes of Nomenclature.

Specimens

We recommend that the authors should deposit at least a part of the type material in the MNHN collections.

Publication dates

FERRANTIA pays special attention to publication dates, which are always specified to the day of publication.

Manuscripts

Manuscripts, without limitation of the number of pages, must conform strictly to the instructions to authors, and should be sent to the Editor:

FERRANTIA

Travaux scientifiques du Musée national d'histoire naturelle de Luxembourg 25, rue Munster L-2160 Luxembourg

Format

Manuscripts must be submitted as paper copy in triplicate in A4 format, preferably double-spaced, with margins of at least 3 cm and all pages numbered.

If possible, an electronic version of the text may also be sent as unformatted Word document (PC or MAC) (font Times New Roman, 10 pt). Tables (Word, Excel) and figures (300 dpi in the page size of the journal) may also be sent electronically.

Structure

Papers are to be written in simple, correct and concise French, German or English. They should be organized as follows:

- a brief title (should not include the name of new taxa);
- a suggested running head (no more than 50 characters);
- name(s) and first name(s) of author(s), followed by their full address(es) and, if possible, e-mail or fax number;
- abstracts in English, French and German, each 200-800 words long; new taxa names should be included in the abstract; the abstract should be precise and descriptive, in order to be reproduced as such in data bases; avoid vague sentences such as "three new species are described" or "species are compared to species already known"; include precise differential characters;
- text of the article, in the following order: Introduction, Abbreviations used, Material and methods, Results and/or Observations, Discussion, Acknowledgements, References. The arrangement of the parts "Results/ Observations" and "Discussion" may be modulated according to the length and subject of the article; very long papers may include a table of contents;
- for systematic descriptions, each description should follow the order: name of taxon with author and date, synonymy, type material, etymology, material examined, distribution, diagnosis and/or description, remarks.
- description of geological features should include type level, type horizon, type locality. This order may be

adapted according to the concerned groups: consult a recent issue of FERRANTIA;

- taxon names must be stated with author (and publication date, separated by a comma, where appropriate) at least once at the first mention. At subsequent mentions of the same taxon, or other taxa of the same genus, the genus name may be abbreviated (Rosa canina L. to R. canina).
- use n. sp., n. gen., n. fam., etc. for new taxa;
- use italicized words only for taxa of generic and subgeneric ranks;
- use lowercase characters for authority names
- references to illustrations and tables should be indicated as follows: (Fig. 1), (Fig. a, d), (Fig. 2a-d), (Figs 3; 6), (Figs 3-5; Tab. 2); (Tab. 1); for German texts use Abb. instead of Fig.
- footnotes should not be used.

Tables and figures

Copies of all figures and tables should be included with the manuscript. They can be either included in the text at the correct locations with their legends or referenced in the text and included as annexes.

The editorial board will pay special attention to the quality and relevance of illustrations. Colored illustrations are accepted where appropriate and necessary.

Line drawings must be in Indian ink or high quality laser printouts; high contrast Fotographs are required,

Illustrations can be grouped into composite plates the elements of which are identified by letters (a, b, c...). Plates are not placed at the end of the article: they will be considered as figures and numbered as such. Arrange figures to fit in one (70 x 200 mm) or two columns (144 x 200 mm) or one half page (144 x 100 mm). Letters, numbers, etc., for each figure, are to be indicated on an accompanying overlay, not on the original figure. They will be inserted by the printer. A scale bar is required for each figure, when appropriate. No diagram or table is to exceed one page; longer tables should be divided.

References

In main text, references to authors, in lower case, should be presented without comma before year, as follows: Smith (2001), Smith (2001, 2002), (Smith 2001), (Smith 2001; Jones 2002), (Smith & Jones 2003, 2005), (Smith, Jones & Johnson 2003), Smith (2001: 1; 2003: 5), Smith (2001: fig. 2).

References should be presented as follows, in alphabetical order. Do not abbreviate journal names:

Høeg J. T. & Lützen J. 1985. - Comparative morphology and phylogeny of the family Thompsoniidae (Cirripedia: Rhizocephala: Akentrogonida) with description of three new genera and seven new species. Zoologica Scripta 22: 363-386. Marshall C. R. 1987. - Lungfish: phylogeny and parsimony, in Bernis W. E., Burggren W. W. & Kemp N. E. (eds), The Biology and Evolution of Lungfishes, Journal of Morphology 1: 151-152.

Röckel D., Korn W. & Kohn A. J. 1995. - Manual of the Living Conidae. Volume 1: Indo-Pacific Region. Christa Hemmen, Wiesbaden, 517 p.

Schwaner T. D. 1985. - Population structure of black tiger snakes, Notechis ater niger, on off-shore islands of South Australia: 35-46, in Grigg G., Shine R. & Ehmann H. (eds), Biology of Australasian Frogs and Reptiles. Surrey Beatty and Sons, Sydney.

Gerecke R. et al. 2005. - Die Fauna der Quellen und des hyporheischen Interstitials in Luxemburg unter besonderer Berücksichtigung der Milben (Acari), Muschelkrebse (Ostracoda) und Ruderfusskrebse (Copepoda). Ferrantia 41, Musée national d'histoire naturelle, Luxembourg, 140 p.

Proofs and reprints

Proofs will be sent to the author (or the first author) for correction and must be returned within two weeks by priority air mail. Authors will receive twenty-five reprints free of charge; further reprints can be ordered at a charge indicated on a form supplied with the proofs.

Page layout of final publication

paper size	170 x 240 mm
page size	144 x 200 mm
nomber of columns	2
column width	70 mm
space between columns	4 mm
top margin	22 mm
bottom margin	18 mm
inside margin	15 mm
outside margin	11 mm

Fonts

Body text: Palatino linotype (serif), 9pt

Titles, legends, headers, footers: Trebuchet (sans-serif)

LISTE DES NUMÉROS PARUS À CETTE DATE

Travaux scientifiques du Musée national d'histoire naturelle (1981-1999)

- I Atlas provisoire des Insectes du Grand-Duché de Luxembourg. Lepidoptera. 1^{ère} partie (Rhopalocera, Hesperiidae). Marc Meyer et Alphonse Pelles, 1981.
- II Nouvelles études paléontologiques et biostratigraphiques sur les Ammonites du Grand-Duché de Luxembourg, de la Province du Luxembourg et de la région Lorraine attenante. Pierre L. Maubeuge, 1984.
- III Revision of the recent Western Europe species of genus *Potamocypris* (Crustacea, Ostracoda). Part 1: Species with short swimming setae on the second antennae. Claude Meisch, 1984.
- IV Hétéroptères du Grand-Duché de Luxembourg
 1. Psallus (Hylopsallus) pseudoplatani n. sp. (Miridae, Phylinae) et espèces apparentées. Léopold Reichling, 1984.

2. Quelques espèces peu connues, rares ou inattendues. Léopold Reichling, 1985.

- V La bryoflore du Grand-Duché de Luxembourg: taxons nouveaux, rares ou méconnus. Ph. De Zuttere, J. Werner et R. Schumacker, 1985.
- VI Revision of the recent Western Europe species of genus *Potamocypris* (Crustacea, Ostracoda). Part 2: Species with long swimming setae on the second antennae. Claude Meisch, 1985.
- VII Les Bryozoaires du Grand-Duché de Luxembourg et des régions limitrophes. Gaby Geimer et Jos. Massard, 1986.
- VIII Répartition et écologie des macrolichens épiphytiques dans le Grand-Duché de Luxembourg. Elisabeth Wagner-Schaber, 1987.
- IX La limite nord-orientale de l'aire de *Conopodium majus* (Gouan) Loret en Europe occidentale. Régine Fabri, 1987.
- X Epifaune et endofaune de *Liogryphaea arcuata* (Lamarck). Contribution à l'écologie des populations de *Liogryphaea arcuata* (Lamarck) dans le Sinémurien au NE du Bassin de Paris. Armand Hary, 1987.
- XI Liste rouge des Bryophytes du Grand-Duché de Luxembourg. Jean Werner, 1987.
- XII Relic stratified scress occurences in the Oesling (Grand-Duchy of Luxembourg), approximate age and some fabric properties. Peter A. Riezebos, 1987.

- XIII Die Gastropodenfauna der «angulata-Zone» des Steinbruchs «Reckingerwald» bei Brouch. Hellmut Meier et Kurt Meiers, 1988.
- XIV Les lichens épiphytiques et leurs champignons lichénicoles (macrolichens exceptés) du Luxembourg. Paul Diederich, 1989.
- XV Liste annotée des Ostracodes actuels nonmarins trouvés en France (Crustacea, Ostracoda). Claude Meisch, Karel Wouters et Koen Martens, 1989.
- XVI Atlas des lichens épiphytiques et de leurs champignons lichénicoles (macrolichens exceptés) du Luxembourg. Paul Diederich, 1990.
- XVII Beitrag zur Faunistik und Ökologie der Schmetterlinge im ehemaligen Erzabbaugebiet "Haardt" bei Düdelingen. Jos. Cungs, 1991.
- XVIIIMoosflora und -Vegetation der Mesobrometen über Steinmergelkeuper im Luxemburger und im Bitburger Gutland. Jean Werner, 1992
- 19 Ostracoda. Nico W. Broodbakker, Koen Martens, Claude Meisch, Trajan K. Petkovski and Karel Wouters, 1993.
- 20 Les haies au Grand-Duché de Luxembourg. Konjev Desender, Didier Drugmand, Marc Moes, Claudio Walzberg, 1993.
- 21 Ecology and Vegetation of Mt Trikora, New Guinea (Irian Jaya / Indonesia). Jean-Marie Mangen, 1993.
- 22 A checklist of the recent non-marine ostracods (Crustacea, Ostracoda) from the inland waters of South America and adjacent islands. Koen Martens & Francis Behen, 1993.
- 23 Ostracoda. Claude Meisch, Roland Fuhrmann, Karel Wouters, Gabriele Beyer and Trajan Petrovski, 1996.
- 24 Die Moosflora des Luxemburger Oeslings. Jean Werner, 1996.
- 25 Atlas des ptéridophytes des régions lorraines et vosgiennes, avec les territoires adjacents, Georges Henri Parent, 1997.
- 26 Evaluation de la qualité des cours d'eau au Luxembourg en tant qu'habitat pour la loutre. Groupe Loutre Luxembourg, 1997.
- 27 Notes Paléontologiques et Biostratigraphiques sur le Grand Duché de Luxembourg et les régions voisines. Pierre Louis Maubeuge & Dominique Delsate, 1997.
- 28 Die Moosflora der Kleinen Luxemburger Schweiz (Müllertal). Florian Hans, 1998.

- 29 Etude sur les genres *Globorilusopsis* Maubeuge, 1994 et *Simoniceras* n. gen. du Lias Supérieur du Grand-Duché de Luxembourg (Calyptoptomatida). Pierre Louis Maubeuge, 1998.
- 30 L'Ichthyofaune du Toarcien luxembourgeois. Cadre général et catalogue statistique. Dominique Delsate, 1999.
- 31 Proceedings of the 3rd European Batdetector Workshop. 16-20 August 1996 Larochette (Lux.). Christine Harbusch & Jacques Pir (eds.), 1999.
- 32 Les collections paléontologiques du Musée national d'histoire naturelle de Luxembourg. Fossiles du Trias et du Jurassique. Dominique Delsate, Chris Duffin & Robi Weis, 1999.

FERRANTIA (2002-)

- 33 Die Fledermäuse Luxemburgs (Mammalia : Chiroptera). Christine Harbusch, Edmée Engel, Jacques Pir, 2002.
- 34 The Protura of Luxembourg. Andrzej Szeptycki, Norbert Stomp, Wanda M. Weiner, 2003.
- 35 Liste rouge des bryophytes du Luxembourg. Jean Werner, 2003.
- 36 Paléontologie au Luxembourg. Simone Guérin-Franiatte (éd.), 2003.
- 37 Verbreitungsatlas der Amphibien des Großherzogtums Luxemburg. Roland Proess (éd.), 2003.
- 38 Trois études sur la Zone Rouge de Verdun. I. Herpétofaune. II. La diversité floristique. III. Les sites d'intérêt botanique et zoologique. Georges H. Parent, 2004.
- 39 Verbreitungsatlas der Heuschrecken des Groß-herzogtums Luxemburg. Roland Proess, 2004.
- 40 Les macrolichens de Belgique, du Luxembourg et du nord de la France - Clés de détermination. E. Sérusiaux, P. Diederich & J. Lambinon, 2004.
- 41 Die Fauna der Quellen und des hyporheischen Interstitials in Luxemburg unter besonderer Berücksichtigung der Milben (Acari), Muschelkrebse (Ostracoda) und Ruderfusskrebse (Copepoda). Reinhard Gerecke, Fabio Stoch, Claude Meisch, Isabel Schrankel, 2005.
- 42 Red List of the Vascular Plants of Luxembourg. Guy Colling, 2005.
- 43 Contribution à la climatologie du Luxembourg. Analyses historiques, scénarios futurs. Christian Ries (éd.), 2005.

- 44 Sandstone Landscapes in Europe Past, Present and Future. Proceedings of the 2nd International Conference on Sandstone Landscapes. Vianden (Luxembourg) 25-28.05.2005. Christian Ries & Yves Krippel (Editors), 2005.
- 45 Additions et corrections au catalogue des plantes vasculaires de l'arrondissement de Montmédy. Etude sur l'évolution séculaire de la flore. Georges H. Parent, 2006.
- 46 Beiträge zur Paläontologie de Unterdevons Luxemburgs (1). Christian Franke (Hrsg.), 2006.
- 47 Verbreitungsatlas der Libellen des Großherzogtums Luxemburg. Roland Proess, 2006.
- 48 Les Hêtres tortillards, Fagus sylvatica L. var. tortuosa Pépin, de Lorraine, dans leur contexte européen. Georges H. Parent, 2006.
- 49 Inventaire minéralogique du Luxembourg -Stolzembourg, Schimpach, Goesdorf. Simon Philippo (éd.), 2007.
- 50 Inventaire de la biodiversité dans la forêt "Schnellert" (Commune de Berdorf) -Erfassung der Biodiversität im Waldgebiet "Schnellert" (Gemeinde Berdorf). Marc Meyer & Evelyne Carrières (éds.), 2007.
- 51 Proceedings of the first international Recorder conference. Luxembourg 2-3 December 2005. Tania Walisch (Editor), 2007.
- 52 Verbreitungsatlas der Reptilien des Großherzogtums Luxemburg. Roland Proess (éd.), 2007.
- 53 Les arbres introduits au Luxembourg. Inventaire des essences arborescentes non indigènes de pleineterre présentes sur le territoire du Grand-Duché de Luxembourg. A. Welter, J. Turk, J. Trossen, 2008.
- 54 Fossils as Drugs: pharmaceutical palaeontology. Christopher J. Duffin, 2008.

Les volumes de la serie»FERRANTIA» paraissent à intervalles non réguliers.

Envoyez votre commande aux adresses indiquées à la page 2 de la couverture.